



TABLE OF CONTENTS

TITLE	PAGE
Independent Auditor's Report	1
Prepared by Management:	
Management's Discussion and Analysis	5
Basic Financial Statements:	
Government-Wide Financial Statements: Statement of Net Position	19
Statement of Activities	20
Fund Financial Statements: Balance Sheet – Governmental Funds	21
Reconciliation of Total Governmental Fund Balances to Net Position of Governmental Activities	22
Statement of Revenues, Expenditures and Changes in Fund Balances – Governmental Funds	23
Reconciliation of the Statement of Revenues, Expenditures and Changes in Fund Balances of Governmental Funds to the Statement of Activities	24
Statement of Revenues, Expenditures, and Changes in Fund Balance – Budget and Actual (Non-GAAP Budgetary Basis) – General Fund	25
Statement of Fiduciary Net Position – Fiduciary Funds	26
Statement of Change in Fiduciary Net Position – Fiduciary Fund	27
Notes to the Basic Financial Statements	29
Schedules of Required Supplementary Information	66
Notes to the Schedules of Required Supplementary Information	72
Schedule of Expenditures of Federal Awards	73
Notes to the Schedule of Expenditures of Federal Awards	74
Independent Auditor's Report on Internal Control Over Financial Reporting and on Compliance and Other Matters Required by <i>Government Auditing Standards</i>	75
Independent Auditor's Report on Compliance with Requirements Applicable to Each Major Federal Program and on Internal Control Over Compliance Required by the Uniform Guidance.	77
Schedule of Findings	79
Prepared by Management:	
Summary Schedule of Prior Audit Findings	80



INDEPENDENT AUDITOR'S REPORT

Cardington-Lincoln Local School District Morrow County 121 Nichols Street Cardington, Ohio 43315

To the Board of Education:

Report on the Financial Statements

We have audited the accompanying financial statements of the governmental activities, each major fund, and the aggregate remaining fund information of the Cardington-Lincoln Local School District, Morrow County, Ohio, (the District) as of and for the year ended June 30, 2017, and the related notes to the financial statements, which collectively comprise the District's basic financial statements as listed in the table of contents.

Management's Responsibility for the Financial Statements

Management is responsible for preparing and fairly presenting these financial statements in accordance with accounting principles generally accepted in the United States of America; this includes designing, implementing, and maintaining internal control relevant to preparing and fairly presenting financial statements that are free from material misstatement, whether due to fraud or error.

Auditor's Responsibility

Our responsibility is to opine on these financial statements based on our audit. We audited in accordance with auditing standards generally accepted in the United States of America and the financial audit standards in the Comptroller General of the United States' *Government Auditing Standards*. Those standards require us to plan and perform the audit to reasonably assure the financial statements are free from material misstatement.

An audit requires obtaining evidence about financial statement amounts and disclosures. The procedures selected depend on our judgment, including assessing the risks of material financial statement misstatement, whether due to fraud or error. In assessing those risks, we consider internal control relevant to the District's preparation and fair presentation of the financial statements in order to design audit procedures that are appropriate in the circumstances, but not to the extent needed to opine on the effectiveness of the District's internal control. Accordingly, we express no opinion. An audit also includes evaluating the appropriateness of management's accounting policies and the reasonableness of their significant accounting estimates, as well as our evaluation of the overall financial statement presentation.

We believe the audit evidence we obtained is sufficient and appropriate to support our audit opinions.

Cardington-Lincoln Local School District Morrow County Independent Auditor's Report Page 2

Opinion

In our opinion, the financial statements referred to above present fairly, in all material respects, the respective financial position of the governmental activities, each major fund, and the aggregate remaining fund information of the Cardington-Lincoln Local School District, Morrow County, Ohio, as of June 30, 2017, and the respective changes in financial position thereof and the budgetary comparison for the General fund thereof for the year then ended in accordance with the accounting principles generally accepted in the United States of America.

Other Matters

Required Supplementary Information

Accounting principles generally accepted in the United States of America require this presentation to include *Management's discussion and analysis* and schedules of net pension liabilities and pension contributions listed in the table of contents, to supplement the basic financial statements. Although this information is not part of the basic financial statements, the Governmental Accounting Standards Board considers it essential for placing the basic financial statements in an appropriate operational, economic, or historical context. We applied certain limited procedures to the required supplementary information in accordance with auditing standards generally accepted in the United States of America, consisting of inquiries of management about the methods of preparing the information and comparing the information for consistency with management's responses to our inquiries, to the basic financial statements, and other knowledge we obtained during our audit of the basic financial statements. We do not opine or provide any assurance on the information because the limited procedures do not provide us with sufficient evidence to opine or provide any other assurance.

Supplementary and Other Information

Our audit was conducted to opine on the District's basic financial statements taken as a whole.

The Schedule of Expenditures of Federal Awards presents additional analysis as required by Title 2 U.S. Code of Federal Regulations (CFR) Part 200, Uniform Administrative Requirements, Cost Principles, and Audit Requirements for Federal Awards and is not a required part of the financial statements.

The schedule is management's responsibility, and derives from and relates directly to the underlying accounting and other records used to prepare the basic financial statements. We subjected this schedule to the auditing procedures we applied to the basic financial statements. We also applied certain additional procedures, including comparing and reconciling the schedule directly to the underlying accounting and other records used to prepare the basic financial statements or to the basic financial statements themselves in accordance with auditing standards generally accepted in the United States of America. In our opinion, this schedule is fairly stated in all material respects in relation to the basic financial statements taken as a whole.

Cardington-Lincoln Local School District Morrow County Independent Auditor's Report Page 2

Other Reporting Required by Government Auditing Standards

In accordance with *Government Auditing Standards*, we have also issued our report dated March 22, 2018, on our consideration of the District's internal control over financial reporting and our tests of its compliance with certain provisions of laws, regulations, contracts and grant agreements and other matters. That report describes the scope of our internal control testing over financial reporting and compliance, and the results of that testing, and does not opine on internal control over financial reporting or on compliance. That report is an integral part of an audit performed in accordance with *Government Auditing Standards* in considering the District's internal control over financial reporting and compliance.

Dave Yost Auditor of State Columbus, Ohio

March 22, 2018

THIS PAGE INTENTIONALLY LEFT BLANK

MANAGEMENT'S DISCUSSION AND ANALYSIS FOR THE FISCAL YEAR ENDED JUNE 30, 2017

The management's discussion and analysis of the Cardington-Lincoln Local School District's (the "District") financial performance provides an overall review of the District's financial activities for the fiscal year ended June 30, 2017. The intent of this discussion and analysis is to look at the District's financial performance as a whole; readers should also review the basic financial statements and the notes to the basic financial statements to enhance their understanding of the District's financial performance.

Financial Highlights

Key financial highlights for fiscal year 2017 are as follows:

- In total, net position of governmental activities decreased \$1,024,959 which represents a 29.51% decrease from fiscal year 2016.
- General revenues accounted for \$10,713,391 in revenue or 74.97% of all revenues. Program specific revenues in the form of charges for services and sales, grants and contributions accounted for \$3,577,181 or 25.03% of total revenues of \$14,290,572.
- The District had \$15,315,531 in expenses related to governmental activities; \$3,577,181 of these expenses was offset by program specific charges for services, grants or contributions. General revenues supporting governmental activities (primarily taxes and unrestricted grants and entitlements) of \$10,713,391 were not adequate to provide for these programs.
- The District has two major governmental funds, the general fund and the bond retirement fund. The general fund had \$12,517,673 in revenues and \$11,777,676 in expenditures. During fiscal year 2017, the general fund's fund balance increased \$739,997 from a balance of \$138,389 to \$878,386.
- The bond retirement fund had \$257,987 in revenues and \$401,789 in expenditures. During fiscal year 2017, the bond retirement fund's fund balance decreased \$143,802 from \$702,321 to \$558,519.

Using the Basic Financial Statements

This annual report consists of a series of financial statements and notes to those statements. These statements are organized so the reader can understand the District as a financial whole, an entire operating entity. The statements then proceed to provide an increasingly detailed look at specific financial activities.

The *statement of net position* and *statement of activities* provide information about the activities of the whole District, presenting both an aggregate view of the District's finances and a longer-term view of those finances. Fund financial statements provide the next level of detail. For governmental funds, these statements tell how services were financed in the short-term as well as what remains for future spending. The fund financial statements also look at the District's most significant funds with all other nonmajor funds presented in total in one column.

MANAGEMENT'S DISCUSSION AND ANALYSIS FOR THE FISCAL YEAR ENDED JUNE 30, 2017 (Continued)

Reporting the District as a Whole

Statement of Net Position and the Statement of Activities

While this document contains the large number of funds used by the District to provide programs and activities, the view of the District as a whole looks at all financial transactions and asks the question, "How did we do financially during 2017?" The statement of net position and the statement of activities answer this question. These statements include all assets, deferred outflows of resources, liabilities, deferred inflows of resources, revenues and expenses using the accrual basis of accounting similar to the accounting used by most private-sector companies. This basis of accounting takes into accounts all of the current year's revenues and expenses regardless of when cash is received or paid.

These two statements report the District's *net position* and changes in net position. This change in net position is important because it tells the reader that, for the District as a whole, the *financial position* of the District has improved or diminished. The causes of this change may be the result of many factors, some financial, some not. Non-financial factors include the District's property tax base, current property tax laws in Ohio restricting revenue growth, facility conditions, required educational programs and other factors.

In the statement of net position and the statement of activities, the governmental activities include the District's programs and services, including instruction, administration, operation and maintenance of plant, pupil transportation, extracurricular activities, and food service operations. The statement of net position and statement of activities can be found on pages 19 and 20 of this report.

Reporting the District's Most Significant Funds

Fund Financial Statements

The analysis of the District's major governmental funds begins on page 13. Fund financial reports provide detailed information about the District's major funds. The District uses many funds to account for a multitude of financial transactions. However, these fund financial statements focus on the District's most significant funds. The District's major governmental funds are the general fund and the bond retirement fund.

Governmental Funds

Most of the District's activities are reported in governmental funds, which focus on how money flows into and out of those funds and the balances left at year-end available for spending in future periods. These funds are reported using an accounting method called *modified accrual* accounting, which measures cash and all other *financial assets* that can readily be converted to cash. The governmental fund financial statements provide a detailed *short-term* view of the District's general government operations and the basic services it provides. Governmental fund information helps you determine whether there are more or fewer financial resources that can be spent in the near future to finance educational programs. The relationship (or differences) between governmental *activities* (reported in the statement of net position and the statement of activities) and governmental *funds* is reconciled in the basic financial statements. The basic governmental fund financial statements can be found on pages 21-25.

MANAGEMENT'S DISCUSSION AND ANALYSIS FOR THE FISCAL YEAR ENDED JUNE 30, 2017 (Continued)

Reporting the District's Fiduciary Responsibilities

The District is the trustee, or fiduciary, for its scholarship programs. This activity is presented as a private-purpose trust fund. The District also acts in a trustee capacity as an agent for individuals or other entities. These activities are reported in agency funds. All of the District's fiduciary activities are reported in separate statements of fiduciary net position and changes in fiduciary net position on pages 26 and 27. These activities are excluded from the District's other financial statements because the assets cannot be utilized by the District to finance its operations.

Notes to the Basic Financial Statements

The notes provide additional information that is essential to a full understanding of the data provided in the government-wide and fund financial statements. These notes to the basic financial statements can be found on pages 29-64 of this report.

Required Supplementary Information

In addition to the basic financial statements and accompanying notes, this report also presents certain required supplementary information concerning the District's net pension liability. The required supplementary information can be found on pages 65 through 71 of this report.

MANAGEMENT'S DISCUSSION AND ANALYSIS FOR THE FISCAL YEAR ENDED JUNE 30, 2017 (Continued)

The District as a Whole

Recall that the statement of net position provides the perspective of the District as a whole. A comparative analysis has been provided. The table below provides a summary of the District's net position at June 30, 2017 and June 30, 2016.

Net Position

	Governmental Activities 2017	Governmental Activities 2016
<u>Assets</u>		
Current and other assets	\$ 5,337,351	\$ 4,605,619
Capital assets, net	19,685,254	20,804,464
Total assets	25,022,605	25,410,083
Deferred Outflows of Resources		
Pensions	4,379,124	1,792,643
Total deferred outflows of resources	4,379,124	1,792,643
Liabilities		
Current liabilities	1,162,083	1,263,499
Long-term liabilities:		
Due within one year	457,314	443,110
Due in more than one year:		
Net pension liability	18,903,836	14,445,929
Other amounts	4,047,099	4,411,841
Total liabilities	24,570,332	20,564,379
Deferred Inflows of Resources		
Property taxes and PILOTs levied for next year	2,382,871	2,074,475
Payment in lieu of taxes levied for the next fiscal year	-	191,644
Pensions		898,743
Total deferred inflows of resources	2,382,871	3,164,862
Net Position		
Net investment in capital assets	15,899,912	16,680,134
Restricted	732,515	778,048
Unrestricted (deficit)	(14,183,901)	(13,984,697)
Total net position	\$ 2,448,526	\$ 3,473,485

The District has adopted GASB Statement 68, "Accounting and Financial Reporting for Pensions—an Amendment of GASB Statement 27," which significantly revises accounting for pension costs and liabilities. For reasons discussed below, many end users of this financial statement will gain a clearer understanding of the District's actual financial condition by adding deferred inflows related to pension and the net pension liability to the reported net position and subtracting deferred outflows related to pension.

MANAGEMENT'S DISCUSSION AND ANALYSIS FOR THE FISCAL YEAR ENDED JUNE 30, 2017 (Continued)

Governmental Accounting Standards Board standards are national and apply to all government financial reports prepared in accordance with generally accepted accounting principles. When accounting for pension costs, GASB 27 focused on a funding approach. This approach limited pension costs to contributions annually required by law, which may or may not be sufficient to fully fund each plan's *net pension liability*. GASB 68 takes an earnings approach to pension accounting; however, the nature of Ohio's statewide pension systems and state law governing those systems requires additional explanation in order to properly understand the information presented in these statements.

Under the new standards required by GASB, the net pension liability equals the District's proportionate share of each plan's collective:

- 1. Present value of estimated future pension benefits attributable to active and inactive employees' past service
- 2. Minus plan assets available to pay these benefits

GASB notes that pension obligations, whether funded or unfunded, are part of the "employment exchange" – that is, the employee is trading his or her labor in exchange for wages, benefits, and the promise of a future pension. GASB noted that the unfunded portion of this pension promise is a present obligation of the government, part of a bargained-for benefit to the employee, and should accordingly be reported by the government as a liability since they received the benefit of the exchange. However, the District is not responsible for certain key factors affecting the balance of this liability. In Ohio, the employee shares the obligation of funding pension benefits with the employer. Both employer and employee contribution rates are capped by State statute. A change in these caps requires action of both Houses of the General Assembly and approval of the Governor. Benefit provisions are also determined by State statute. The employee enters the employment exchange with the knowledge that the employer's promise is limited not by contract but by law. The employer enters the exchange also knowing that there is a specific, legal limit to its contribution to the pension system. In Ohio, there is no legal means to enforce the unfunded liability of the pension system *as against the public employer*. State law operates to mitigate/lessen the moral obligation of the public employer to the employee, because all parties enter the employment exchange with notice as to the law. The pension system is responsible for the administration of the plan.

Most long-term liabilities have set repayment schedules or, in the case of compensated absences (i.e. sick and vacation leave), are satisfied through paid time-off or termination payments. There is no repayment schedule for the net pension liability. As explained above, changes in pension benefits, contribution rates, and return on investments affect the balance of the net pension liability, but are outside the control of the local government. In the event that contributions, investment returns, and other changes are insufficient to keep up with required pension payments, State statute does not assign/identify the responsible party for the unfunded portion. Due to the unique nature of how the net pension liability is satisfied, this liability is separately identified within the long-term liability section of the statement of net position.

In accordance with GASB 68, the District's statements prepared on an accrual basis of accounting include an annual pension expense for their proportionate share of each plan's *change* in net pension liability not accounted for as deferred inflows/outflows.

Over time, net position can serve as a useful indicator of a government's financial position. At June 30, 2017, the District's assets and deferred outflows exceeded liabilities and deferred inflows of resources by \$2,448,526.

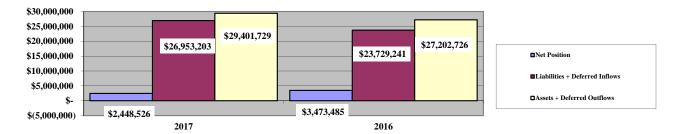
MANAGEMENT'S DISCUSSION AND ANALYSIS FOR THE FISCAL YEAR ENDED JUNE 30, 2017 (Continued)

At year-end, capital assets represented 78.39% of total assets. Capital assets include land, land improvements, buildings and improvements, furniture and equipment, and vehicles. Net investment in capital assets at June 30, 2017 was \$15,899,912. These capital assets are used to provide services to the students and are not available for future spending. Although the District's investment in capital assets is reported net of related debt, it should be noted that the resources to repay the debt must be provided from other sources, since capital assets may not be used to liquidate these liabilities.

A portion of the District's net position, \$732,515, represents resources that are subject to external restriction on how they may be used. The remaining balance of unrestricted net position is a deficit of \$14,183,901.

The graph below presents the District's assets and deferred outflows of resources, liabilities and deferred inflows of resources and net position at June 30, 2017 and June 30, 2016.

Governmental Activities



The table below shows the change in net position for fiscal year 2017 and 2016.

Change in Net Position

Revenues	Governmental Activities	Governmental Activities 2016
Program revenues:		
Charges for services and sales	\$ 1,582,099	\$ 1,432,363
Operating grants and contributions	1,995,082	2,026,212
General revenues:		
Property taxes	2,693,246	2,770,727
Income taxes	947,261	819,011
Grants and entitlements	6,962,463	6,725,710
Payment in lieu of taxes	89,402	191,644
Investment earnings	6,037	2,547
Miscellaneous	14,982	7,046
Total revenues	14,290,572	13,975,260

MANAGEMENT'S DISCUSSION AND ANALYSIS FOR THE FISCAL YEAR ENDED JUNE 30, 2017 (Continued)

Change in Net Position

	Governmental Activities	Governmental Activities 2016
Expenses		
Program expenses:		
Instruction:		
Regular	\$ 5,822,787	\$ 5,332,209
Special	1,881,839	1,823,791
Vocational	259,786	213,084
Other	1,623,788	1,342,568
Support services:		
Pupil	570,260	603,081
Instructional staff	271,933	266,982
Board of education	129,897	42,078
Administration	1,330,992	1,345,080
Fiscal	316,038	284,635
Business	3,234	-
Operations and maintenance	1,648,476	1,584,692
Pupil transportation	540,527	532,150
Operations of non-instructional services:		
Food service operations	536,765	489,027
Other non-instructional services	-	2,873
Extracurricular activities	285,218	292,738
Interest and fiscal charges	93,991	99,089
Total expenses	15,315,531	14,254,077
Change in net position	(1,024,959)	(278,817)
Net position at beginning of year	3,473,485	3,752,302
Net position at end of year	<u>\$ 2,448,526</u>	\$ 3,473,485

Governmental Activities

Net position of the District's governmental activities decreased \$1,024,959. Total governmental expenses of \$15,315,531 were offset by program revenues of \$3,577,181 and general revenues of \$10,713,391. Program revenues supported 23.36% of the total governmental expenses. Charges for services increased \$149,736 mainly due to an increase in open enrollment in fiscal year 2017. Operating grants and contributions decreased \$31,130 due to a decrease in federal grants received. Income taxes increased \$128,250 during fiscal year 2017 which was a result of a full year of collections due to the passing of the District's levy in November 2013.

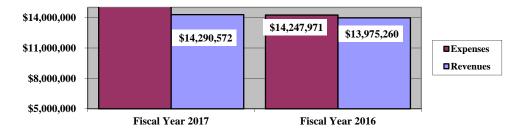
The primary sources of revenue for governmental activities are derived from property taxes, income taxes, and unrestricted grants and entitlements. These revenue sources represent 74.20% of total governmental revenue.

The largest expense of the District is for instructional programs. Instruction expenses totaled \$9,588,200 or 62.60% of total governmental expenses for fiscal year 2017.

MANAGEMENT'S DISCUSSION AND ANALYSIS FOR THE FISCAL YEAR ENDED JUNE 30, 2017 (Continued)

The graph below presents the District's governmental activities revenue and expenses for fiscal year 2017 and 2016:

Governmental Activities - Revenues and Expenses



The statement of activities shows the cost of program services and the charges for services and grants offsetting those services. The following table shows, for governmental activities, the total cost of services and the net cost of services. That is, it identifies the cost of these services supported by tax revenue and unrestricted State grants and entitlements.

Governmental Activities

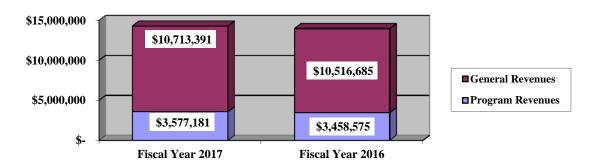
	T	otal Cost of Services	ľ	Net Cost of Services	T	otal Cost of Services		Vet Cost of Services
		<u>2017</u>		<u>2017</u>		<u>2016</u>		<u>2016</u>
Program expenses								
Instruction:								
Regular	\$	5,822,787	\$	4,477,429	\$	5,332,209	\$	3,790,871
Special		1,881,839		731,768		1,823,791		672,882
Vocational		259,786		151,061		213,084		103,046
Other		1,623,788		1,623,788		1,342,568		1,342,568
Support services:								
Pupil		570,260		270,260		603,081		603,081
Instructional staff		271,933		266,443		266,982		266,531
Board of education		129,897		129,897		42,078		42,078
Administration		1,330,992		1,305,687		1,345,080		1,324,837
Fiscal		316,038		316,038		284,635		284,635
Business		3,234		3,234		-		-
Operations and maintenance		1,648,476		1,648,476		1,584,692		1,579,292
Pupil transportation		540,527		514,409		532,150		509,187
Operations of non-instructional services:								
Food service operations		536,765		55,109		489,027		18,739
Other non-instructional services		-		-		2,873		921
Extracurricular activities		285,218		150,760		292,738		157,745
Interest and fiscal charges		93,991		93,991		99,089	_	99,089
Total expenses	\$	15,315,531	\$	11,738,350	\$	14,254,077	\$	10,795,502

MANAGEMENT'S DISCUSSION AND ANALYSIS FOR THE FISCAL YEAR ENDED JUNE 30, 2017 (Continued)

The dependence upon tax and other general revenues for governmental activities is apparent, 72.84% of instruction activities are supported through taxes and other general revenues. For all governmental activities, general revenues would support 76.64% of the total expenditures. The District's taxpayers and unrestricted grants and entitlements are by far the primary support for District's students.

The graph below presents the District's governmental activities revenue for fiscal year 2017 and 2016.

Governmental Activities - General and Program Revenues



The District's Funds

The District's governmental funds reported a combined fund balance of \$1,585,989, which is more than last year's total of \$711,451. The schedule below indicates the fund balance and the total change in fund balance as of June 30, 2017 and 2016.

	Fund Balance (Deficit) June 30, 2017	Fund Balance (Deficit) June 30, 2016	Increase/ (Decrease)	Percentage Change
General	\$ 878,386	\$ 138,389	\$ 739,997	534.72 %
Bond retirement	558,519	702,321	(143,802)	(20.48) %
Other governmental	149,084	(129,259)	278,343	(215.34) %
Total	\$ 1,585,989	\$ 711,451	\$ 874,538	122.92 %

MANAGEMENT'S DISCUSSION AND ANALYSIS FOR THE FISCAL YEAR ENDED JUNE 30, 2017 (Continued)

General Fund

The District's general fund balance increased \$739,997.

The table that follows assists in illustrating the financial activities and fund balances of the general fund:

	2017	2016	Increase/	Percentage
	Amount	Amount	(Decrease)	Change
Revenues				
Property taxes	\$ 2,432,820	\$ 2,520,974	\$ (88,154)	(3.50) %
Income taxes	974,654	776,443	198,211	25.53 %
Payment in lieu of taxes	89,402	191,644	(102,242)	(53.35) %
Tuition	947,078	783,682	163,396	20.85 %
Earnings on investments	6,037	2,547	3,490	137.02 %
Intergovernmental	7,708,029	7,477,805	230,224	3.08 %
Other revenues	359,653	382,381	(22,728)	(5.94) %
Total	\$ 12,517,673	\$ 12,135,476	\$ 382,197	3.15 %
	2017	2016	Increase/	Percentage
	Amount	Amount	(Decrease)	Change
Expenditures				
Instruction	\$ 7,339,932	\$ 7,196,936	\$ 142,996	1.99 %
Support services	4,192,800	4,213,404	(20,604)	(0.49) %
Non-instructional services	-	973	(973)	(100.00) %
Extracurricular activities	157,828	156,194	1,634	1.05 %
Capital outlay	-	320,248	(320,248)	(100.00) %
Debt service	87,116	87,116	-	- %
Total	\$ 11,777,676	\$ 11,974,871	\$ (197,195)	(1.65) %

Overall revenues of the general fund increased \$382,197 or 3.15%. Property taxes decreased due to fluctuations in the amount of tax collected and available for advance at fiscal year-end by the County Auditors. The District recorded income taxes of \$974,654 during fiscal year 2017 which was an increase of \$198,211. Tuition revenues increased due to an increase in open enrollment in fiscal year 2017. Other revenues decreased due to a decrease in rental income for the fiscal year 2017.

Overall expenditures of the general fund decreased \$197,195 or 1.65%. The District's increase in instruction expenditures is a result of an increase in other and vocational instruction. The decrease in capital outlay is due to the District entering into a capital lease during fiscal year 2017.

MANAGEMENT'S DISCUSSION AND ANALYSIS FOR THE FISCAL YEAR ENDED JUNE 30, 2017 (Continued)

Bond Retirement Fund

The District's bond retirement fund, had \$257,987 in revenues and \$401,789 in expenditures. During fiscal year 2017, the bond retirement fund's fund balance decreased \$143,802 from \$702,321 to \$558,519.

General Fund Budgeting Highlights

The District's budget is prepared according to Ohio law and is based on accounting for certain transactions on a basis of cash receipts, disbursements and encumbrances. The most significant budgeted fund is the general fund.

During the course of fiscal year 2017, the original budgeted revenues and other financing sources of \$11,912,000 were \$391,000 less than the final budgeted revenues and other financing sources of \$12,303,000. Actual revenues and other financing sources for fiscal 2017 were \$12,672,797. This represents a \$369,797 increase from final budgeted revenues and other financing sources.

General fund original appropriations totaled \$11,957,148, which were \$56,000 more than final appropriations of \$12,013,148. The actual budget basis expenditures for fiscal year 2017 totaled \$11,923,076, which is \$90,072 less than the final budgeted appropriations.

Capital Assets and Debt Administration

Capital Assets

At the end of fiscal year 2017, the District had \$19,685,254 invested in land, land improvements, buildings and improvements, furniture and equipment and vehicles. This entire amount is reported in governmental activities.

The following table shows June 30, 2017 balances compared to June 30, 2016:

Capital Assets at June 30 (Net of Depreciation)

	Government	al Activities
	<u>2017</u>	<u>2016</u>
Land	\$ 279,100	\$ 279,100
Land improvements	539,431	623,276
Building and improvements	18,304,033	19,363,236
Furniture and equipment	319,482	333,453
Vehicles	243,208	205,399
Total	<u>\$ 19,685,254</u>	\$ 20,804,464

The overall decrease in capital assets of \$1,119,210 is due to current year depreciation expense of \$1,263,495 exceeding additions during the current year of \$144,285.

See Note 8 to the basic financial statements for additional information on the District's capital assets.

MANAGEMENT'S DISCUSSION AND ANALYSIS FOR THE FISCAL YEAR ENDED JUNE 30, 2017 (Continued)

Debt Administration

At June 30, 2017, the District had \$3,570,000 in general obligation bonds and energy conservation bonds and \$151,979 in capital lease obligations outstanding. Of this total, \$403,417 is due within one year and \$3,318,562 is due in more than one year.

The following table summarizes the bonds and loans outstanding:

Outstanding Debt, at Year End

	Govern Activ	vities	Governmental Activities 2016		
Capital appreciation bonds - auditorium Accreted interest - auditorium	\$	-	\$	11,841 39,882	
Current interest bonds - series 2014 refunding	2,7	10,000		2,890,000	
HB264 Energy Conservation Bonds	8	60,000		925,000	
Computer equipment capital lease	:	50,849		100,608	
Buses capital lease	1	01,130		132,878	
Total	\$ 3,7	21,979	\$	4,100,209	

At June 30, 2017, the District's voted debt margin was \$10,760,299 and the unvoted debt margin was \$143,464.

See Note 10 to the basic financial statements for additional information on the District's debt administration.

Current Financial Related Activities

Funding

The District receives about 57% of its operating revenues through the State's Foundation formula for school funding. The State's new funding formula for the next biennium FY2017 and FY2018 is projected to provide similar revenue amounts to the District through unrestricted and restricted funds. Overall land values have increased in large part due to the update to agricultural use land (CAUV) in 2014. Residential values represent just under 70% of all valuation in the district. Total valuation in 2015 was \$138M, compared to most recent \$143M in 2016. The District was fortunate to have passed a new earned income tax of 0.75% in November 2013. Fiscal 2017 generated just over \$937,000 for operating expenditures.

<u>Budget</u>

Employee wage compensation and fringe benefits represent approximately 69% of the general fund expenditures. Continued close monitoring of staffing levels, and control over benefits such as health insurance, will be vital for the overall financial recovery and wellbeing of the district. Capital purchases include limited technology and much needed bus purchases. Other expenditures to be prioritized are facility maintenance and repairs. The district is working to improve its building operation and efficiency as well.

MANAGEMENT'S DISCUSSION AND ANALYSIS FOR THE FISCAL YEAR ENDED JUNE 30, 2017 (Continued)

Contacting the District's Financial Management

This financial report is designed to provide our citizens, taxpayers, and investors and creditors with a general overview of the District's finances and to show the District's accountability for the money it receives. If you have questions about this report or need additional financial information contact Mr. Jon Mason, Cardington-Lincoln Local School District, 121 Nichols Street, Cardington, Ohio 43315-1121

THIS PAGE INTENTIONALLY LEFT BLANK

STATEMENT OF NET POSITION JUNE 30, 2017

	Governmental Activities
Assets:	
Equity in pooled cash and cash equivalents Receivables:	\$ 1,661,346
Property taxes	3,110,014
Income taxes	379,527
Accounts	878
Intergovernmental	157,007
Loans	865
Prepayments	19,489
Materials and supplies inventory	2,071
Inventory held for resale	6,154
Capital assets:	3,20
Nondepreciable capital assets	279,100
Depreciable capital assets, net	19,406,154
Capital assets, net	19,685,254
Total assets	25,022,605
Total assets	23,022,003
Deferred outflows of resources:	
Pension - STRS	3,472,795
Pension - SERS	906,329
Total deferred outflows of resources	4,379,124
Liabilities:	
Accounts payable	33,207
Accrued wages and benefits payable	917,478
Intergovernmental payable	52,638
Pension and postemployment benefits payable	151,597
Accrued interest payable	7,163
Long-term liabilities:	
Due within one year	457,314
Due in more than one year:	- 1,7-
Net pension liability (See Note 12)	18,903,836
Other amounts due in more than one year .	4,047,099
Total liabilities	24,570,332
Total Monaces	21,570,552
Deferred inflows of resources:	
Property taxes levied for the next fiscal year	2,382,871
Total deferred inflows of resources	2,382,871
Net position:	
Net investment in capital assets	15,899,912
Restricted for:	
Capital projects	3,529
Classroom facilities maintenance	49,622
Debt service	563,771
Locally funded programs	7,003
State funded programs	14,235
Federally funded programs	67,430
Student activities	26,313
Other purposes	612
Unrestricted (deficit)	(14,183,901)
Total net position	\$ 2,448,526
	- 2,110,220

STATEMENT OF ACTIVITIES FOR THE FISCAL YEAR ENDED JUNE 30, 2017

			Program	Revenue	s	Net (Expense) Revenue and Changes in Net Position
		C	harges for		rating Grants	 Governmental
	Expenses		ices and Sales	•	Contributions	Activities
Governmental activities:	 	-		-	-	
Instruction:						
Regular	\$ 5,822,787	\$	1,266,444	\$	78,914	\$ (4,477,429)
Special	1,881,839		-		1,150,071	(731,768)
Vocational	259,786		-		108,725	(151,061)
Other	1,623,788		-		-	(1,623,788)
Support services:						
Pupil	570,260		-		300,000	(270,260)
Instructional staff	271,933		_		5,490	(266,443)
Board of education	129,897		_		-	(129,897)
Administration	1,330,992		25,305		_	(1,305,687)
Fiscal	316,038				_	(316,038)
Business	3,234		_		_	(3,234)
Operations and maintenance	1,648,476		_		_	(1,648,476)
Pupil transportation	540,527		_		26,118	(514,409)
Operation of non-instructional services:	340,321				20,110	(314,407)
Food service operations	536,765		176,492		305,164	(55,109)
Extracurricular activities	285,218		113,858		20,600	(150,760)
Interest and fiscal charges	93,991		-		-	(93,991)
Total governmental activities	\$ 15,315,531	\$	1,582,099	\$	1,995,082	(11,738,350)
		Prope	l revenues: rty taxes levied for			
			eral purposes			2,378,752
		Debt	service			210,522
		Capi	tal projects			103,972
		Incom	ents in lieu of taxe ne taxes levied for:			89,402
		Grants	eral purposes s and entitlements	not restric	ted	947,261
			ecific programs .			6,962,463
			ment earnings			6,037
		Misce	llaneous			 14,982
		Total ge	eneral revenues			 10,713,391
		Change	in net position			(1,024,959)
		Net pos	ition at beginning	g of year .		 3,473,485
		Net pos	ition at end of yea	ar	• • • • • •	\$ 2,448,526

BALANCE SHEET GOVERNMENTAL FUNDS JUNE 30, 2017

		General	Bond Retirement		Nonmajor Governmental Funds		Total Governmental Funds	
Assets:				-	-			1 111111
Equity in pooled cash								
and cash equivalents	\$	911,882	\$	518,469	\$	230,995	\$	1,661,346
Property taxes		2,780,297		191,587		138,130		3,110,014
Income taxes		379,527		-		-		379,527
Accounts		278		-		600		878
Interfund loans		81,350		-		-		81,350
Loans		865		-		-		865
Intergovernmental		20,263		-		136,744		157,007
Prepayments		19,127		-		362		19,489
Materials and supplies inventory		-		-		2,071		2,071
Inventory held for resale	\$	4,193,589	\$	710,056	\$	6,154 515,056	\$	6,154 5,418,701
Liabilities:								
Accounts payable	\$	33,207	\$	_	\$	_	\$	33,207
Accrued wages and benefits payable	Ψ	812,360	Ψ	_	Ψ	105,118	Ψ	917,478
Compensated absences payable		4,867		_		105,110		4,867
Intergovernmental payable		51,479				1,159		52,638
Pension and postemployment benefits payable.		145,796				5,801		151,597
Interfund loans payable		143,790		-				81,350
* *		1.047.700				81,350		
Total liabilities		1,047,709	-			193,428		1,241,137
Deferred inflows of resources:								
Property taxes levied for the next fiscal year		2,126,583		146,285		110,003		2,382,871
Delinquent property tax revenue not available		75,879		5,252		3,529		84,660
Income tax revenue not available		65,032		-		-		65,032
Intergovernmental revenue not available		-		-		59,012		59,012
Total deferred inflows of resources		2,267,494		151,537		172,544		2,591,575
Fund balances:								
Nonspendable:						2.071		2.071
Materials and supplies inventory		10 127		-		2,071 362		2,071
Prepaids		19,127		-		302		19,489
Debt service		-		558,519		-		558,519
Classroom facilities maintenance		-		-		49,622		49,622
Special education		-		-		22,633		22,633
Targeted academic assistance		-		-		10,832		10,832
Other purposes		-		-		21,850		21,850
Extracurricular		-		-		26,313		26,313
Committed: Capital improvements		-		-		100,887		100,887
Assigned:								
Student instruction		1,080		-		-		1,080
Student and staff support		29,884		-		-		29,884
Unassigned (deficit)		828,295				(85,486)		742,809
Total fund balances		878,386		558,519		149,084		1,585,989
Total liabilities, deferred inflows and fund balances .	\$	4,193,589	\$	710,056	\$	515,056	\$	5,418,701

RECONCILIATION OF TOTAL GOVERNMENTAL FUND BALANCES TO NET POSITION OF GOVERNMENTAL ACTIVITIES JUNE 30, 2017

Amounts reported for governmental activities on the statement of net position are different because: Capital assets used in governmental activities are not financial resources and therefore are not reported in the funds. Other long-term assets are not available to pay for current-period expenditures and therefore are deferred inflows in the funds. Property taxes receivable \$ 84,660 Income taxes receivable 65,032 Intergovernmental receivable 59,012 Total 208,704 Unamortized premiums on bonds issued are not recognized in the funds. (71,374) Accrued interest payable is not due and payable in the current period and therefore is not reported in the funds. (7,163) The net pension liability is not due and payable in the current period; therefore, the liability and related deferred inflows/ outflows are not reported in governmental funds: Deferred outflows of resources - pension 4,379,124 Net pension liabilities, including bonds payable, are not due and payable in the current period and therefore are not reported in the funds. General obligation bonds (2,710,000) Energy conservation bonds (2,710,000) Energy conservation bonds (860,000) Compensated absences (706,193) Capital lease obligations (151,979) Total (4,428,172)	Total governmental fund balances		\$ 1,585,989
Capital assets used in governmental activities are not financial resources and therefore are not reported in the funds. Other long-term assets are not available to pay for current-period expenditures and therefore are deferred inflows in the funds. Property taxes receivable Income taxes receivable Income taxes receivable Intergovernmental receivable Total Unamortized premiums on bonds issued are not recognized in the funds. (71,374) Accrued interest payable is not due and payable in the current period and therefore is not reported in the funds. (7,163) The net pension liability is not due and payable in the current period; therefore, the liability and related deferred inflows/ outflows are not reported in governmental funds: Deferred outflows of resources - pension Net pension liability Total Long-term liabilities, including bonds payable, are not due and payable in the current period and therefore are not reported in the funds. General obligation bonds General obligation bonds General obligation bonds Compensated absences (706,193) Capital lease obligations Total (4,428,172)			
resources and therefore are not reported in the funds. Other long-term assets are not available to pay for current- period expenditures and therefore are deferred inflows in the funds. Property taxes receivable Income taxes receivable Income taxes receivable Intergovernmental receivable Total Unamortized premiums on bonds issued are not recognized in the funds. Accrued interest payable is not due and payable in the current period and therefore is not reported in the funds. The net pension liability is not due and payable in the current period; therefore, the liability and related deferred inflows/ outflows are not reported in governmental funds: Deferred outflows of resources - pension Net pension liability Ital Long-term liabilities, including bonds payable, are not due and payable in the current period and therefore are not reported in the funds. General obligation bonds Energy conservation bonds Compensated absences (706,193) Capital lease obligations (1151,979) Total (14,228,172)	statement of net position are different because:		
Other long-term assets are not available to pay for current- period expenditures and therefore are deferred inflows in the funds. Property taxes receivable Income taxes receivable Intergovernmental receivable Total Unamortized premiums on bonds issued are not recognized in the funds. Accrued interest payable is not due and payable in the current period and therefore is not reported in the funds. The net pension liability is not due and payable in the current period; therefore, the liability and related deferred inflows/ outflows are not reported in governmental funds: Deferred outflows of resources - pension Net pension liability Total Long-term liabilities, including bonds payable, are not due and payable in the current period; the current period and therefore are not reported in the funds. General obligation bonds General obligation bonds Energy conservation bonds Compensated absences (706,193) Capital lease obligations (14,428,172) Total (4,428,172)	Capital assets used in governmental activities are not financial		
period expenditures and therefore are deferred inflows in the funds. Property taxes receivable Income taxes receivable Intergovernmental receivable Total Unamortized premiums on bonds issued are not recognized in the funds. Accrued interest payable is not due and payable in the current period and therefore is not reported in the funds. (71,374) The net pension liability is not due and payable in the current period; therefore, the liability and related deferred inflows/ outflows are not reported in governmental funds: Deferred outflows of resources - pension Net pension liability Total Long-term liabilities, including bonds payable, are not due and payable in the current payable in the current period and therefore are not reported in the funds. General obligation bonds General obligation bonds General obligation bonds Compensated absences (706,193) Capital lease obligations (4,428,172)	resources and therefore are not reported in the funds.		19,685,254
Property taxes receivable Income taxes receivable Intergovernmental receivable Total Unamortized premiums on bonds issued are not recognized in the funds. Carued interest payable is not due and payable in the current period and therefore is not reported in the funds. The net pension liability is not due and payable in the current period; therefore, the liability and related deferred inflows/ outflows are not reported in governmental funds: Deferred outflows of resources - pension At 18,903,836 Total Long-term liabilities, including bonds payable, are not due and payable in the current period and therefore are not reported in the funds. General obligation bonds General obligation bonds Energy conservation bonds Compensated absences (706,193) Capital lease obligations Total (4,428,172)	Other long-term assets are not available to pay for current-		
Income taxes receivable Intergovernmental receivable Total Total 208,704 Unamortized premiums on bonds issued are not recognized in the funds. Accrued interest payable is not due and payable in the current period and therefore is not reported in the funds. (71,374) The net pension liability is not due and payable in the current period; therefore, the liability and related deferred inflows/ outflows are not reported in governmental funds: Deferred outflows of resources - pension Net pension liability Total Long-term liabilities, including bonds payable, are not due and payable in the current period and therefore are not reported in the funds. General obligation bonds Energy conservation bonds Compensated absences (706,193) Capital lease obligations (4,428,172)	• •		
Intergovernmental receivable Total Total 208,704 Unamortized premiums on bonds issued are not recognized in the funds. Accrued interest payable is not due and payable in the current period and therefore is not reported in the funds. (7,163) The net pension liability is not due and payable in the current period; therefore, the liability and related deferred inflows/ outflows are not reported in governmental funds: Deferred outflows of resources - pension Net pension liability 10tal Long-term liabilities, including bonds payable, are not due and payable in the current period and therefore are not reported in the funds. General obligation bonds Energy conservation bonds Compensated absences (706,193) Capital lease obligations Total (4,428,172)			
Total 208,704 Unamortized premiums on bonds issued are not recognized in the funds. (71,374) Accrued interest payable is not due and payable in the current period and therefore is not reported in the funds. (7,163) The net pension liability is not due and payable in the current period; therefore, the liability and related deferred inflows/ outflows are not reported in governmental funds: Deferred outflows of resources - pension 4,379,124 Net pension liability (18,903,836) Total (14,524,712) Long-term liabilities, including bonds payable, are not due and payable in the current period and therefore are not reported in the funds. General obligation bonds (2,710,000) Energy conservation bonds (860,000) Compensated absences (706,193) Capital lease obligations (151,979) Total (4,428,172)			
Unamortized premiums on bonds issued are not recognized in the funds. (71,374) Accrued interest payable is not due and payable in the current period and therefore is not reported in the funds. (7,163) The net pension liability is not due and payable in the current period; therefore, the liability and related deferred inflows/ outflows are not reported in governmental funds: Deferred outflows of resources - pension 4,379,124 Net pension liability (18,903,836) Total (14,524,712) Long-term liabilities, including bonds payable, are not due and payable in the current period and therefore are not reported in the funds. General obligation bonds (2,710,000) Energy conservation bonds (860,000) Compensated absences (706,193) Capital lease obligations (151,979) Total (4,428,172)	e	59,012	
recognized in the funds. (71,374) Accrued interest payable is not due and payable in the current period and therefore is not reported in the funds. (7,163) The net pension liability is not due and payable in the current period; therefore, the liability and related deferred inflows/ outflows are not reported in governmental funds: Deferred outflows of resources - pension 4,379,124 Net pension liability (18,903,836) Total (14,524,712) Long-term liabilities, including bonds payable, are not due and payable in the current period and therefore are not reported in the funds. General obligation bonds (2,710,000) Energy conservation bonds (860,000) Compensated absences (706,193) Capital lease obligations (151,979) Total (4,428,172)	Total		208,704
Accrued interest payable is not due and payable in the current period and therefore is not reported in the funds. The net pension liability is not due and payable in the current period; therefore, the liability and related deferred inflows/ outflows are not reported in governmental funds: Deferred outflows of resources - pension Net pension liability Total Long-term liabilities, including bonds payable, are not due and payable in the current period and therefore are not reported in the funds. General obligation bonds General obligation bonds Compensated absences (706,193) Capital lease obligations Total (7,163) (7,163) (14,524,712) (14,524,712) (14,524,712) (14,524,712)	Unamortized premiums on bonds issued are not		
current period and therefore is not reported in the funds. The net pension liability is not due and payable in the current period; therefore, the liability and related deferred inflows/ outflows are not reported in governmental funds: Deferred outflows of resources - pension Net pension liability Total Long-term liabilities, including bonds payable, are not due and payable in the current period and therefore are not reported in the funds. General obligation bonds General obligation bonds Compensated absences Capital lease obligations Total (7,163) (14,379,124 (18,903,836) (14,524,712) (14,524,712) (2,710,000) (2,710,000) (860,000) (706,193) (2,710,000) (151,979) (4,428,172)	recognized in the funds.		(71,374)
The net pension liability is not due and payable in the current period; therefore, the liability and related deferred inflows/ outflows are not reported in governmental funds: Deferred outflows of resources - pension Net pension liability Total Long-term liabilities, including bonds payable, are not due and payable in the current period and therefore are not reported in the funds. General obligation bonds General obligation bonds Compensated absences Capital lease obligations Total Total Capital lease obligations Total Total A,379,124 (18,903,836) (14,524,712) (14,524,712) (2,710,000) (2,710,000) (2,710,000) (3,700,193) (4,428,172)	Accrued interest payable is not due and payable in the		
period; therefore, the liability and related deferred inflows/ outflows are not reported in governmental funds: Deferred outflows of resources - pension Net pension liability (18,903,836) Total Long-term liabilities, including bonds payable, are not due and payable in the current period and therefore are not reported in the funds. General obligation bonds General obligation bonds Compensated absences Capital lease obligations Total (14,524,712) (14,524,712) (14,524,712) (14,524,712) (151,979) (151,979) (151,979)	current period and therefore is not reported in the funds.		(7,163)
period; therefore, the liability and related deferred inflows/ outflows are not reported in governmental funds: Deferred outflows of resources - pension Net pension liability (18,903,836) Total Long-term liabilities, including bonds payable, are not due and payable in the current period and therefore are not reported in the funds. General obligation bonds General obligation bonds Compensated absences Capital lease obligations Total (14,524,712) (14,524,712) (14,524,712) (14,524,712) (151,979) (151,979) (151,979)	The net pension liability is not due and payable in the current		
outflows are not reported in governmental funds: Deferred outflows of resources - pension Net pension liability Total Long-term liabilities, including bonds payable, are not due and payable in the current period and therefore are not reported in the funds. General obligation bonds Energy conservation bonds Compensated absences Capital lease obligations Total (14,524,712) (14,524,712) (2,710,000) (860,000) (706,193) Capital lease obligations (151,979) Total (4,428,172)			
Deferred outflows of resources - pension Net pension liability Total Long-term liabilities, including bonds payable, are not due and payable in the current period and therefore are not reported in the funds. General obligation bonds Energy conservation bonds Compensated absences Capital lease obligations Total (14,524,712) (14,524,712) (2,710,000) (860,000) (860,000) (706,193) (151,979) (4,428,172)			
Net pension liability Total Long-term liabilities, including bonds payable, are not due and payable in the current period and therefore are not reported in the funds. General obligation bonds Energy conservation bonds Compensated absences Capital lease obligations Total (18,903,836) (2,710,000) (2,710,000) (860,000) (706,193) (151,979) (4,428,172)		4,379,124	
Long-term liabilities, including bonds payable, are not due and payable in the current period and therefore are not reported in the funds. General obligation bonds Energy conservation bonds Compensated absences Capital lease obligations Total (4,428,172)	•	(18,903,836)	
payable in the current period and therefore are not reported in the funds. General obligation bonds Energy conservation bonds Compensated absences Capital lease obligations Total (2,710,000) (860,000) (706,193) (151,979) (4,428,172)	Total		(14,524,712)
payable in the current period and therefore are not reported in the funds. General obligation bonds Energy conservation bonds Compensated absences Capital lease obligations Total (2,710,000) (860,000) (706,193) (151,979) (4,428,172)	Long-term liabilities, including bonds payable, are not due and		
General obligation bonds (2,710,000) Energy conservation bonds (860,000) Compensated absences (706,193) Capital lease obligations (151,979) Total (4,428,172)	payable in the current period and therefore are not reported		
Energy conservation bonds (860,000) Compensated absences (706,193) Capital lease obligations (151,979) Total (4,428,172)	in the funds.		
Compensated absences (706,193) Capital lease obligations (151,979) Total (4,428,172)	General obligation bonds	(2,710,000)	
Capital lease obligations (151,979) Total (4,428,172)	<i>C;</i>	(860,000)	
Total (4,428,172)	<u>*</u>	(706,193)	
		(151,979)	
Not position of revenumental activities	Total		 (4,428,172)
ret position of governmental activities \$ 2,448,526	Net position of governmental activities		\$ 2,448,526

STATEMENT OF REVENUES, EXPENDITURES AND CHANGES IN FUND BALANCES GOVERNMENTAL FUNDS FOR THE FISCAL YEAR ENDED JUNE 30, 2017

	General	Bond Retirement	Nonmajor Governmental Funds	Total Governmental Funds
Revenues:			_	
From local sources:				
Property taxes	\$ 2,432,820	\$ 221,322	\$ 100,443	\$ 2,754,585
Income taxes	974,654	-	-	974,654
Payment in lieu of taxes	89,402	-	-	89,402
Tuition	947,078	-	-	947,078
Earnings on investments	6,037	-	-	6,037
Charges for services	-	-	176,492	176,492
Extracurricular	24,504	-	113,858	138,362
Rental income	238,473	-	_	238,473
Contributions and donations	801	-	20,600	21,401
Contract services	36,633	_	, <u>-</u>	36,633
Other local revenues	59,242	_	_	59,242
Intergovernmental - state	7,484,895	36,665	57,160	7,578,720
Intergovernmental - federal	223,134		1,203,129	1,426,263
Total revenues	12,517,673	257,987	1,671,682	14,447,342
Expenditures: Current:				
Instruction:				
Regular	4,250,069	-	81,474	4,331,543
Special	1,262,700	-	427,195	1,689,895
Vocational	207,015	-	-	207,015
Other	1,620,148	-	-	1,620,148
Support services:				
Pupil	243,145	-	273,867	517,012
Instructional staff	208,472	-	4,778	213,250
Board of education	128,670	-	· -	128,670
Administration	1,205,726	-	_	1,205,726
Fiscal	282,544	7,795	2,146	292,485
Business	3,234			3,234
Operations and maintenance	1,573,939	_	18,416	1,592,355
Pupil transportation	547,070	_	,	547,070
Operation of non-instructional services:	217,070			217,070
Food service operations	_	_	453,254	453,254
Other operation of non-instructional	_	_	8,799	8,799
Extracurricular activities	157,828	_	123,410	281,238
Debt service:	157,020		123,110	201,230
Principal retirement	81,507	256,841		338,348
*	5,609	93,994	_	99,603
Interest and fiscal charges	5,009	43,159	-	43,159
	11 777 676		1 202 220	
Total expenditures	11,777,676	401,789	1,393,339	13,572,804
Net change in fund balances	739,997	(143,802)	278,343	874,538
Fund balances (deficit) at beginning of year	138,389	702,321	(129,259)	711,451
Fund balances at end of year	\$ 878,386	\$ 558,519	\$ 149,084	\$ 1,585,989

RECONCILIATION OF THE STATEMENT OF REVENUES, EXPENDITURES AND CHANGES IN FUND BALANCES OF GOVERNMENTAL FUNDS TO THE STATEMENT OF ACTIVITIES FOR THE FISCAL YEAR ENDED JUNE 30, 2017

Net change in fund balances - total governmental funds		\$	874,538
Amounts reported for governmental activities in the			
statement of activities are different because:			
Governmental funds report capital outlays as expenditures.			
However, in the statement of activities, the cost of those			
assets is allocated over their estimated useful lives as			
depreciation expense.			
Capital asset additions	\$ 144,28	5	
Current year depreciation	(1,263,49	5)	
Total			(1,119,210)
Revenues in the statement of activities that do not provide			
current financial resources are not reported as revenues in			
the funds.			
Property taxes	(61,33	9)	
Income taxes	(27,39	3)	
Intergovernmental	(68,03	8)	
Total			(156,770)
Repayment of long-term debt is an expenditure in the			
governmental funds, but the repayment reduces long-term liabilities			
on the statement of net position. Principal payments during the year were:			
Bonds	256,84	1	
Capital Leases	81,50	7	
Capital appreciation bonds	43,15	9	
Total			381,507
In the statement of activities, interest is accrued on outstanding bonds,			
whereas in governmental funds, an interest expenditure is reported			
when due. The following items resulted in additional interest being			
reported in the statement of activities:			
Decrease in accrued interest payable	40	9	
Accreted interest on capital appreciation bonds	(3,27	7)	
Amortization of bond premiums	8,48	0	
Total			5,612
Contractually required contributions are reported as expenditures in			
governmental funds; however, the statement of activities reports			
these amounts as deferred outflows.			880,299
Except for amounts reported as deferred inflows/outflows, changes			
in the net pension liability are reported as pension expense in the			
statement of activities.			(1,852,982)
Some expenses reported in the statement of activities,			
such as compensated absences, do not require the use of current			
financial resources and therefore are not reported as expenditures			
in governmental funds.			(37,953)
Change in net position of governmental activities		\$	(1,024,959)

STATEMENT OF REVENUES, EXPENDITURES AND CHANGES IN FUND BALANCE - BUDGET AND ACTUAL (NON-GAAP BUDGETARY BASIS) GENERAL FUND FOR THE FISCAL YEAR ENDED JUNE 30, 2017

	Budgeted Amounts				Variance with Final Budget Positive		
		Original		Final	Actual		legative)
Revenues:		- 6	-				,
From local sources:							
Property taxes	\$	2,555,505	\$	2,470,000	\$ 2,457,925	\$	(12,075)
Income taxes		792,565		925,000	937,435		12,435
Tuition		742,488		875,000	947,078		72,078
Earnings on investments		1,952		2,000	6,037		4,037
Rental income		233,109		215,000	238,473		23,473
Contract services		(291)		36,000	36,633		633
Other local revenues		135,835		137,000	146,833		9,833
Intergovernmental - state		7,362,607		7,413,000	7,614,546		201,546
Intergovernmental - federal		38,230		200,000	223,134		23,134
Total revenues		11,862,000		12,273,000	12,608,094		335,094
Expenditures:							
Current:							
Instruction:							
Regular		4,454,195		4,454,195	4,384,210		69,985
Special		1,499,745		1,519,745	1,290,712		229,033
Vocational		218,950		218,950	210,794		8,156
Other		1,424,950		1,424,950	1,621,946		(196,996)
Support services:							
Pupil		374,640		374,640	249,219		125,421
Instructional staff		214,590		214,590	210,024		4,566
Board of education		109,900		109,900	124,478		(14,578)
Administration		1,165,750		1,201,750	1,194,012		7,738
Fiscal		298,750		298,750	286,110		12,640
Operations and maintenance		1,468,678		1,468,678	1,550,101		(81,423)
Pupil transportation		551,400		551,400	642,615		(91,215)
Other non-instructional services		1,000		1,000	-		1,000
Extracurricular activities		174,600		174,600	 158,855		15,745
Total expenditures		11,957,148		12,013,148	 11,923,076		90,072
Excess (deficiency) of revenues over (under)							
expenditures		(95,148)		259,852	 685,018		425,166
Other financing sources:							
Refund of prior year's expenditures		50,000		30,000	64,703		34,703
Total other financing sources		50,000		30,000	64,703		34,703
Net change in fund balance		(45,148)		289,852	749,721		459,869
Fund balance at beginning of year		77,801		77,801	77,801		-
Prior year encumbrances appropriated		51,118		51,118	 51,118		<u>-</u>
Fund balance at end of year	\$	83,771	\$	418,771	\$ 878,640	\$	459,869

STATEMENT OF FIDUCIARY NET POSITION FIDUCIARY FUNDS JUNE 30, 2017

	Private-Purpose Trust				
	Sc	holarship	Agency		
Assets:					
Equity in pooled cash and cash equivalents	\$	771,433	\$	30,301	
Total assets		771,433	\$	30,301	
Liabilities:					
Due to students		- -	\$	29,436 865	
Total liabilities			\$	30,301	
Net position:					
Held in trust for scholarships		771,433			
Total net position	\$	771,433			

$\begin{array}{c} \textbf{CARDINGTON-LINCOLN LOCAL SCHOOL DISTRICT} \\ \textbf{MORROW COUNTY, OHIO} \end{array}$

STATEMENT OF CHANGE IN FIDUCIARY NET POSITION FIDUCIARY FUND FOR THE FISCAL YEAR ENDED JUNE 30, 2017

	Private-Purpose Trust Scholarship		
Additions:			
Gifts and contributions	\$	10,000	
Total additions		10,000	
Deductions: Scholarships awarded		26,846	
Change in net position		(16,846)	
Net position at beginning of year		788,279	
Net position at end of year	\$	771,433	

THIS PAGE INTENTIONALLY LEFT BLANK.

NOTES TO THE BASIC FINANCIAL STATEMENTS FOR THE FISCAL YEAR ENDED JUNE 30, 2017

NOTE 1 - DESCRIPTION OF THE SCHOOL DISTRICT

The Cardington-Lincoln Local School District (the "District") is located primarily in Morrow (and serves a small portion of Marion) County and includes the Village of Cardington and Lincoln Township. The District serves an area of approximately 85 square miles.

The District was established in 1840 through the consolidation of existing land areas and school districts. The District is organized under Sections 2 and 3, Article VI of the Constitution of the State of Ohio. Under such laws, there is no authority for a school district to have a charter or adopt local laws. The legislative power of the school district is vested in the Board of Education, consisting of five members elected at large for staggered four year terms.

The District currently operates 1 elementary school, 1 middle school, and 1 comprehensive high school. The District employs 45 non-certified, 79 certified employees and 5 administrators to provide services to approximately 1,118 students in grades K through 12 and various community groups.

NOTE 2 - SUMMARY OF SIGNIFICANT ACCOUNTING POLICIES

The basic financial statements of the District have been prepared in conformity with accounting principles generally accepted in the United States of America (GAAP) as applied to governmental units. The Governmental Accounting Standards Board (GASB) is the accepted standard-setting body for establishing governmental accounting and financial reporting principles. The District's significant accounting policies are described below.

A. Reporting Entity

The reporting entity has been defined in accordance with GASB Statement No. 14, "<u>The Financial Reporting Entity</u>" as amended by GASB Statement No. 39, "<u>Determining Whether Certain Organizations Are Component Units</u>" and GASB Statement No. 61, "<u>The Financial Reporting Entity</u>: <u>Omnibus an amendment of GASB Statements No. 14 and No. 34</u>". The reporting entity is composed of the primary government and component units. The primary government consists of all funds, departments, boards and agencies that are not legally separate from the District. For the District, this includes general operations, food service, and student related activities of the District.

Component units are legally separate organizations for which the District is financially accountable. The District is financially accountable for an organization if the District appoints a voting majority of the organization's Governing Board and (1) the District is able to significantly influence the programs or services performed or provided by the organization; or (2) the District is legally entitled to or can otherwise access the organization's resources; or (3) the District is legally obligated or has otherwise assumed the responsibility to finance the deficits of, or provide financial support to, the organization; or (4) the District is obligated for the debt of the organization. Component units may also include organizations that are fiscally dependent on the District in that the District approves the budget, the issuance of debt or the levying of taxes. Certain organizations are also included as component units if the nature and significance of the relationship between the primary government and the organization is such that exclusion by the primary government would render the primary government's financial statements incomplete or misleading. Based upon the application of these criteria, the District has no component units.

NOTES TO THE BASIC FINANCIAL STATEMENTS FOR THE FISCAL YEAR ENDED JUNE 30, 2017 (Continued)

NOTE 2 - SUMMARY OF SIGNIFICANT ACCOUNTING POLICIES - (Continued)

The following organizations are described due to their relationship to the District:

JOINTLY GOVERNED ORGANIZATIONS

Meta Solutions

The District is a participant in Meta Solutions which is a computer consortium that was the result of a merger between Tri-Rivers Educational Computer Association (TRECA) and the Metropolitan Educational Council (MEC). Meta Solutions develops, implements and supports the technology and instructional needs of schools in a cost-effective manner. Meta Solutions provides instructional, core, technology and purchasing services for its member districts. The Board of Directors consists of the Superintendents from eight of the member districts. During fiscal year 2017, the District paid Meta Solutions \$28,906 for services. Financial information can be obtained from Dave Varda, who serves as Chief Financial Officer, 100 Executive Drive, Marion, Ohio 43302.

Tri-Rivers Career Center

The Tri-Rivers Career Center (the "Center") is a distinct political subdivision of the State of Ohio. The Center operates under the direction of a Board consisting of one representative from each of the participating school district's Board of Education, one representative from the Mid-Ohio Educational Service Center and three representatives from the North Central Ohio Educational Service Center. The Center Board of Education possesses its own budgeting and taxing authority. Financial information is available from Steve Earnest, Treasurer, at 2222 Marion-Mt. Gilead Road, Marion, Ohio 43302.

Cardington-Lincoln Joint Recreation Board

The District and the Village of Cardington participate in a Joint Recreation Board, created under the provisions of Ohio Revised Code, Sections 755.12 to 755.18. The Joint Recreation Board consists of two representatives from each participant, and one appointed by the four members. The degree of control exercised by the District is limited to its representation on the Board. Financial information is available from the Treasurer, P.O. Box 10, Cardington, Ohio 43315.

RELATED ORGANIZATION

Cardington-Lincoln School District Public Library

The Cardington-Lincoln School District Public Library is a distinct subdivision of the State of Ohio, created under Chapter 3375 of the Ohio Revised Code. The Library is governed by a Board of Trustees appointed by the Cardington-Lincoln School District Board of Education. The Board of Trustees possesses its own contracting and budgeting authority, hires and fires personnel and does not depend on the District for operational subsidies. Although the District does serve as the taxing authority for the Library, its role is limited to a ministerial function. The determination to request approval of a tax, including its rate and the purpose, are discretionary decisions made solely by the Board of Trustees. Financial information is available from the Cardington Public Library, Clerk/Treasurer, at 128 East Main Street, Cardington, Ohio 44315.

NOTES TO THE BASIC FINANCIAL STATEMENTS FOR THE FISCAL YEAR ENDED JUNE 30, 2017 (Continued)

NOTE 2 - SUMMARY OF SIGNIFICANT ACCOUNTING POLICIES - (Continued)

INSURANCE PURCHASING POOLS

Ohio School Boards Association and Ohio Association of School Business Officials Workers'

Compensation Group Rating Plan

The District participates in a group rating plan for workers' compensation as established under Section 4123.29 of the Ohio Revised Code. The Workers' Compensation Group Rating Plan (GRP) was established through the Ohio School Boards Association (OSBA) and Ohio Association of School Business Officials (OASBO) as a group purchasing pool.

B. Fund Accounting

The District uses funds to maintain its financial records during the year. A fund is defined as a fiscal and accounting entity with a self balancing set of accounts. There are three categories of funds: governmental, proprietary and fiduciary. The District does not have any proprietary funds.

GOVERNMENTAL FUNDS

Governmental funds are those through which most governmental functions typically are financed. Governmental fund reporting focuses on the sources, uses and balances of current financial resources. Expendable assets are assigned to the various governmental funds according to the purposes for which they may or must be used. Current liabilities are assigned to the fund from which they will be paid. The difference between governmental fund assets plus deferred outflows of resources and liabilities plus deferred inflows of resources is reported as fund balance.

The following are the District's major governmental funds:

<u>General fund</u> - The general fund is used to account for and report all financial resources not accounted for and reported in another fund. The general fund balance is available for any purpose provided it is expended or transferred according to the general laws of Ohio.

<u>Bond retirement fund</u> - This fund is used to account for the accumulation of resources and payment of general obligation bond principal and interest and certain long-term obligations from governmental resources when the government is obligated in some manner for payment.

Other governmental funds of the District are used to account for (a) financial resources that are restricted, committed, or assigned to expenditures for capital outlays including the acquisition or construction of capital facilities and other capital assets and (b) specific revenue sources that are restricted or committed to an expenditure for specified purposes other than debt service or capital projects.

NOTES TO THE BASIC FINANCIAL STATEMENTS FOR THE FISCAL YEAR ENDED JUNE 30, 2017 (Continued)

NOTE 2 - SUMMARY OF SIGNIFICANT ACCOUNTING POLICIES - (Continued)

FIDUCIARY FUNDS

Fiduciary fund reporting focuses on net position and changes in net position. The fiduciary fund category is split into four classifications: pension trust funds, investment trust funds, private-purpose trust funds and agency funds. Trust funds are used to account for assets held by the District under a trust agreement for individuals, private organizations, or other governments and are therefore not available to support the District's own programs. The District's only trust fund is a private-purpose trust which accounts for scholarship programs for students. Agency funds are custodial in nature (assets equal liabilities) and do not involve measurement of results of operations. The District's agency fund accounts for student activities.

C. Basis of Presentation and Measurement Focus

<u>Government-wide Financial Statements</u> - The statement of net position and the statement of activities display information about the District as a whole. These statements include the financial activities of the primary government, except for fiduciary funds.

The government-wide statement of activities presents a comparison between direct expenses and program revenues for each function or program of the governmental activities of the District. Direct expenses are those that are specifically associated with a service, program or department and therefore clearly identifiable to a particular function. Program revenues include amounts paid by the recipient of goods or services offered by the program and grants and contributions that are restricted to meeting the operational or capital requirements of a particular program. Revenues not classified as program revenues are presented as general revenues of the District.

The government-wide financial statements are prepared using the economic resources measurement focus. All assets, deferred outflows of resources, liabilities and deferred inflows of resources associated with the operation of the District are included on the statement of net position.

<u>Fund Financial Statements</u> - Fund financial statements report detailed information about the District. The focus of governmental fund financial statements is on major funds rather than reporting funds by type. Each major fund is presented in a separate column and all nonmajor funds are aggregated into one column. Fiduciary funds are reported by fund type.

All governmental funds are accounted for using a flow of current financial resources measurement focus. With this measurement focus, only current assets, current deferred outflows of resources, current liabilities and current deferred inflows of resources generally are included on the balance sheet. The statement of revenues, expenditures and changes in fund balances reports on the sources (i.e., revenues and other financing sources) and uses (i.e., expenditures and other financing uses) of current financial resources. This approach differs from the manner in which the governmental activities of the government-wide financial statements are prepared. Governmental fund financial statements therefore include a reconciliation with brief explanations to better identify the relationship between the government-wide statements and the statements for governmental funds.

The private-purpose trust fund is reported using the economic resources measurement focus. Agency funds do not report a measurement focus as they do not report operations.

NOTES TO THE BASIC FINANCIAL STATEMENTS FOR THE FISCAL YEAR ENDED JUNE 30, 2017 (Continued)

NOTE 2 - SUMMARY OF SIGNIFICANT ACCOUNTING POLICIES - (Continued)

D. Basis of Accounting

Basis of accounting determines when transactions are recorded in the financial records and reported on the financial statements. Government-wide financial statements are prepared using the accrual basis of accounting. Governmental funds use the modified accrual basis of accounting. Fiduciary funds also use the accrual basis of accounting.

<u>Revenues - Exchange and Nonexchange Transactions</u> - Revenue resulting from exchange transactions, in which each party gives and receives essentially equal value, is recorded on the accrual basis when the exchange takes place. On a modified accrual basis, revenue is recorded in the fiscal year in which the resources are measurable and become available. Available means that the resources will be collected within the current fiscal year or are expected to be collected soon enough thereafter to be used to pay liabilities of the current fiscal year. For the District, available means expected to be received within sixty days of fiscal year end.

Nonexchange transactions, in which the District receives value without directly giving equal value in return, include property taxes, income taxes, payment in lieu of taxes, grants, entitlements and donations. On an accrual basis, revenue from property taxes is recognized in the fiscal year for which the taxes are levied (See Note 6).

Revenue from grants, entitlements and donations is recognized in the fiscal year in which all eligibility requirements have been satisfied. Eligibility requirements include timing requirements, which specify the year when the resources are required to be used or the fiscal year when use is first permitted, matching requirements, in which the District must provide local resources to be used for a specified purpose, and expenditure requirements, in which the resources are provided to the District on a reimbursement basis. On a modified accrual basis, revenue from nonexchange transactions must also be available before it can be recognized.

Under the modified accrual basis, the following revenue sources are considered to be both measurable and available at fiscal year end: property taxes available as an advance, interest, tuition, grants, student fees and rentals.

<u>Deferred Outflows of Resources and Deferred Inflows of Resources</u> - In addition to assets, the government-wide statement of net position will report a separate section for deferred outflows of resources. Deferred outflows of resources, represents a consumption of net position that applies to a future period and will not be recognized as an outflow of resources (expense/expenditure) until then. For the District, see Note 12 for deferred outflows of resources related the District's net pension liability.

NOTES TO THE BASIC FINANCIAL STATEMENTS FOR THE FISCAL YEAR ENDED JUNE 30, 2017 (Continued)

NOTE 2 - SUMMARY OF SIGNIFICANT ACCOUNTING POLICIES - (Continued)

In addition to liabilities, both the government-wide statement of net position and the governmental fund financial statements report a separate section for deferred inflows of resources. Deferred inflows of resources represent an acquisition of net position that applies to a future period and will not be recognized as an inflow of resources (revenue) until that time. For the District, deferred inflows of resources include property taxes, payments in lieu of taxes and unavailable revenue. Property taxes and payments in lieu of taxes represent amounts for which there is an enforceable legal claim as of June 30, 2017, but which were levied to finance fiscal year 2018 operations. These amounts have been recorded as a deferred inflow of resources on both the government-wide statement of net position and the governmental fund financial statements. Unavailable revenue is reported only on the governmental funds balance sheet, and represents receivables which will not be collected within the available period. For the District unavailable revenue includes, but is not limited to, delinquent property taxes and intergovernmental grants. These amounts are deferred and recognized as an inflow of resources in the period the amounts become available.

For the District, see Note 12 for deferred inflows of resources related to the District's net pension liability. This deferred inflow of resources is only reported on the government-wide statement of net position.

<u>Expenses/Expenditures</u> - On the accrual basis of accounting, expenses are recognized at the time they are incurred. The entitlement value of donated commodities used during the year is reported in the statement of revenues, expenditures and changes in fund balances as an expenditure with a like amount reported as intergovernmental revenue.

The measurement focus of governmental fund accounting is on decreases in net financial resources (expenditures) rather than expenses. Expenditures are generally recognized in the accounting period in which the related fund liability is incurred, if measurable. Allocations of cost, such as depreciation and amortization, are not recognized in governmental funds.

E. Budgets

The District is required by State statute to adopt an annual appropriated cash basis budget for all funds, except agency funds. The specific timetable for fiscal year 2017 is as follows:

- 1. Prior to January 15, the Superintendent and Treasurer submit to the Board of Education a proposed operating budget for the fiscal year commencing the following July 1. The budget includes proposed expenditures and the means of financing for all funds. Public hearings are publicized and conducted to obtain taxpayers' comments. The purpose of this budget document is to reflect the need for existing (or increased) tax rates.
- 2. By no later than January 20, the Board-adopted budget is filed with the Morrow County Budget Commission for tax rate determination.

NOTES TO THE BASIC FINANCIAL STATEMENTS FOR THE FISCAL YEAR ENDED JUNE 30, 2017 (Continued)

NOTE 2 - SUMMARY OF SIGNIFICANT ACCOUNTING POLICIES - (Continued)

- 3. Prior to April 1, the Board of Education accepts, by formal resolution, the tax rates as determined by the Budget Commission and receives the Commission's certificate of estimated resources which states the projected revenue of each fund. Prior to July 1, the District must revise its budget so that total contemplated expenditures from any fund during the ensuing year will not exceed the amount stated in the certificate of estimated resources. The revised budget then serves as a basis for the appropriation measure. On or about July 1, the certificate of estimated resources is amended to include any unencumbered balances from the preceding year as reported by the District Treasurer. The certificate of estimated resources may be further amended during the year if projected increases or decreases in revenue are identified by the District Treasurer. The budget figures, as shown in the accompanying budgetary statement, reflect the amounts set forth in the original and final certificates of estimated resources issued for fiscal year 2017.
- 4. By July 1, the annual appropriation resolution is legally enacted by the Board of Education at the fund level of expenditures, which is the legal level of budgetary control. State statute permits a temporary appropriation to be effective until no later than October 1 of each year. Although the legal level of budgetary control was established at the fund level of expenditures, the District has elected to present the general fund budgetary statement comparison at the fund and function level. Resolution appropriations by fund must be within the estimated resources as certified by the County Budget Commission and the total of expenditures may not exceed the appropriation totals.
- 5. Any revisions that alter the total of any fund appropriation must be approved by the Board of Education.
- 6. Formal budgetary integration is employed as a management control device during the year for all funds consistent with the general obligation bond indenture and other statutory provisions. All funds completed the year within the amount of their legally authorized cash basis appropriation.
- 7. Appropriation amounts are as originally adopted, or as amended by the Board of Education through the year by supplemental appropriations, which either reallocated or increased the original appropriated amounts. All supplemental appropriations were legally enacted by the Board prior to June 30, 2017. The budget figures, as shown in the accompanying budgetary statement, reflect the original and final appropriation amounts including all amendments and modifications.
- 8. Unencumbered appropriations lapse at year end. Encumbered appropriations are carried forward to the succeeding fiscal year and need not be reappropriated. Expenditures may not legally exceed budgeted appropriations at the fund level.

F. Cash and Investments

To improve cash management, cash received by the District is pooled in a central bank account. Monies for all funds are maintained in this pool. Individual fund integrity is maintained through the District's records. Each fund's interest in the pool is presented as "equity in pooled cash and cash equivalents" on the basic financial statements.

Under existing Ohio statutes all investment earnings are assigned to the general fund unless statutorily required to be credited to a specific fund or the Board of Education has, by resolution, specified the funds to receive an allocation of interest. Interest revenue credited to the general fund during fiscal year 2017 amounted to \$6,037, which includes \$4,489 assigned from other funds.

NOTES TO THE BASIC FINANCIAL STATEMENTS FOR THE FISCAL YEAR ENDED JUNE 30, 2017 (Continued)

NOTE 2 - SUMMARY OF SIGNIFICANT ACCOUNTING POLICIES - (Continued)

For presentation on the basic financial statements, investments of the cash management pool with original maturities of three months or less at the time they are purchased by the District are considered to be cash equivalents.

G. Inventory

On government-wide and fund financial statements, purchased inventories are presented at the lower of cost or market and donated commodities are presented at their entitlement value. Inventories are recorded on a first-in, first-out basis and are expensed when used. Inventories are accounted for using the consumption method.

On the fund financial statements, reported material and supplies inventory is equally offset by a nonspendable fund balance in the governmental funds which indicates that it does not constitute available spendable resources even though it is a component of net current assets.

Inventory consists of expendable supplies held for consumption, donated food and purchased food.

H. Capital Assets

General capital assets generally result from expenditures in the governmental funds. These assets are reported in the governmental activities column of the government-wide statement of net position, but are not reported in the fund financial statements.

All capital assets are capitalized at cost (or estimated historical cost) and updated for additions and deductions during the year. Donated capital assets are recorded at their acquisition value as of the date received. The District maintains a capitalization threshold of \$5,000. Improvements are capitalized; the costs of normal maintenance and repairs that do not add to the value of the asset or materially extend an asset's life are not. The District does not possess infrastructure.

All reported capital assets except land are depreciated. Improvements are depreciated over the remaining useful lives of the related capital assets. Depreciation is computed using the straight-line method over the following useful lives:

	Governmental
	Activities
<u>Description</u>	Estimated Lives
Land improvements	20 years
Buildings and improvements	20 - 50 years
Furniture and equipment	5 - 20 years
Vehicles	6 - 15 years

NOTES TO THE BASIC FINANCIAL STATEMENTS FOR THE FISCAL YEAR ENDED JUNE 30, 2017 (Continued)

NOTE 2 - SUMMARY OF SIGNIFICANT ACCOUNTING POLICIES - (Continued)

I. Interfund Balances

On fund financial statements, receivables and payables resulting from short-term interfund loans are classified as "interfund loans receivables/payables". These amounts are eliminated in the governmental activities column on the statement of net position. Receivables and payables resulting from short-term interfund loans between governmental funds and agency funds are classified as "loans receivable/payable" on the statement of net position, balance sheet, and statement of fiduciary net position.

J. Compensated Absences

Compensated absences of the District consist of vacation leave and sick leave to the extent that payments to the employee for these absences are attributable to services already rendered and are not contingent on a specific event that is outside the control of the District and the employee.

In accordance with the provisions of GASB Statement No. 16, "Accounting for Compensated Absences", a liability for vacation leave is accrued if a) the employees' rights to payment are attributable to services already rendered; and b) it is probable that the employer will compensate the employees for the benefits through paid time off or other means, such as cash payment at termination or retirement. An accrual for earned sick leave is made to the extent that it is probable that the benefits will result in termination (severance) payments. A liability for sick leave is accrued using the vesting method; i.e., the liability is based on the sick leave accumulated at June 30, 2017, by those employees who are currently eligible to receive termination (severance) payments, as well as those employees expected to become eligible in the future. For purposes of establishing a liability for sick leave on employees expected to become eligible to retire in the future, all employees with at least ten years of service were considered expected to become eligible to retire in accordance with GASB Statement No.

The total liability for vacation and sick leave payments has been calculated using pay rates in effect at June 30, 2017 and reduced to the maximum payment allowed by labor contract and/or statute, plus any applicable additional salary related payments.

The entire compensated absence liability is reported on the government-wide financial statements.

For governmental fund financial statements, the current portion of unpaid compensated absences is the amount expected to be paid using expendable available resources. These amounts are recorded in the account "compensated absences payable" in the fund from which the employees who have accumulated unpaid leave are paid. The noncurrent portion of the liability is not reported.

K. Accrued Liabilities and Long-Term Obligations

All payables, accrued liabilities and long-term obligations are reported in the government-wide financial statements.

NOTES TO THE BASIC FINANCIAL STATEMENTS FOR THE FISCAL YEAR ENDED JUNE 30, 2017 (Continued)

NOTE 2 - SUMMARY OF SIGNIFICANT ACCOUNTING POLICIES - (Continued)

In general, governmental fund payables and accrued liabilities that, once incurred, are paid in a timely manner and in full from current financial resources are reported as obligations of the funds. However, compensated absences and claims and judgments that will be paid from governmental funds are reported as a liability in the fund financial statements only to the extent that they are due for payment during the current year. Bonds and loans are recognized as a liability on the fund financial statements when due.

L. Fund Balance

Fund balance is divided into five classifications based primarily on the extent to which the District is bound to observe constraints imposed upon the use of the resources in the governmental funds. The classifications are as follows:

<u>Nonspendable</u> - The nonspendable fund balance classification includes amounts that cannot be spent because they are not in spendable form or legally or contractually required to be maintained intact. The "not in spendable form" criterion includes items that are not expected to be converted to cash. It also includes the long-term amount of loans receivable.

<u>Restricted</u> - Fund balance is reported as restricted when constraints are placed on the use of resources that are either externally imposed by creditors (such as through debt covenants), grantors, contributors, or laws or regulations of other governments, or imposed by law through constitutional provisions or enabling legislation.

<u>Committed</u> - The committed fund balance classification includes amounts that can be used only for the specific purposes imposed by a formal action (resolution) of the District Board of Education (the highest level of decision making authority). Those committed amounts cannot be used for any other purpose unless the District Board of Education removes or changes the specified use by taking the same type of action (resolution) it employed to previously commit those amounts. Committed fund balance also incorporates contractual obligations to the extent that existing resources in the fund have been specifically committed for use in satisfying those contractual requirements.

<u>Assigned</u> - Amounts in the assigned fund balance classification are intended to be used by the District for specific purposes but do not meet the criteria to be classified as restricted nor committed. In governmental funds other than the general fund, assigned fund balance represents the remaining amount that is not restricted or committed. In the general fund, assigned amounts represent intended uses established by policies of the District Board of Education, which includes giving the Treasurer the authority to constrain monies for intended purposes.

<u>Unassigned</u> - Unassigned fund balance is the residual classification for the general fund and includes all spendable amounts not contained in the other classifications. In other governmental funds, the unassigned classification is only used to report a deficit fund balance resulting from overspending for specific purposes for which amounts had been restricted, committed, or assigned.

The District applies restricted resources first when expenditures are incurred for purposes for which restricted and unrestricted (committed, assigned, and unassigned) fund balance is available. Similarly, within unrestricted fund balance, committed amounts are reduced first followed by assigned, and then unassigned amounts when expenditures are incurred for purposes for which amounts in any of the unrestricted fund balance classifications could be used.

NOTES TO THE BASIC FINANCIAL STATEMENTS FOR THE FISCAL YEAR ENDED JUNE 30, 2017 (Continued)

NOTE 2 - SUMMARY OF SIGNIFICANT ACCOUNTING POLICIES - (Continued)

M. Net Position

Net position represents the difference between assets and deferred outflows of resources and liabilities and deferred inflows of resources. The net position component "net investment in capital assets," consists of capital assets, net of accumulated depreciation, reduced by the outstanding balances of any borrowing used for the acquisition, construction or improvement of those assets. Deferred outflows of resources and deferred inflows of resources that are attributable to the acquisition, construction or improvement of those assets or related debt also should be included in this component of net position. Net position is reported as restricted when there are limitations imposed on its use either through the enabling legislation adopted by the District or through external restrictions imposed by creditors, grantors or laws or regulations of other governments.

The District applies restricted resources first when an expense is incurred for purposes for which both restricted and unrestricted net position is available.

N. Prepayments

Certain payments to vendors reflect the costs applicable to future accounting periods and are recorded as prepaid items in both government-wide and fund financial statements. These items are reported as assets on the balance sheet using the consumption method. A current asset for the prepaid amounts is recorded at the time of the purchase and the expenditure/expense is reported in the year in which services are consumed.

O. Estimates

The preparation of the basic financial statements in conformity with GAAP requires management to make estimates and assumptions that affect the amounts reported in the basic financial statements and accompanying notes. Actual results may differ from those estimates.

P. Interfund Activity

Exchange transactions between funds are reported as revenues in the seller funds and as expenditures/expenses in the purchaser funds. Flows of cash or goods from one fund to another without a requirement for repayment are reported as interfund transfers. Interfund transfers are reported as other financing sources/uses in governmental funds. Repayments from funds responsible for particular expenditures/expenses to the funds that initially paid for them are not presented on the basic financial statements.

O. Unamortized Bond Premiums

Bond premiums are deferred and amortized over the term of the bonds using the straight-line method, which approximates the effective interest method. Bond premiums are presented as an addition to the face amount of the bonds.

On the government fund financial statements, issuance costs and bond premiums are recognized in the current period. A reconciliation between the bonds face value and the amount reported on the statement of net position is presented in Note 10.

NOTES TO THE BASIC FINANCIAL STATEMENTS FOR THE FISCAL YEAR ENDED JUNE 30, 2017 (Continued)

NOTE 2 - SUMMARY OF SIGNIFICANT ACCOUNTING POLICIES - (Continued)

R. Pensions

For purposes of measuring the net pension liability, deferred outflows of resources and deferred inflows of resources related to pensions, and pension expense, information about the fiduciary net position of the pension plans and additions to/deductions from their fiduciary net position have been determined on the same basis as they are reported by the pension systems. For this purpose, benefit payments (including refunds of employee contributions) are recognized when due and payable in accordance with the benefit terms. The pension systems report investments at fair value.

S. Extraordinary and Special Items

Extraordinary items are transactions or events that are both unusual in nature and infrequent in occurrence. Special items are transactions or events that are within the control of the Board of Education and that are either unusual in nature or infrequent in occurrence. During fiscal year 2017, the District had neither type of transaction.

NOTE 3 - ACCOUNTABILITY AND COMPLIANCE

A. Change in Accounting Principles

For fiscal year 2017, the District has implemented GASB Statement No. 77, "Tax Abatement Disclosures", GASB Statement No. 78, "Pensions Provided Through Certain Multiple-Employer Defined Benefit Pension Plans", GASB Statement No. 80, "Blending Requirements for Certain Component Units - An Amendment of GASB Statement No. 14" and GASB Statement No. 82, "Pension Issues - An Amendment of GASB Statements No. 67, No. 68 and No. 73".

GASB Statement No. 77 requires governments that enter into tax abatement agreements to disclose certain information about the agreement. GASB Statement No. 77 also requires disclosures related to tax abatement agreements that have been entered into by other governments that reduce the reporting government's tax revenues. The District did not have any material tax abatements to disclose.

GASB Statement No. 78 establishes accounting and financial reporting standards for defined benefit pensions provided to the employees of state or local governmental employers through a cost-sharing multiple-employer defined benefit pension plan (cost-sharing pension plan) that meets the criteria in paragraph 4 of Statement 68 and that (a) is not a state or local governmental pension plan, (b) is used to provide defined benefit pensions both to employees of state or local governmental employers and to employees of employers that are not state or local governmental employers, and (c) has no predominant state or local governmental employer (either individually or collectively with other state or local governmental employers that provide pensions through the pension plan). The implementation of GASB Statement No. 78 did not have an effect on the financial statements of the District.

GASB Statement No. 80 improves the financial reporting by clarifying the financial statement presentation requirements for certain component units. This Statement applies to component units that are organized as not-for-profit corporations in which the primary government is the sole corporate member. The implementation of GASB Statement No. 80 did not have an effect on the financial statements of the District.

NOTES TO THE BASIC FINANCIAL STATEMENTS FOR THE FISCAL YEAR ENDED JUNE 30, 2017 (Continued)

NOTE 3 - ACCOUNTABILITY AND COMPLIANCE - (Continued)

GASB Statement No. 82 addresses issues regarding (1) the presentation of payroll-related measures in required supplementary information, (2) the selection of assumptions and the treatment of deviations from the guidance in an Actuarial Standard of Practice for financial reporting purposes, and (3) the classification of payments made by employers to satisfy employee (plan member) contribution requirements. The implementation of GASB Statement No. 82 did not have an effect on the financial statements of the District.

B. Deficit Fund Balances

Fund balances at June 30, 2017 included the following individual fund deficits:

Nonmajor funds	Deficit
Food Service	\$ 66,715
Miscellaneous Federal Grants	16,338

The general fund is liable for any deficit in these funds and provides transfers when cash is required, not when accruals occur. The deficit fund balances resulted from adjustments for accrued liabilities.

NOTE 4 - DEPOSITS AND INVESTMENTS

State statutes classify monies held by the District into three categories.

Active deposits are public deposits necessary to meet current demands on the treasury. Such monies must be maintained either as cash in the District treasury, in commercial accounts payable or withdrawable on demand, including negotiable order of withdrawal (NOW) accounts, or in money market deposit accounts.

Inactive deposits are public deposits that the Board of Education has identified as not required for use within the current five year period of designation of depositories. Inactive deposits must either be evidenced by certificates of deposit maturing not later than the end of the current period of designation of depositories, or by savings or deposit accounts including, but not limited to, passbook accounts.

Interim deposits are deposits of interim monies. Interim monies are those monies which are not needed for immediate use, but which will be needed before the end of the current period of designation of depositories. Interim deposits must be evidenced by time certificates of deposit maturing not more than one year from the date of deposit or by savings or deposit accounts including passbook accounts.

Interim monies may be deposited or invested in the following securities:

- 1. United States Treasury Notes, Bills, Bonds, or any other obligation or security issued by the United States Treasury or any other obligation guaranteed as to principal and interest by the United States;
- 2. Bonds, notes, debentures, or any other obligations or securities issued by any federal government agency or instrumentality, including, but not limited to, the Federal National Mortgage Association, Federal Home Loan Bank, Federal Farm Credit Bank, Federal Home Loan Mortgage Corporation, Government National Mortgage Association, and Student Loan Marketing Association. All federal agency securities shall be direct issuances of federal government agencies or instrumentalities;

NOTES TO THE BASIC FINANCIAL STATEMENTS FOR THE FISCAL YEAR ENDED JUNE 30, 2017 (Continued)

NOTE 4 - DEPOSITS AND INVESTMENTS - (Continued)

- 3. Written repurchase agreements in the securities listed above provided that the market value of the securities subject to the repurchase agreement must exceed the principal value of the agreement by at least two percent and be marked to market daily, and that the term of the agreement must not exceed thirty days;
- 4. Bonds and other obligations of the State of Ohio;
- 5. No-load money market mutual funds consisting exclusively of obligations described in items (1) and (2) above and repurchase agreements secured by such obligations, provided that investments in securities described in this division are made only through eligible institutions.
- 6. The State Treasury Asset Reserve of Ohio investment pool (STAR Ohio);
- 7. Certain banker's acceptance and commercial paper notes for a period not to exceed one hundred eighty days from the purchase date in an amount not to exceed twenty-five percent of the interim monies available for investment at any one time; and,
- 8. Under limited circumstances, corporate debt interests rated in either of the two highest classifications by at least two nationally recognized rating agencies.

Protection of the District's deposits is provided by the Federal Deposit Insurance Corporation (FDIC), by eligible securities pledged by the financial institution as security for repayment, by surety company bonds deposited with the Treasurer by the financial institution or by a single collateral pool established by the financial institution to secure the repayment of all public monies deposited with the institution.

Investments in stripped principal or interest obligations, reverse repurchase agreements and derivatives are prohibited. The issuance of taxable notes for the purpose of arbitrage, the use of leverage and short selling are also prohibited. An investment must mature within five years from the date of purchase unless matched to a specific obligation or debt of the District, and must be purchased with the expectation that it will be held to maturity. Investments may only be made through specified dealers and institutions. Payment for investments may be made only upon delivery of the securities representing the investments to the Treasurer or, if the securities are not represented by a certificate, upon receipt of confirmation of transfer from the custodian.

A. Deposits with Financial Institutions

At June 30, 2017, the carrying amount of all District deposits was \$2,463,080. Based on the criteria described in GASB Statement No. 40, "Deposits and Investment Risk Disclosures", as of June 30, 2017, \$2,374,618 of the District's bank balance of \$2,624,618 was exposed to custodial credit risk as discussed below, while \$250,000 was covered by the FDIC.

NOTES TO THE BASIC FINANCIAL STATEMENTS FOR THE FISCAL YEAR ENDED JUNE 30, 2017 (Continued)

NOTE 4 - DEPOSITS AND INVESTMENTS - (Continued)

Custodial credit risk is the risk that, in the event of bank failure, the District's deposits may not be returned. All deposits are collateralized with eligible securities in amounts equal to at least 105% of the carrying value of the deposits. Such collateral, as permitted by the Ohio Revised Code, is held in single financial institution collateral pools at Federal Reserve Banks, or at member banks of the federal reserve system, in the name of the respective depository bank and pledged as a pool of collateral against all of the public deposits it holds or as specific collateral held at the Federal Reserve Bank in the name of the District. The District has no deposit policy for custodial credit risk beyond the requirements of State statute. Although the securities were held by the pledging institutions' trust department and all statutory requirements for the deposit of money had been followed, noncompliance with federal requirements could potentially subject the District to a successful claim by the FDIC.

B. Reconciliation of Cash and Investments to the Statement of Net Position

The following is a reconciliation of cash and investments as reported in the note above to cash and investments as reported on the statement of net position as of June 30, 2017:

Cash and investments per note		
Carrying amount of deposits	\$	2,463,080
Total	\$	2,463,080
Cash and investments per statement of net position	<u>n</u>	
Governmental activities	\$	1,661,346
Private-purpose trust funds		771,433
Agency funds		30,301
Total	\$	2,463,080

NOTE 5 - INTERFUND TRANSACTIONS

A. Interfund loans receivable/payable consisted of the following at June 30, 2017, as reported on the fund statements:

Receivable fund	Payable fund	_ <u>A</u>	mount
General fund	Nonmajor governmental fund	\$	81,350

The primary purpose of the interfund balances is to cover costs in specific funds where revenues were not received by June 30. These interfund balances will be repaid once the anticipated revenues are received.

Interfund loans between governmental funds are eliminated for reporting in the statement of net position.

NOTES TO THE BASIC FINANCIAL STATEMENTS FOR THE FISCAL YEAR ENDED JUNE 30, 2017 (Continued)

NOTE 5 - INTERFUND TRANSACTIONS – (Continued)

B. Loans between governmental funds and the agency fund are reported as "loans receivable/payable" on the financial statements. The District had the following loan outstanding at fiscal year-end:

<u>Loan from</u>	Loan to	Amount		
General fund	Agency fund	\$ 865		

This loan is expected to be repaid in the subsequent year as resources become available in the agency fund.

NOTE 6 - PROPERTY TAXES

Property taxes are levied and assessed on a calendar year basis while the District fiscal year runs from July through June. First half tax collections are received by the District in the second half of the fiscal year. Second half tax distributions occur in the first half of the following fiscal year.

Property taxes include amounts levied against all real property and public utility property. Real property tax revenues received in calendar year 2017 represent the collection of calendar year 2016 taxes. Real property taxes received in calendar year 2017 were levied after April 1, 2016, on the assessed values as of January 1, 2016, the lien date. Assessed values for real property taxes are established by State statute at 35 percent of appraised market value. Real property taxes are payable annually or semiannually. If paid annually, payment is due December 31; if paid semiannually, the first payment is due December 31, with the remainder payable by June 20. Under certain circumstances, State statute permits alternate payment dates to be established. Public utility property tax revenues received in calendar year 2017 represent the collection of calendar year 2016 taxes. Public utility real and personal property taxes received in calendar year 2017 became a lien on December 31, 2015, were levied after April 1, 2016, and are collected with real property taxes. Public utility real property is assessed at 35 percent of true value; public utility tangible personal property is currently assessed at varying percentages of true value.

The District receives property taxes from Morrow and Marion Counties. The County Auditors periodically advances to the District its portion of the taxes collected. Second-half real property tax payments collected by the County by June 30, 2017, are available to finance fiscal year 2017 operations. The amount available as an advance at June 30, 2017 was \$577,835 in the general fund, \$40,050 in the bond retirement fund, and \$24,598 in the permanent improvement fund (a nonmajor governmental fund). This amount is recorded as revenue. The amount available for advance at June 30, 2016 was \$602,940 in the general fund and \$74,310 in the bond retirement fund. The amount of second-half real property taxes available for advance at fiscal year-end can vary based on the date the tax bills are sent.

Accrued property taxes receivable includes real property, public utility property and delinquent tangible personal property taxes which are measurable as of June 30, 2017 and for which there is an enforceable legal claim. Although total property tax collections for the next fiscal year are measurable, only the amount of real property taxes available as an advance at June 30 was levied to finance current fiscal year operations and is reported as revenue at fiscal year-end. The portion of the receivable not levied to finance current fiscal year operations is offset by a credit to deferred inflows.

On the accrual basis of accounting, collectible delinquent property taxes have been recorded as a receivable and revenue, while on a modified accrual basis of accounting the revenue has been reported as a deferred inflow.

NOTES TO THE BASIC FINANCIAL STATEMENTS FOR THE FISCAL YEAR ENDED JUNE 30, 2017 (Continued)

NOTE 6 - PROPERTY TAXES (Continued)

The assessed values upon which the fiscal year 2017 taxes were collected are:

	2016 Seco	ond	2017 First		
	Half Collec	tions	Half Collections	ons	
	Amount	Percent	<u>Amount</u> <u>Per</u>	cent	
Agricultural/residential					
and other real estate	\$ 132,222,500	95.61	\$ 136,797,830 9	5.35	
Public utility personal	6,069,420	4.39	6,666,390	4.65	
Total	\$ 138,291,920	100.00	<u>\$ 143,464,220</u> <u>10</u>	00.00	
Tax rate per \$1,000 of assessed valuation					
Operations	\$29.65		\$26.10		
Permanent Improvement	-		1.00		
Bonded Debt	2.55		1.55		

NOTE 7 - RECEIVABLES

Receivables at June 30, 2017 consisted of property taxes, income taxes, payment in lieu of taxes, accounts, intergovernmental grants and entitlements, and loans. All receivables are considered collectible in full due to the ability to foreclose for the nonpayment of taxes, the stable condition of State programs and the current year guarantee of federal funds.

A summary of the principal items of receivables reported on the statement of net position follows:

Governmental activities:

Property taxes	\$ 3,110,014
Income taxes	379,527
Accounts	878
Intergovernmental	157,007
Loans	865
Total	\$ 3,648,291

Receivables have been disaggregated on the face of the basic financial statements. All receivables are expected to be collected within the subsequent year.

NOTES TO THE BASIC FINANCIAL STATEMENTS FOR THE FISCAL YEAR ENDED JUNE 30, 2017 (Continued)

NOTE 8 - CAPITAL ASSETS

Capital asset activity for the fiscal year ended June 30, 2017, was as follows:

	Balance	Additions	Balance 06/30/17	
Governmental activities:			Deductions	
Capital assets, not being depreciated:				
Land	\$ 279,100	\$ -	\$ -	\$ 279,100
Total capital assets, not being depreciated	279,100			279,100
Capital assets, being depreciated:				
Land improvements	2,332,106	19,950	-	2,352,056
Buildings and improvements	36,597,473	-	-	36,597,473
Furniture and equipment	923,713	41,290	-	965,003
Vehicles	1,152,278	83,045		1,235,323
Total capital assets, being depreciated	41,005,570	144,285		41,149,855
Less: accumulated depreciation:				
Land improvements	(1,708,830)	(103,795)	-	(1,812,625)
Buildings and improvements	(17,234,237)	(1,059,203)	-	(18,293,440)
Furniture and equipment	(590,260)	(55,261)	-	(645,521)
Vehicles	(946,879)	(45,236)		(992,115)
Total accumulated depreciation	(20,480,206)	(1,263,495)		(21,743,701)
Governmental activities capital assets, net	\$ 20,804,464	\$ (1,119,210)	\$ -	\$ 19,685,254

Depreciation expense was charged to governmental functions as follows:

<u>Instruction</u> :	
Regular	\$ 982,267
Special	37,183
Vocational	29,732
Support services:	
Pupil	1,201
Instructional staff	41,503
Administration	26,880
Fiscal	676
Operations and maintenance	14,629
Pupil transportation	47,374
Extracurricular activities	7,302
Food service operation	 74,748
Total depreciation expense	\$ 1,263,495

NOTES TO THE BASIC FINANCIAL STATEMENTS FOR THE FISCAL YEAR ENDED JUNE 30, 2017 (Continued)

NOTE 9 - CAPITAL LEASES - LESSEE DISCLOSURE

During a prior fiscal year, the District entered into two capitalized leases for computer equipment and two school buses. These lease agreements meet the criteria of capital leases. A capital lease generally is one which transfers benefits and risks of ownership to the lessee. Capital lease payments have been reclassified and are reflected as debt service expenditures in the financial statements for the governmental funds. These expenditures are reported as function expenditures on the budgetary statement.

Capital assets consisting of computer equipment have been capitalized in the amount of \$128,532; this amount represents the present value of the minimum lease payments at the time of acquisition. Accumulated depreciation as of June 30, 2017 was \$38,560, leaving a current book value of \$89,972. Principal payments in fiscal year 2017 totaled \$49,759 and were paid by the general fund. A portion of the computer equipment lease (\$24,038) was not capitalized as the individual assets did not meet the District's capitalization threshold. The liability of the capitalized portion of the leased computer equipment at June 30, 2017 was \$42,838.

The following is a schedule of the future long-term minimum lease payments required under the capital lease obligations and the present value of the future minimum lease payments as of June 30, 2017:

Fiscal Year Ending June 30,	Amount			
2018	\$	51,963		
Total minimum lease payments		51,963		
Less: amount representing interest		(1,114)		
Total	\$	50,849		

Capital assets consisting of two school buses have been capitalized in the amount of \$167,678; this amount represents the present value of the minimum lease payments at the time of acquisition. Accumulated depreciation as of June 30, 2017 was \$31,440 leaving a current book value of \$136,238. Principal payments in fiscal year 2017 totaled \$31,748 and were paid by the general fund.

The following is a schedule of the future long-term minimum lease payments required under the capital lease obligations and the present value of the future minimum lease payments as of June 30, 2017:

Fiscal Year Ending June 30,	 Amount
2018	\$ 35,154
2019	35,154
2020	35,154
Total minimum lease payments	105,462
Less: amount representing interest	(4,332)
Total	\$ 101,130

NOTES TO THE BASIC FINANCIAL STATEMENTS FOR THE FISCAL YEAR ENDED JUNE 30, 2017 (Continued)

NOTE 10 - LONG-TERM OBLIGATIONS

A. Summary of Long-Term Obligations

During fiscal year 2017, the following changes occurred in governmental activities long-term obligations.

	Interest Rate	_	Balance 06/30/16		Additions		Reductions		Balance 06/30/17	amounts Due in One Year
Governmental activities: G.O. Bond - Auditorium										
Capital appreciation bonds Accreted interest		\$	11,841 39,882	\$	3,277	\$	(11,841) (43,159)	\$	-	\$ -
G.O. Bond - Series 2014 Refundin Current interest	1.50-3.00%		2,890,000		<u>-</u>		(180,000)		2,710,000	 250,000
Total general obligation bonds payable			2,941,723		3,277		(235,000)		2,710,000	250,000
Capital Leases		-	2,941,723	_	3,211		(233,000)		2,710,000	 230,000
Computer capital lease Bus capital lease			100,608 132,878		- -		(49,759) (31,748)		50,849 101,130	 50,849 32,568
Total capital lease obligation			233,486				(81,507)		151,979	 83,417
Other long-term obligations: Energy conservation bond Net pension liability Compensated absences	2.75%		925,000 14,445,929 674,888		4,457,907 101,051		(65,000) - (64,879)	1	860,000 18,903,836 711,060	70,000 - 53,897
Total other long-term obligations			16,045,817	_	4,558,958	_	(129,879)		20,474,896	 123,897
Total governmental activities		\$	19,221,026	\$, ,	\$	(446,386)	2	23,336,875	\$ 457,314
					•		nium on bonds of net position	\$ 2	71,374 23,408,249	

Net Pension Liability: See Note 12 for details.

<u>Capital Lease Obligations:</u> See Note 9 for details.

<u>Compensated Absences</u>: Compensated absences will be paid from the fund from which the employee is paid which, for the District, is primarily the general fund and the food service fund (a nonmajor governmental fund).

NOTES TO THE BASIC FINANCIAL STATEMENTS FOR THE FISCAL YEAR ENDED JUNE 30, 2017 (Continued)

NOTE 10 - LONG-TERM OBLIGATIONS - (Continued)

B. General Obligation Bonds

Auditorium Bonds

On June 17, 2003, the District issued \$1,165,000 in general obligation bonds (Series 2003, School Facilities Improvement Bonds), which represent the locally funded initiative to build an auditorium. The source of payment is derived from a current .87 mil bonded debt tax levy.

This issue is comprised of both current interest bonds, par value \$1,125,000 and capital appreciation bonds, par value \$40,000. The interest rate on the current interest bonds is 11.768%. The capital appreciation bonds mature each December 1, 2014, (effective interest 13.26%), December 1, 2015 (effective interest 13.15%), and December 1, 2016 (effective interest 13.07%) at a redemption price equal to 100% of the principal, plus accrued interest to the redemption date. The accreted value at maturity for the capital appreciation bonds is \$165,000.

Series 2014 Refunding Bonds

On May 28, 2014, the District issued general obligation bonds to currently refund the current interest bonds outstanding of the Series 2003 general obligation bonds and the auditorium bonds.

At June 30, 2014, the refunding issue is comprised of current interest bonds, par value \$3,080,000. The interest rate on the current interest bonds ranges from 1.50-3.00%. Interest payments on the current interest bonds are due June 1 and December 1 each year. The final maturity state on the issue is December 1, 2026.

This current refunding was undertaken to reduce total debt service payments over the next 12 years by \$445,917 and resulted in an economic gain of \$392,768.

The following is a summary of the future annual requirements to maturity for general obligation bonds:

Fiscal Year		Current Interest Bonds						
Ending June 30,]	Principal		Interest		Total		
2018	\$	250,000	\$	66,225	\$	316,225		
2019		260,000		61,750		321,750		
2020		265,000		56,500		321,500		
2021		275,000		51,100		326,100		
2022		290,000		44,725		334,725		
2023 - 2027		1,370,000		90,600		1,460,600		
Total	\$	2,710,000	\$	370,900	\$	3,080,900		

NOTES TO THE BASIC FINANCIAL STATEMENTS FOR THE FISCAL YEAR ENDED JUNE 30, 2017 (Continued)

NOTE 10 - LONG-TERM OBLIGATIONS - (Continued)

C. Energy Conservation Bonds

On July 2, 2013, the District issued \$1,076,165 in energy conservation bonds for energy improvements to all existing buildings. The bonds bear an interest rate of 2.75%. The bonds were issued for a 15 year period, with final maturity on December 1, 2027. The bonds are being retired from the bond retirement fund.

The following is a summary of the future annual requirements to maturity for energy conservation bonds:

Fiscal Year	Energy Conservation Bonds						
Ending June 30,	Principal		I	nterest	Total		
2018	\$	70,000	\$	22,688	\$	92,688	
2019		70,000		20,762		90,762	
2020		70,000		18,838		88,838	
2021		75,000		16,844		91,844	
2022		75,000		14,781		89,781	
2023 - 2027		410,000		40,974		450,974	
2028		90,000		1,238		91,238	
Total	\$	860,000	\$	136,125	\$	996,125	

D. Legal Debt Margin

The Ohio Revised Code provides that voted net general obligation debt of the District shall never exceed 9% of the total assessed valuation of the District. The code further provides that unvoted indebtedness shall not exceed 1/10 of 1% of the property valuation of the District. The code additionally states that unvoted indebtedness related to energy conservation debt shall not exceed 9/10 of 1% of the property valuation of the District. The assessed valuation used in determining the District's legal debt margin has been modified by House Bill 530 which became effective March 30, 2006. In accordance with House Bill 530, the assessed valuation used in the District's legal debt margin calculation excluded tangible personal property used in business, telephone or telegraph property, interexchange telecommunications company property, and personal property owned or leased by a railroad company and used in railroad operations. The effects of these debt limitations at June 30, 2017, are a voted debt margin of \$10,760,299 (including available funds of \$558,519) and an unvoted debt margin of \$143,464.

NOTES TO THE BASIC FINANCIAL STATEMENTS FOR THE FISCAL YEAR ENDED JUNE 30, 2017 (Continued)

NOTE 11 - RISK MANAGEMENT

A. Property and Liability

The District is exposed to various risks of loss related to torts; theft of, damage to, and destruction of assets; errors and omissions; injuries to employees; and natural disasters. During fiscal 2017, the District participated in the Ohio Casualty's Liability, Fleet and Property Insurance Program (see Note 2.A.). The program provides coverage for the group through excess liability for \$250,000,000. The following is the District's insurance coverage obtained through the group purchasing program:

Total policy coverage - includes the following:	
Blanket Building and Personal Property limit (\$1,000 deductible)	
Equipment Breakdown (\$1,000 deductible)	\$46,298,977
Inland Marine (\$500 deductible)	\$200,000
Auto Liability & Uninsured/underinsured motorist	\$1,000,000
Medical payments	\$15,000
Public Employee Dishonesty (\$500 deductible)	\$50,000
General school district liability	\$2,000,000
Per occurrence	\$1,000,000
Umbrella Coverage	\$1,000,000
Per occurrence	\$1,000,000

Settled claims have not exceeded this commercial coverage in any of the past three years. There has not been a significant reduction in insurance coverage from the prior year.

B. OSBA Workers' Compensation Group Rating Plan

For fiscal year 2017, the District participated in the Ohio School Boards Association Workers' Compensation Group Rating Plan (GRP), an insurance purchasing pool (Note 2.A.). The intent of the GRP is to achieve the benefit of a reduced premium for the District by virtue of its grouping and representation with other participants in the GRP. The workers' compensation experience of the participating school districts is calculated as one experience and a common premium rate is applied to all school districts in the GRP. Each participant pays its workers' compensation premium to the state based on the rate for the GRP rather than its individual rate. Total savings are then calculated and each participant's individual performance is compared to the overall savings percentage of the GRP.

NOTES TO THE BASIC FINANCIAL STATEMENTS FOR THE FISCAL YEAR ENDED JUNE 30, 2017 (Continued)

NOTE 11 - RISK MANAGEMENT - (Continued)

C. Group Health and Dental Insurance

The District offers group life insurance and accidental death and dismemberment insurance to all employees through United Health Specialties Life Insurance Company. The District offers employee group medical/surgical benefits through United Healthcare. Depending upon the plan chosen, the employees share a portion of the cost of the monthly premium with the Board. The premium varies with employee depending on the terms of the union contract. Dental insurance is offered by the District to all employees through United Healthcare Insurance Company. Vision insurance is offered by the District through Eyemed. Regardless of the plan utilized by the employees, all group benefit plans are traditionally funded, and the District does not retain any risk of loss.

Post employment health care is provided to plan participants or their beneficiaries through the respective retirement systems discussed in Note 13. As such, no funding provisions are required by the District.

NOTE 12 - DEFINED BENEFIT PENSION PLANS

Net Pension Liability

The net pension liability reported on the statement of net position represents a liability to employees for pensions. Pensions are a component of exchange transactions—between an employer and its employees—of salaries and benefits for employee services. Pensions are provided to an employee—on a deferred-payment basis—as part of the total compensation package offered by an employer for employee services each financial period. The obligation to sacrifice resources for pensions is a present obligation because it was created as a result of employment exchanges that already have occurred.

The net pension liability represents the District's proportionate share of each pension plan's collective actuarial present value of projected benefit payments attributable to past periods of service, net of each pension plan's fiduciary net position. The net pension liability calculation is dependent on critical long-term variables, including estimated average life expectancies, earnings on investments, cost of living adjustments and others. While these estimates use the best information available, unknowable future events require adjusting this estimate annually.

The Ohio Revised Code limits the District's obligation for this liability to annually required payments. The District cannot control benefit terms or the manner in which pensions are financed; however, the District does receive the benefit of employees' services in exchange for compensation including pension.

GASB 68 assumes the liability is solely the obligation of the employer, because (1) they benefit from employee services; and (2) State statute requires all funding to come from these employers. All contributions to date have come solely from these employers (which also includes costs paid in the form of withholdings from employees). State statute requires the pension plans to amortize unfunded liabilities within 30 years. If the amortization period exceeds 30 years, each pension plan's board must propose corrective action to the State legislature. Any resulting legislative change to benefits or funding could significantly affect the net pension liability. Resulting adjustments to the net pension liability would be effective when the changes are legally enforceable.

NOTES TO THE BASIC FINANCIAL STATEMENTS FOR THE FISCAL YEAR ENDED JUNE 30, 2017 (Continued)

NOTE 12 - DEFINED BENEFIT PENSION PLANS - (Continued)

The proportionate share of each plan's unfunded benefits is presented as a long-term *net pension liability* on the accrual basis of accounting. Any liability for the contractually-required pension contribution outstanding at the end of the year is included in *pension and postemployment benefits payable* on both the accrual and modified accrual bases of accounting.

Plan Description - School Employees Retirement System (SERS)

Plan Description – District non-teaching employees participate in SERS, a cost-sharing multiple-employer defined benefit pension plan administered by SERS. SERS provides retirement, disability and survivor benefits, annual cost-of-living adjustments, and death benefits to plan members and beneficiaries. Authority to establish and amend benefits is provided by Ohio Revised Code Chapter 3309. SERS issues a publicly available, stand-alone financial report that includes financial statements, required supplementary information and detailed information about SERS' fiduciary net position. That report can be obtained by visiting the SERS website at www.ohsers.org under Employers/Audit Resources.

Age and service requirements for retirement are as follows:

	Eligible to Retire on or before August 1, 2017 *	Eligible to Retire after August 1, 2017			
Full Benefits	Any age with 30 years of service credit	Age 67 with 10 years of service credit; or Age 57 with 30 years of service credit			
Actuarially Reduced Benefits	Age 60 with 5 years of service credit Age 55 with 25 years of service credit	Age 62 with 10 years of service credit; or Age 60 with 25 years of service credit			

^{*} Members with 25 years of service credit as of August 1, 2017, will be included in this plan.

Annual retirement benefits are calculated based on final average salary multiplied by a percentage that varies based on year of service; 2.2 percent for the first thirty years of service and 2.5 percent for years of service credit over 30. Final average salary is the average of the highest three years of salary.

One year after an effective benefit date, a benefit recipient is entitled to a three percent cost-of-living adjustment (COLA). This same COLA is added each year to the base benefit amount on the anniversary date of the benefit.

Funding Policy – Plan members are required to contribute 10 percent of their annual covered salary and the District is required to contribute 14 percent of annual covered payroll. The contribution requirements of plan members and employers are established and may be amended by the SERS' Retirement Board up to statutory maximum amounts of 10 percent for plan members and 14 percent for employers. The Retirement Board, acting with the advice of the actuary, allocates the employer contribution rate among four of the System's funds (Pension Trust Fund, Death Benefit Fund, Medicare B Fund, and Health Care Fund). For the fiscal year ended June 30, 2017, the entire 14 percent was allocated to pension, death benefits, and Medicare B and no portion of the employer contribution rate was allocated to the Health Care Fund.

The District's contractually required contribution to SERS was \$192,122 for fiscal year 2017. Of this amount, \$10,049 is reported as pension and postemployment benefits payable.

NOTES TO THE BASIC FINANCIAL STATEMENTS FOR THE FISCAL YEAR ENDED JUNE 30, 2017 (Continued)

NOTE 12 - DEFINED BENEFIT PENSION PLANS - (Continued)

Plan Description - State Teachers Retirement System (STRS)

Plan Description – District licensed teachers and other faculty members participate in STRS Ohio, a cost-sharing multiple-employer public employee retirement system administered by STRS. STRS provides retirement and disability benefits to members and death and survivor benefits to beneficiaries. STRS issues a stand-alone financial report that includes financial statements, required supplementary information and detailed information about STRS' fiduciary net position. That report can be obtained by writing to STRS, 275 E. Broad St., Columbus, OH 43215-3771, by calling (888) 227-7877, or by visiting the STRS Web site at www.strsoh.org.

New members have a choice of three retirement plans; a Defined Benefit (DB) Plan, a Defined Contribution (DC) Plan and a Combined Plan. Benefits are established by Ohio Revised Code Chapter 3307. The DB plan offers an annual retirement allowance based on final average salary multiplied by a percentage that varies based on years of service. Effective August 1, 2015, the calculation will be 2.2 percent of final average salary for the five highest years of earnings multiplied by all years of service. With certain exceptions, the basic benefit is increased each year by two percent of the original base benefit. For members retiring August 1, 2013, or later, the first two percent is paid on the fifth anniversary of the retirement benefit. Members are eligible to retire at age 60 with five years of qualifying service credit, or age 55 with 25 years of service, or 30 years of service regardless of age. Age and service requirements for retirement will increase effective August 1, 2015, and will continue to increase periodically until they reach age 60 with 35 years of service or age 65 with five years of service on August 1, 2026.

The DC Plan allows members to place all their member contributions and 9.5 percent of the 14 percent employer contributions into an investment account. Investment allocation decisions are determined by the member. The remaining 4.5 percent of the 14 percent employer rate is allocated to the defined benefit unfunded liability. A member is eligible to receive a retirement benefit at age 50 and termination of employment. The member may elect to receive a lifetime monthly annuity or a lump sum withdrawal.

The Combined Plan offers features of both the DB Plan and the DC Plan. In the Combined Plan, member contributions are allocated among investment choices by the member, and employer contributions are used to fund the defined benefit payment at a reduced level from the regular DB Plan. The defined benefit portion of the Combined Plan payment is payable to a member on or after age 60 with five years of services. The defined contribution portion of the account may be taken as a lump sum payment or converted to a lifetime monthly annuity at age 50.

New members who choose the DC plan or Combined Plan will have another opportunity to reselect a permanent plan during their fifth year of membership. Members may remain in the same plan or transfer to another STRS plan. The optional annuitization of a member's defined contribution account or the defined contribution portion of a member's Combined Plan account to a lifetime benefit results in STRS bearing the risk of investment gain or loss on the account. STRS has therefore included all three plan options as one defined benefit plan for GASB 68 reporting purposes.

A DB or Combined Plan member with five or more years of credited service who is determined to be disabled may qualify for a disability benefit. Eligible survivors of members who die before service retirement may qualify for monthly benefits. New members on or after July 1, 2013, must have at least ten years of qualifying service credit that apply for disability benefits. Members in the DC Plan who become disabled are entitled only to their account balance. If a member of the DC Plan dies before retirement benefits begin, the member's designated beneficiary is entitled to receive the member's account balance.

NOTES TO THE BASIC FINANCIAL STATEMENTS FOR THE FISCAL YEAR ENDED JUNE 30, 2017 (Continued)

NOTE 12 - DEFINED BENEFIT PENSION PLANS - (Continued)

Funding Policy – Employer and member contribution rates are established by the State Teachers Retirement Board and limited by Chapter 3307 of the Ohio Revised Code. For the fiscal year ended June 30, 2017, plan members were required to contribute 14 percent of their annual covered salary. The District was required to contribute 14 percent; the entire 14 percent was the portion used to fund pension obligations. The fiscal year 2017 contribution rates were equal to the statutory maximum rates.

The District's contractually required contribution to STRS was \$688,177 for fiscal year 2017. Of this amount, \$119,408 is reported as pension and postemployment benefits payable.

Pension Liabilities, Pension Expense, and Deferred Outflows of Resources and Deferred Inflows of Resources Related to Pensions

The net pension liability was measured as of June 30, 2016, and the total pension liability used to calculate the net pension liability was determined by an actuarial valuation as of that date. The District's proportion of the net pension liability was based on the District's share of contributions to the pension plan relative to the contributions of all participating entities. Following is information related to the proportionate share and pension expense:

		SERS		STRS	 Total
Proportion of the net pension					
liability prior measurement date	0	.04416790%		0.04315097%	
Proportion of the net pension					
liability current measurement date	0.04696570%			0.04620552%	
Change in proportionate share	0.00279780%		0.00305455%		
Proportionate share of the net					
pension liability	\$	3,437,456	\$	15,466,380	\$ 18,903,836
Pension expense	\$	461,333	\$	1,391,649	\$ 1,852,982

At June 30, 2017, the District reported deferred outflows of resources and deferred inflows of resources related to pensions from the following sources:

	SERS	STRS	Total
Deferred outflows of resources			
Differences between expected and			
actual experience	\$ 46,363	\$ 624,917	\$ 671,280
Net difference between projected and			
actual earnings on pension plan investments	283,541	1,284,124	1,567,665
Changes of assumptions	229,469	-	229,469
Difference between School District contributions			
and proportionate share of contributions/			
change in proportionate share	154,834	875,577	1,030,411
School District contributions subsequent to the			
measurement date	 192,122	688,177	 880,299
Total deferred outflows of resources	\$ 906,329	\$ 3,472,795	\$ 4,379,124

NOTES TO THE BASIC FINANCIAL STATEMENTS FOR THE FISCAL YEAR ENDED JUNE 30, 2017 (Continued)

NOTE 12 - DEFINED BENEFIT PENSION PLANS - (Continued)

\$880,299 reported as deferred outflows of resources related to pension resulting from District contributions subsequent to the measurement date will be recognized as a reduction of the net pension liability in the year ending June 30, 2018. Other amounts reported as deferred outflows of resources and deferred inflows of resources related to pension will be recognized in pension expense as follows:

	SERS	STRS		Total
Fiscal Year Ending June 30:				
		_		
2018	\$ 202,520	\$	534,153	\$ 736,673
2019	202,316		534,153	736,469
2020	227,866		1,026,907	1,254,773
2021	81,505		689,405	770,910
Total	\$ 714,207	\$	2,784,618	\$ 3,498,825

Actuarial Assumptions - SERS

SERS' total pension liability was determined by their actuaries in accordance with GASB Statement No. 67, as part of their annual actuarial valuation for each defined benefit retirement plan. Actuarial valuations of an ongoing plan involve estimates of the value of reported amounts (e.g., salaries, credited service) and assumptions about the probability of occurrence of events far into the future (e.g., mortality, disabilities, retirements, employment termination). Actuarially determined amounts are subject to continual review and potential modifications, as actual results are compared with past expectations and new estimates are made about the future.

Projections of benefits for financial reporting purposes are based on the substantive plan (the plan as understood by the employers and plan members) and include the types of benefits provided at the time of each valuation and the historical pattern of sharing benefit costs between the employers and plan members to that point. The projection of benefits for financial reporting purposes does not explicitly incorporate the potential effects of legal or contractual funding limitations.

Actuarial calculations reflect a long-term perspective. For a newly hired employee, actuarial calculations will take into account the employee's entire career with the employer and also take into consideration the benefits, if any, paid to the employee after termination of employment until the death of the employee and any applicable contingent annuitant. In many cases actuarial calculations reflect several decades of service with the employer and the payment of benefits after termination.

Key methods and assumptions used in calculating the total pension liability in the latest actuarial valuation, prepared as of June 30, 2016, are presented below:

Wage Inflation 3.00 percent

Future Salary Increases, including inflation 3.50 percent to 18.20 percent

COLA or Ad Hoc COLA 3 percent

Investment Rate of Return 7.50 percent net of investments expense, including inflation

Actuarial Cost Method Entry Age Normal (level percent of payroll)

NOTES TO THE BASIC FINANCIAL STATEMENTS FOR THE FISCAL YEAR ENDED JUNE 30, 2017 (Continued)

NOTE 12 - DEFINED BENEFIT PENSION PLANS - (Continued)

For post-retirement mortality, the table used in evaluating allowances to be paid is the RP-2014 Blue Collar Mortality Table with fully generational projection and Scale BB, with 120% of male rates and 110% of female rates used. The RP-2000 Disabled Mortality Table with 90% for male rates and 100% for female rates set back five years is used for the period after disability retirement. Special mortality tables are used for the period after disability retirement.

The actuarial assumptions used in the June 30, 2016 valuation were based on the results of an experience study that was completed June 30, 2015. As a result of the actuarial experience study, the following changes of assumptions affected the total pension liability since the prior measurement date: (a) the assumed rate of inflation was reduced from 3.25% to 3.00%, (b) payroll growth assumption was reduced from 4.00% to 3.50%, (c) assumed real wage growth was reduced from 0.75% to 0.50%, (d) Rates of withdrawal, retirement and disability were updated to reflect recent experience, (e) mortality among active members was updated to RP-2014 Blue Collar Mortality Table with fully generational projection and a five year age set-back for both males and females, (f) mortality among service retired members, and beneficiaries was updated to the following RP-2014 Blue Collar Mortality Table with fully generational projection with Scale BB, 120% of male rates, and 110% of female rates and (g) mortality among disabled members was updated to RP-2000 Disabled Mortality Table, 90% for male rates and 100% for female rates, set back five years is used for the period after disability retirement.

The long-term return expectation for the Pension Plan Investments has been determined using a building-block approach and assumes a time horizon, as defined in SERS' *Statement of Investment Policy*. A forecasted rate of inflation serves as the baseline for the return expectation. Various real return premiums over the baseline inflation rate have been established for each asset class. The long-term expected nominal rate of return has been determined by calculating a weighted average of the expected real return premiums for each asset class, adding the projected inflation rate, and adding the expected return from rebalancing uncorrelated asset classes.

The target allocation and best estimates of arithmetic real rates of return for each major assets class are summarized in the following table:

Asset Class	Target Allocation	Long-Term Expected Real Rate of Return
Cash	1.00 %	0.50 %
US Equity	22.50	4.75
International Equity	22.50	7.00
Fixed Income	19.00	1.50
Private Equity	10.00	8.00
Real Assets	15.00	5.00
Multi-Asset Strategies	10.00	3.00
Total	100.00 %	

NOTES TO THE BASIC FINANCIAL STATEMENTS FOR THE FISCAL YEAR ENDED JUNE 30, 2017 (Continued)

NOTE 12 - DEFINED BENEFIT PENSION PLANS - (Continued)

Discount Rate - The total pension liability was calculated using the discount rate of 7.50 percent. The projection of cash flows used to determine the discount rate assumed the contributions from employers and from the members would be computed based on contribution requirements as stipulated by State statute. Projected inflows from investment earning were calculated using the long-term assumed investment rate of return (7.50 percent). Based on those assumptions, the plan's fiduciary net position was projected to be available to make all future benefit payments of current plan members. Therefore, the long-term expected rate of return on pension plan investments was applied to all periods of projected benefits to determine the total pension liability.

Sensitivity of the District's Proportionate Share of the Net Pension Liability to Changes in the Discount Rate - Net pension liability is sensitive to changes in the discount rate, and to illustrate the potential impact the following table presents the net pension liability calculated using the discount rate of 7.50 percent, as well as what each plan's net pension liability would be if it were calculated using a discount rate that is one percentage point lower (6.50 percent), or one percentage point higher (8.50 percent) than the current rate.

	Current					
	19	6 Decrease	Dis	count Rate	19	6 Increase
		(6.50%)		(7.50%)		(8.50%)
School District's proportionate share		_				_
of the net pension liability	\$	4,550,977	\$	3,437,456	\$	2,505,392

Actuarial Assumptions - STRS

The total pension liability in the June 30, 2016, actuarial valuation was determined using the following actuarial assumptions, applied to all periods included in the measurement:

Inflation

2.75 percent

2.75 percent

2.75 percent at age 70 to 12.25 percent at age 20

7.75 percent, net of investment expenses

Cost-of-Living Adjustments

(COLA)

2.75 percent at age 20

7.75 percent, net of investment expenses

2 percent simple applied as follows: for members retiring before

August 1, 2013, 2 percent per year; for members retiring August 1, 2013, or later, 2 percent COLA paid on fifth anniversary of retirement date.

Mortality rates were based on the RP-2000 Combined Mortality Table (Projection 2022—Scale AA) for Males and Females. Males' ages are set-back two years through age 89 and no set-back for age 90 and above. Females younger than age 80 are set back four years, one year set back from age 80 through 89 and not set back from age 90 and above.

Actuarial assumptions used in the June 30, 2016, valuation are based on the results of an actuarial experience study, effective July 1, 2012.

NOTES TO THE BASIC FINANCIAL STATEMENTS FOR THE FISCAL YEAR ENDED JUNE 30, 2017 (Continued)

NOTE 12 - DEFINED BENEFIT PENSION PLANS - (Continued)

The 10 year expected real rate of return on pension plan investments was determined by STRS' investment consultant by developing best estimates of expected future real rates of return for each major asset class. The target allocation and best estimates of geometric real rates of return for each major asset class are summarized as follows:

Asset Class	Target Allocation	Long Term Expected Real Rate of Return *
Domestic Equity	31.00 %	8.00 %
International Equity	26.00	7.85
Alternatives	14.00	8.00
Fixed Income	18.00	3.75
Real Estate	10.00	6.75
Liquidity Reserves	1.00	3.00
Total	100.00 %	7.61 %

^{* 10-}Year annualized geometric nominal returns, which include the real rate of return and inflation of 2.50% and does not include investment expenses. The total fund long-term expected return reflects diversification among the asset classes and therefore is not a weighted average return of the individual asset classes.

Discount Rate - The discount rate used to measure the total pension liability was 7.75 percent as of June 30, 2016. The projection of cash flows used to determine the discount rate assumes member and employer contributions will be made at the statutory contribution rates in accordance with rate increases described above. For this purpose, only employer contributions that are intended to fund benefits of current plan members and their beneficiaries are included. Projected employer contributions that are intended to fund the service costs of future plan members and their beneficiaries, as well as projected contributions from future plan members, are not included. Based on those assumptions, STRS' fiduciary net position was projected to be available to make all projected future benefit payments to current plan members as of June 30, 2016. Therefore, the long-term expected rate of return on pension plan investments of 7.75 percent was applied to all periods of projected benefit payment to determine the total pension liability as of June 30, 2016.

Sensitivity of the District's Proportionate Share of the Net Pension Liability to Changes in the Discount Rate - The following table presents the District's proportionate share of the net pension liability calculated using the current period discount rate assumption of 7.75 percent, as well as what the District's proportionate share of the net pension liability would be if it were calculated using a discount rate that is one-percentage-point lower (6.75 percent) or one-percentage-point higher (8.75 percent) than the current rate:

	Current						
	1% Decrease (6.75%)		Di	Discount Rate		1% Increase	
			(7.75%)		(8.75%)		
District's proportionate share						_	
of the net pension liability	\$	20,553,563	\$	15,466,380	\$	11,175,042	

NOTES TO THE BASIC FINANCIAL STATEMENTS FOR THE FISCAL YEAR ENDED JUNE 30, 2017 (Continued)

NOTE 12 - DEFINED BENEFIT PENSION PLANS - (Continued)

Changes Between Measurement Date and Report Date - In March 2017, the STRS Board adopted certain assumption changes which will impact their annual actuarial valuation prepared as of June 30, 2017. The most significant change is a reduction in the discount rate from 7.75 percent to 7.45 percent. In April 2017, the STRS Board voted to suspend cost of living adjustments granted on or after July 1, 2017. Although the exact amount of these changes is not known, the overall decrease to District's NPL is expected to be significant.

NOTE 13 - POSTEMPLOYMENT BENEFITS

A. School Employees Retirement System

Health Care Plan Description - The District contributes to the SERS Health Care Fund, administered by SERS for non-certificated retirees and their beneficiaries. For GASB 45 purposes, this plan is considered a cost-sharing, multiple-employer, defined benefit other postemployment benefit (OPEB) plan. The Health Care Plan includes hospitalization and physicians' fees through several types of plans including HMO's, PPO's, Medicare Advantage, and traditional indemnity plans as well as a prescription drug program. The financial report of the Plan is included in the SERS Comprehensive Annual Financial Report which can be obtained on SERS' website at www.ohsers.org under Employers/Audit Resources.

Access to health care for retirees and beneficiaries is permitted in accordance with Section 3309 of the Ohio Revised Code. The Health Care Fund was established and is administered in accordance with Internal Revenue Code Section 105(e). SERS' Retirement Board reserves the right to change or discontinue any health plan or program. Health care is financed through a combination of employer contributions and retiree premiums, copays and deductibles on covered health care expenses, investment returns, and any funds received as a result of SERS' participation in Medicare programs. Active employee members do not contribute to the Health Care Plan. Retirees and their beneficiaries are required to pay a health care premium that varies depending on the plan selected, number of qualified years of service, Medicare eligibility and retirement status.

Funding Policy - State statute permits SERS to fund the health care benefits through employer contributions. Each year, after the allocation for statutorily required basic benefits, the Retirement Board allocates the remainder of the employer contribution of 14 percent of covered payroll to the Health Care Fund. For fiscal year 2017, none of the employer contribution was allocated to health care. In addition, employers pay a surcharge for employees earning less than an actuarially determined minimum compensation amount, pro-rated according to service credit earned. For fiscal year 2017, this amount was \$23,500. Statutes provide that no employer shall pay a health care surcharge greater than 2 percent of that employer's SERS-covered payroll; nor may SERS collect in aggregate more than 1.5 percent of the total statewide SERS-covered payroll for the health care surcharge. For fiscal year 2017, the District's surcharge obligation was \$22,140.

The District's contributions for health care for the fiscal years ended June 30, 2017, 2016, and 2015 were \$22,140, \$23,244, and \$31,741, respectively. The fiscal year 2017 amount has been reported as pension and postemployment benefits payable. The full amount has been contributed for fiscal years 2016 and 2015.

NOTES TO THE BASIC FINANCIAL STATEMENTS FOR THE FISCAL YEAR ENDED JUNE 30, 2017 (Continued)

NOTE 13 - POSTEMPLOYMENT BENEFITS - (Continued)

B. State Teachers Retirement System

Plan Description – The District participates in the cost-sharing multiple-employer defined benefit Health Plan administered by the State Teachers Retirement System of Ohio (STRS) for eligible retirees who participated in the defined benefit or combined pension plans offered by STRS. Ohio law authorizes STRS to offer this plan. Benefits include hospitalization, physicians' fees, prescription drugs and reimbursement of monthly Medicare Part B premiums. The Plan is included in the report of STRS which can be obtained by visiting www.strsoh.org or by calling (888) 227-7877.

Funding Policy - Ohio law authorizes STRS Ohio to offer the Plan and gives the Retirement Board authority over how much, if any, of the health care costs will be absorbed by STRS Ohio. Active employee members do not contribute to the Plan. All benefit recipients pay a monthly premium. Under Ohio law, funding for post-employment health care may be deducted from employer contributions. For 2017, STRS Ohio did not allocate any employer contributions to the Health Care Stabilization Fund. The District's did not make any contributions for health care for the fiscal years ended June 30, 2017, 2016 and 2015.

NOTE 14 - BUDGETARY BASIS OF ACCOUNTING

While reporting financial position, results of operations, and changes in fund balance on the basis of generally accepted accounting principles (GAAP), the budgetary basis as provided by law is based upon accounting for certain transactions on a basis of cash receipts and disbursements.

The statement of revenue, expenditures and changes in fund balance - budget and actual (non-GAAP budgetary basis) presented for the general fund is presented on the budgetary basis to provide a meaningful comparison of actual results with the budget. The major differences between the budget basis and the GAAP basis are that:

- (a) Revenues and other financing sources are recorded when received in cash (budget basis) as opposed to when susceptible to accrual (GAAP basis);
- (b) Expenditures and other financing uses are recorded when paid in cash (budget basis) as opposed to when the liability is incurred (GAAP basis);
- (c) In order to determine compliance with Ohio law, and to reserve that portion of the applicable appropriation, total outstanding encumbrances (budget basis) are recorded as the equivalent of an expenditure, as opposed to assigned or committed fund balance for that portion of outstanding encumbrances not already recognized as an account payable (GAAP basis); and,
- (d) Advances-in and advances-out are operating transactions (budget basis) as opposed to balance sheet transactions (GAAP basis); and,
- (e) Some funds are included in the general fund (GAAP basis), but have separate legally adopted budgets (budget basis).

NOTES TO THE BASIC FINANCIAL STATEMENTS FOR THE FISCAL YEAR ENDED JUNE 30, 2017 (Continued)

NOTE 14 - BUDGETARY BASIS OF ACCOUNTING - (Continued)

The adjustments necessary to convert the results of operations for the year on the budget basis to the GAAP basis for the general fund is as follows:

Net Change in Fund Balance

	Ge	eneral fund
Budget basis	\$	749,721
Net adjustment for revenue accruals		(120,393)
Net adjustment for expenditure accruals		174,250
Net adjustment for other financing sources/(uses)		(64,703)
Funds budgeted elsewhere		42
Adjustment for encumbrances		1,080
GAAP basis	\$	739,997

Certain funds that are legally budged in separate special revenue funds are considered part of the general fund on a GAAP basis. This includes the special trust fund, the flower trust fund and the public school support fund.

NOTE 15 - CONTINGENCIES

A. Grants

The District receives significant financial assistance from numerous federal, State and local agencies in the form of grants. The disbursement of funds received under these programs generally requires compliance with terms and conditions specified in the grant agreements and are subject to audit by the grantor agencies. Any disallowed claims resulting from such audits could become a liability of the District. However, in the opinion of management, any such disallowed claims will not have a material effect on the financial position of the District.

B. Litigation

The District is involved in no material litigation as either plaintiff or defendant.

C. Foundation Funding

District foundation funding is based on the annualized full-time equivalent (FTE) enrollment of each student. Effective for fiscal year 2017, traditional school districts must comply with minimum hours of instruction instead of a minimum number of school days each year. The funding formula the Ohio Department of Education (ODE) is legislatively required to follow will continue to adjust as enrollment information is updated by the School District, which can extend past the fiscal year end. As a result of the fiscal year 2017 reviews, the District is due \$3,400 from ODE. This amount has not been included in the financial statements.

NOTES TO THE BASIC FINANCIAL STATEMENTS FOR THE FISCAL YEAR ENDED JUNE 30, 2017 (Continued)

NOTE 16 - STATUTORY RESERVES

The District is required by State law to annually set-aside certain general fund revenue amounts, as defined by statutory formula, for the acquisition and construction of capital improvements. Amounts not spent by the end of the fiscal year or offset by similarly restricted resources received during the year must be held in cash at fiscal year-end. This amount must be carried forward to be used for the same purpose in future years. Expenditures exceeding the set-aside requirement may not be carried forward to the next fiscal year.

The following cash-basis information describes the change in the fiscal year-end set-aside amount for capital improvements. Disclosure of this information is required by State statute.

	Capital		
	<u>Improveme</u>		
Set-aside balance June 30, 2017	\$	-	
Current year set-aside requirement		188,746	
Current year offsets		(30,215)	
Prior year offset from bond proceeds		(158,531)	
Total	\$	_	
Balance carried forward to fiscal year 2018	\$	_	
Set-aside balance June 30, 2017	\$		

The District had current year offsets that reduced the capital improvements set-aside amount to zero. During fiscal years 2002 and 2003, the District issued a total of \$6,595,000 in capital related school improvement bonds. These proceeds may be used to reduce capital acquisition below zero for future years. The amount presented for Prior Year Offset from Bond Proceeds is limited to an amount needed to reduce the reserve for capital improvement to zero. The District is responsible for tracking the amount of the bond proceeds that may be used as an offset in future periods, which was \$5,153,547 at June 30, 2017.

NOTE 17 - COMMITMENTS

The District utilizes encumbrance accounting as part of its budgetary controls. Encumbrances outstanding at year-end may be reported as part of restricted, committed, or assigned classifications of fund balance. At year end, the District's commitments for encumbrances in the governmental funds were as follows:

	Ye	ar-End
Fund Type	Encu	mbrances
General fund	\$	1,080
Nonmajor governmental funds		14,375
Total	\$	15,455

NOTES TO THE BASIC FINANCIAL STATEMENTS FOR THE FISCAL YEAR ENDED JUNE 30, 2017 (Continued)

NOTE 18 - FISCAL CAUTION

The District was placed in fiscal caution on January 17, 2016 by the Department of Education (ODE). On March 17, 2016, the District outlined a plan to address the fiscal caution. As a result, the District will make reductions in personnel and supplies expenditures.

NOTE 19 - OPERATING LEASE AGREEMENT

The District entered into a sponsorship agreement with the Tomorrow Center Community School beginning July 1, 2015. Under this agreement, the Tomorrow Center Community School will lease the District's Intermediate School for a period of five years. The rental income for the District will be \$24,500 per month.

NOTE 20 - CARDINGTON-LINCOLN LOCAL DIGITAL ACADEMY

The District previously acted as sponsor for the Cardington-Lincoln Local Digital Academy (the "Academy"). Due to a lack of grant funding and the expectations of the operation of the Academy that would have resulted in the ineffective spending and an overuse of personnel, the Academy ceased operations as of June 30, 2014 upon the expiration of the Sponsorship Contract.

In accordance with the Sponsorship Contract, upon dissolution, any remaining assets and liabilities of the Academy are to be conveyed in accordance with Ohio Revised Code Sections 3314.015 and 3314.074 and the Ohio Department of Education Community School Closing Procedure Assurances. On June 30, 2014, the Academy transferred the capital assets to the Cardington-Lincoln Local School District.

As of June 30, 2016, the Academy has a remaining cash balance of \$180,564 which is being used to cover closeout costs. The District is administering the close out procedures of the Academy. The remaining cash balance still needs to be paid to the Ohio Department of Education by the Academy. The Ohio Department of Education will then redistribute this balance to the home school districts of the students who were enrolled at the Academy at the time it ceased operations.

NOTE 21 – SUBSEQUENT EVENT

On March 12, 2018, the District was released from fiscal caution by the Ohio Department of Education.

THIS PAGE INTENTIONALLY LEFT BLANK.

SCHEDULES OF REQUIRED SUPPLEMENTARY INFORMATION

SCHEDULE OF THE DISTRICT'S PROPORTIONATE SHARE OF THE NET PENSION LIABILITY SCHOOL EMPLOYEES RETIREMENT SYSTEM (SERS) OF OHIO

LAST FOUR FISCAL YEARS

	2017			2016		2015	2014		
District's proportion of the net pension liability	0.04696570%		0.04416790%		0.04205300%		0.04205300%		
District's proportionate share of the net pension liability	\$	3,437,456	\$	2,520,263	\$	2,128,278	\$	2,500,757	
District's covered-employee payroll	\$	1,483,993	\$	1,329,689	\$	1,221,962	\$	1,366,936	
District's proportionate share of the net pension liability as a percentage of its covered-employee payroll		231.64%		189.54%		174.17%		182.95%	
Plan fiduciary net position as a percentage of the total pension liability		62.98%		69.16%		71.70%		65.52%	

Note: Information prior to 2014 was unavailable. Schedule is intended to show information for 10 years. Additional years will be displayed as they become available.

Amounts presented for each fiscal year were determined as of the District's measurement date which is the prior year-end.

SCHEDULES OF REQUIRED SUPPLEMENTARY INFORMATION

SCHEDULE OF THE DISTRICT'S PROPORTIONATE SHARE OF THE NET PENSION LIABILITY STATE TEACHERS RETIREMENT SYSTEM (STRS) OF OHIO

LAST FOUR FISCAL YEARS

	2017		2016			2015	2014			
District's proportion of the net pension liability	0.04620552%			0.04315097%	0.04227945%			0.04227945%		
District's proportionate share of the net pension liability	\$	15,466,380	\$	11,925,666	\$	10,283,825	\$	12,250,026		
District's covered-employee payroll	\$	5,097,843	\$	4,579,450	\$	4,319,792	\$	5,090,754		
District's proportionate share of the net pension liability as a percentage of its covered-employee payroll		303.39%		260.42%		238.06%		240.63%		
Plan fiduciary net position as a percentage of the total pension liability		66.80%		72.10%		74.70%		69.30%		

Note: Information prior to 2014 was unavailable. Schedule is intended to show information for 10 years. Additional years will be displayed as they become available.

Amounts presented for each fiscal year were determined as of the District's measurement date which is the prior year-end.

SCHEDULES OF REQUIRED SUPPLEMENTARY INFORMATION

SCHEDULE OF DISTRICT CONTRIBUTIONS SCHOOL EMPLOYEES RETIREMENT SYSTEM (SERS) OF OHIO

LAST TEN FISCAL YEARS

	 2017	 2016	 2015	2014		2013	
Contractually required contribution	\$ 192,122	\$ 207,759	\$ 175,253	\$	169,364	\$	189,184
Contributions in relation to the contractually required contribution	 (192,122)	 (207,759)	 (175,253)		(169,364)		(189,184)
Contribution deficiency (excess)	\$ 	\$ 	\$ 	\$		\$	
District's covered-employee payroll	\$ 1,372,300	\$ 1,483,993	\$ 1,329,689	\$	1,221,962	\$	1,366,936
Contributions as a percentage of covered-employee payroll	14.00%	14.00%	13.18%		13.86%		13.84%

 2012	2011	2010	2009	 2008
\$ 180,451	\$ 182,563	\$ 192,283	\$ 137,868	\$ 129,621
(180,451)	 (182,563)	 (192,283)	 (137,868)	 (129,621)
\$ 	\$ 	\$ 	\$ 	\$
\$ 1,341,643	\$ 1,452,371	\$ 1,420,111	\$ 1,401,098	\$ 1,319,969
13.45%	12.57%	13.54%	9.84%	9.82%

CARDINGTON-LINCOLN LOCAL SCHOOL DISTRICT MORROW COUNTY, OHIO

SCHEDULES OF REQUIRED SUPPLEMENTARY INFORMATION

SCHEDULE OF DISTRICT CONTRIBUTIONS STATE TEACHERS RETIREMENT SYSTEM (STRS) OF OHIO

LAST TEN FISCAL YEARS

	 2017	2016	2015		2014		2013	
Contractually required contribution	\$ 688,177	\$ 713,698	\$	641,123	\$	561,573	\$	661,798
Contributions in relation to the contractually required contribution	 (688,177)	 (713,698)		(641,123)		(561,573)		(661,798)
Contribution deficiency (excess)	\$ 	\$ 	\$		\$		\$	
District's covered-employee payroll	\$ 4,915,550	\$ 5,097,843	\$	4,579,450	\$	4,319,792	\$	5,090,754
Contributions as a percentage of covered-employee payroll	14.00%	14.00%		14.00%		13.00%		13.00%

 2012	 2011	 2010	 2009	 2008
\$ 618,294	\$ 653,541	\$ 670,240	\$ 677,706	\$ 637,276
 (618,294)	 (653,541)	 (670,240)	 (677,706)	 (637,276)
\$ 	\$ 	\$ 	\$ 	\$
\$ 4,756,108	\$ 5,027,238	\$ 5,155,692	\$ 5,213,123	\$ 4,902,123
13.00%	13.00%	13.00%	13.00%	13.00%

CARDINGTON-LINCOLN LOCAL SCHOOL DISTRICT MORROW COUNTY, OHIO

NOTES TO REQUIRED SUPPLEMENTARY INFORMATION FOR THE FISCAL YEAR ENDED JUNE 30, 2017

SCHOOL EMPLOYEES RETIREMENT SYSTEM (SERS) OF OHIO

Changes in benefit terms: There were no changes in benefit terms from the amounts reported for fiscal years 2014-2017.

Changes in assumptions: There were no changes in methods and assumptions used in the calculation of actuarial determined contributions for fiscal years 2014-2016. For fiscal year 2017, the following changes of assumptions affected the total pension liability since the prior measurement date: (a) the assumed rate of inflation was reduced from 3.25% to 3.00%, (b) payroll growth assumption was reduced from 4.00% to 3.50%, (c) assumed real wage growth was reduced from 0.75% to 0.50%, (d) Rates of withdrawal, retirement and disability were updated to reflect recent experience, (e) mortality among active members was updated to RP-2014 Blue Collar Mortality Table with fully generational projection and a five year age set-back for both males and females, (f) mortality among service retired members, and beneficiaries was updated to the following RP-2014 Blue Collar Mortality Table with fully generational projection with Scale BB, 120% of male rates, and 110% of female rates and (g) mortality among disable member was updated to RP-2000 Disabled Mortality Table, 90% for male rates and 100% for female rates, set back five years is used for the period after disability retirement.

STATE TEACHERS RETIREMENT SYSTEM (STRS) OF OHIO

Changes in benefit terms: There were no changes in benefit terms from the amounts reported for fiscal years 2014-2017.

Changes in assumptions: There were no changes in methods and assumptions used in the calculation of actuarial determined contributions for fiscal years 2014-2017. See the notes to the basic financial statements for the methods and assumptions in this calculation.

CARDINGTON-LINCOLN LOCAL SCHOOL DISTRICT MORROW COUNTY

SCHEDULE OF EXPENDITURES OF FEDERAL AWARDS FOR THE YEAR ENDED JUNE 30, 2017

FEDERAL GRANTOR Passed Through Grantor Program Title	Federal CFDA Number	Total Federal Expenditures
U.S. DEPARTMENT OF EDUCATION		
Passed through the Ohio Department of Education		
Title I Grants to Local Educational Agencies	84.010	\$ 238,032
Improving Teacher Quality State Grants	84.367	71,608
Special Education Cluster:		
Special Education - Grants to States	84.027	203,416
Special Education - Preschool Grants	84.173	2,416
Total Special Education Cluster		205,832
Direct Program		
Fund for the Improvement of Education	84.215E	292,559
Total U.S. Department of Education		808,031
U.S. DEPARTMENT OF AGRICULTURE Passed through the Ohio Department of Education Child Nutrition Cluster: Cash Assistance		
School Breakfast Program	10.553	\$67,795
National School Lunch Program	10.555	194,053
		261,848
Non-Cash Assistance	10.555	20 474
National School Lunch Program	10.555	38,471
Total Child Nutrition Cluster		300,319
Child Nutrition Discretionary Grants Limited Availability	10.579	8,799
Total U.S. Department of Agriculture	309,118	
TOTAL EXPENDITURES OF FEDERAL AWARDS	\$ 1,117,149	

The Notes to the Schedule of Expenditures of Federal Awards are an integral part of this schedule.

CARDINGTON-LINCOLN LOCAL SCHOOL DISTRICT MORROW COUNTY

NOTES TO THE SCHEDULE OF EXPENDITURES OF FEDERAL AWARDS 2 CFR 200.510(b)(6) FOR THE YEAR ENDED JUNE 30, 2017

NOTE A - BASIS OF PRESENTATION

The accompanying Schedule of Expenditures of Federal Awards (the Schedule) includes the federal award activity of the Cardington-Lincoln Local School District, Morrow County, Ohio, (the District) under programs of the federal government for the year ended June 30, 2017. The information on this Schedule is prepared in accordance with the requirements of Title 2 U.S. Code of Federal Regulations Part 200, *Uniform Administrative Requirements, Cost Principles, and Audit Requirements for Federal Awards* (Uniform Guidance). Because the Schedule presents only a selected portion of the operations of the District, it is not intended to and does not present the financial position or changes in net position of the District.

NOTE B - SUMMARY OF SIGNIFICANT ACCOUNTING POLICIES

Expenditures reported on the Schedule are reported on the cash basis of accounting. Such expenditures are recognized following the cost principles contained in Title 2 U.S. Code of Federal Regulations Part 200, *Uniform Administrative Requirements, Cost Principles, and Audit Requirements for Federal Awards,* wherein certain types of expenditures may or may not be allowed or may be limited as to reimbursement. The District has elected not to use the 10-percent de minimis indirect cost rate as allowed under the Uniform Guidance.

NOTE C - CHILD NUTRITION CLUSTER

The District commingles cash receipts from the U.S. Department of Agriculture with similar State grants. When reporting expenditures on this Schedule, the District assumes it expends federal monies first.

NOTE D – FOOD DONATION PROGRAM

The District reports commodities consumed on the Schedule at the entitlement value. The District allocated donated food commodities to the respective program that benefitted from the use of those donated food commodities.

INDEPENDENT AUDITOR'S REPORT ON INTERNAL CONTROL OVER FINANCIAL REPORTING AND ON COMPLIANCE AND OTHER MATTERS REQUIRED BY GOVERNMENT AUDITING STANDARDS

Cardington-Lincoln Local School District Morrow County 121 Nichols Street Cardington, Ohio 43315

To the Board of Education:

We have audited, in accordance with auditing standards generally accepted in the United States and the Comptroller General of the United States' *Government Auditing Standards*, the financial statements of the governmental activities, each major fund, and the aggregate remaining fund information of the Cardington-Lincoln Local School District, Morrow County, Ohio, (the District) as of and for the year ended June 30, 2017, and the related notes to the financial statements, which collectively comprise the District's basic financial statements and have issued our report thereon dated March 22, 2018.

Internal Control Over Financial Reporting

As part of our financial statement audit, we considered the District's internal control over financial reporting (internal control) to determine the audit procedures appropriate in the circumstances to the extent necessary to support our opinions on the financial statements, but not to the extent necessary to opine on the effectiveness of the District's internal control. Accordingly, we have not opined on it.

A deficiency in internal control exists when the design or operation of a control does not allow management or employees, when performing their assigned functions, to prevent, or detect and timely correct misstatements. A material weakness is a deficiency, or combination of internal control deficiencies resulting in a reasonable possibility that internal control will not prevent or detect and timely correct a material misstatement of the District's financial statements. A significant deficiency is a deficiency, or a combination of deficiencies, in internal control that is less severe than a material weakness, yet important enough to merit attention by those charged with governance.

Our consideration of internal control was for the limited purpose described in the first paragraph of this section and was not designed to identify all internal control deficiencies that might be material weaknesses or significant deficiencies. Given these limitations, we did not identify any deficiencies in internal control that we consider material weaknesses. However, unidentified material weaknesses may exist.

Compliance and Other Matters

As part of reasonably assuring whether the District's financial statements are free of material misstatement, we tested its compliance with certain provisions of laws, regulations, contracts, and grant agreements, noncompliance with which could directly and materially affect the determination of financial statement amounts. However, opining on compliance with those provisions was not an objective of our audit and accordingly, we do not express an opinion. The results of our tests disclosed no instances of noncompliance or other matters we must report under *Government Auditing Standards*.

88 East Broad Street, Tenth Floor, Columbus, Ohio 43215-3506 Phone: 614-466-3402 or 800-443-9275 Fax: 614-728-7199

www.auditor.state.oh.us

Cardington-Lincoln Local School District Morrow County Independent Auditor's Report on Internal Control Over Financial Reporting and on Compliance and Other Matters Required by *Government Auditing Standards* Page 2

Purpose of this Report

This report only describes the scope of our internal control and compliance testing and our testing results, and does not opine on the effectiveness of the District's internal control or on compliance. This report is an integral part of an audit performed under *Government Auditing Standards* in considering the District's internal control and compliance. Accordingly, this communication is not suitable for any other purpose.

Dave Yost Auditor of State Columbus, Ohio

March 22, 2018

INDEPENDENT AUDITOR'S REPORT ON COMPLIANCE WITH REQUIREMENTS APPLICABLE TO EACH MAJOR FEDERAL PROGRAM AND ON INTERNAL CONTROL OVER COMPLIANCE REQUIRED BY THE UNIFORM GUIDANCE

Cardington-Lincoln Local School District Morrow County 121 Nichols Street Cardington, Ohio 43315

To the Board of Education:

Report on Compliance for Each Major Federal Program

We have audited the Cardington-Lincoln Local School District's, Morrow County, Ohio (the District's), compliance with the applicable requirements described in the U.S. Office of Management and Budget (OMB) *Compliance Supplement* that could directly and materially affect each of the District's major federal programs for the year ended June 30, 2017. The *Summary of Auditor's Results* in the accompanying schedule of findings identifies the District's major federal programs.

Management's Responsibility

The District's Management is responsible for complying with the requirements of laws, regulations, contracts, and grants applicable to its federal programs.

Auditor's Responsibility

Our responsibility is to opine on the District's compliance for each of the District's major federal programs based on our audit of the applicable compliance requirements referred to above. Our compliance audit followed auditing standards generally accepted in the United States of America; the standards for financial audits included in the Comptroller General of the United States' *Government Auditing Standards*; and the audit requirements of Title 2 U.S. *Code of Federal Regulations* Part 200, *Uniform Administrative Requirements, Cost Principles, and Audit Requirements for Federal Awards* (Uniform Guidance). These standards and the Uniform Guidance require us to plan and perform the audit to reasonably assure whether noncompliance with the applicable compliance requirements referred to above that could directly and materially affect a major federal program occurred. An audit includes examining, on a test basis, evidence about the District's compliance with those requirements and performing such other procedures as we considered necessary in the circumstances.

We believe our audit provides a reasonable basis for our compliance opinion on each of the District's major programs. However, our audit does not provide a legal determination of the District's compliance.

Opinion on Each Major Federal Program

In our opinion, Cardington-Lincoln Local School District, Morrow County, Ohio complied, in all material respects with the compliance requirements referred to above that could directly and materially affect each of its major federal programs for the year ended June 30, 2017.

88 East Broad Street, Tenth Floor, Columbus, Ohio 43215-3506 Phone: 614-466-3402 or 800-443-9275 Fax: 614-728-7199 Cardington-Lincoln Local School District
Morrow County
Independent Auditor's Report on Compliance with Requirements
Applicable to Each Major Federal Program and on Internal Control Over
Compliance Required by the Uniform Guidance
Page 2

Report on Internal Control Over Compliance

The District's management is responsible for establishing and maintaining effective internal control over compliance with the applicable compliance requirements referred to above. In planning and performing our compliance audit, we considered the District's internal control over compliance with the applicable requirements that could directly and materially affect a major federal program, to determine our auditing procedures appropriate for opining on each major federal program's compliance and to test and report on internal control over compliance in accordance with the Uniform Guidance, but not to the extent needed to opine on the effectiveness of internal control over compliance. Accordingly, we have not opined on the effectiveness of the District's internal control over compliance.

A deficiency in internal control over compliance exists when the design or operation of a control over compliance does not allow management or employees, when performing their assigned functions, to prevent, or to timely detect and correct, noncompliance with a federal program's applicable compliance requirement. A material weakness in internal control over compliance is a deficiency, or combination of deficiencies, in internal control over compliance, such that there is a reasonable possibility that material noncompliance with a federal program compliance requirement will not be prevented, or timely detected and corrected. A significant deficiency in internal control over compliance is a deficiency, or a combination of deficiencies, in internal control over compliance with federal program's applicable compliance requirement that is less severe than a material weakness in internal control over compliance, yet important enough to merit attention by those charged with governance.

Our consideration of internal control over compliance was for the limited purpose described in the first paragraph of this section and would not necessarily identify all deficiencies in internal control over compliance that might be material weaknesses or significant deficiencies. We did not identify any deficiencies in internal control over compliance that we consider to be material weaknesses. However, material weaknesses may exist that have not been identified.

This report only describes the scope of our internal control over compliance tests and the results of this testing based on Uniform Guidance requirements. Accordingly, this report is not suitable for any other purpose.

Dave Yost Auditor of State Columbus, Ohio

March 22, 2018

CARDINGTON-LINCOLN LOCAL SCHOOL DISTRICT MORROW COUNTY

SCHEDULE OF FINDINGS 2 CFR § 200.515 JUNE 30, 2017

1. SUMMARY OF AUDITOR'S RESULTS

(d)(1)(i)	Type of Financial Statement Opinion	Unmodified
(d)(1)(ii)	Were there any material control weaknesses reported at the financial statement level (GAGAS)?	No
(d)(1)(ii)	Were there any significant deficiencies in internal control reported at the financial statement level (GAGAS)?	No
(d)(1)(iii)	Was there any reported material noncompliance at the financial statement level (GAGAS)?	No
(d)(1)(iv)	Were there any material internal control weaknesses reported for major federal programs?	No
(d)(1)(iv)	Were there any significant deficiencies in internal control reported for major federal programs?	No
(d)(1)(v)	Type of Major Programs' Compliance Opinion	Unmodified
(d)(1)(vi)	Are there any reportable findings under 2 CFR § 200.516(a)?	No
(d)(1)(vii)	Major Programs (list):	Special Education Cluster
		Fund for the Improvement of Education – CFDA # 84.215E
(d)(1)(viii)	Dollar Threshold: Type A\B Programs	Type A: > \$ 750,000 Type B: all others
(d)(1)(ix)	Low Risk Auditee under 2 CFR §200.520?	No

2. FINDINGS RELATED TO THE FINANCIAL STATEMENTS REQUIRED TO BE REPORTED IN ACCORDANCE WITH GAGAS

None

3. FINDINGS FOR FEDERAL AWARDS

None



Cardington-Lincoln Local Schools



Brian Petrie, Superintendent • Jon Mason, Treasurer

Joseph Mills, High School/Junior High Principal • Jennifer Zierden, Intermediate Principal

Scott Hardwick, Elementary Principal • Bill Clauss, Athletic Director

SUMMARY SCHEDULE OF PRIOR AUDIT FINDINGS 2 CFR 200.511(b) JUNE 30, 2017

_	Finding Summary	Status	Additional Information
2016- 001	Material Noncompliance / Material Weakness – Student Eligibility	Corrective Action Taken and Finding is Fully Corrected	

LEADING ALL STUDENTS TO COLLEGE, CAREER, AND CIVIC READINESS

Cardington-Lincoln Board of Education and Elementary • 121 Nichols Street • Cardington, Ohio 43315
Cardington-Lincoln High School, Junior High, and Intermediate School • 349 Chesterville Ave •Cardington, Ohio 43315
419.864.3691 • www.cardington.k12.oh.us • email:boe@cardingtonschools.org



CARDINGTON – LINCOLN LOCAL SCHOOL DISTRICT MORROW COUNTY

CLERK'S CERTIFICATION

This is a true and correct copy of the report which is required to be filed in the Office of the Auditor of State pursuant to Section 117.26, Revised Code, and which is filed in Columbus, Ohio.

CLERK OF THE BUREAU

Susan Babbitt

CERTIFIED MARCH 29, 2018