North Central State College Richland County, Ohio Single Audit July 1, 2009 through June 30, 2010





January 18, 2011

The attached audit report was completed and prepared for release prior to the commencement of my term of office on January 10, 2011. Thus, I am certifying this audit report for release under the signature of my predecessor.

DAVE YOST Auditor of State

> 88 East Broad Street, Fifth Floor, Columbus, Ohio 43215-3506 Phone: 614-466-4514 or 800-282-0370 Fax: 614-466-4490





Mary Taylor, CPA Auditor of State

Board of Trustees North Central State College 2441 Kenwood Circle Mansfield, Ohio 44901

We have reviewed the *Independent Accountants' Report* of the North Central State College, Richland County, prepared by Balestra, Harr & Scherer, CPAs, Inc. for the audit period July 1, 2009 through June 30, 2010. Based upon this review, we have accepted these reports in lieu of the audit required by Section 117.11, Revised Code. The Auditor of State did not audit the accompanying financial statements and, accordingly, we are unable to express, and do not express an opinion on them.

Our review was made in reference to the applicable sections of legislative criteria, as reflected by the Ohio Constitution, and the Revised Code, policies, procedures and guidelines of the Auditor of State, regulations and grant requirements. The North Central State College is responsible for compliance with these laws and regulations.

Mary Taylor, CPA Auditor of State


Mary Taylor

January 4, 2011



North Central State College Table of Contents For the Fiscal Year Ended June 30, 2010

<u>Title</u>	<u>Page</u>
Independent Accountants' Report	1
Management's Discussion and Analysis	3
Basic Financial Statements:	
Statement of Net Assets	8
Statement of Revenues, Expenses, and Changes in Net Assets	9
Statement of Cash Flows	10
Notes to the Basic Financial Statements	11
Schedule of Federal Awards Expenditures	32
Notes to the Schedule of Federal Awards Expenditures	33
Independent Accountants' Report on Internal Control Over Financial Reporting and on Compliance and Other Matters Required by <i>Government Auditing Standards</i>	34
Independent Accountants' Report on Compliance With Requirements Applicable to Each Major Federal Program and on Internal Control Over Compliance in Accordance With OMB Circular A-133	36
Schedule of Findings OMB Circular A-133 Section 505	38



Members American Institute of Certified Public Accountants

Members Ohio Society of Certified Public Accountants

Independent Accountants' Report

North Central State College Board of Trustees 2441 Kenwood Circle Mansfield, Ohio 44901

We have audited the accompanying basic financial statements of the business-type activities of North Central State College, Richland County, Ohio (the College), and its discretely presented component unit as of and for the year ended June 30, 2010, as listed in the table of contents. These financial statements are the responsibility of the College's management. Our responsibility is to express opinions on these financial statements based on our audit.

We conducted our audit in accordance with auditing standards generally accepted in the United States of America and the standards applicable to financial audits contained in the Comptroller General of the United States' Government Auditing Standards. Those standards require that we plan and perform the audit to reasonably assure whether the financial statements are free of material misstatement. An audit includes examining, on a test basis, evidence supporting the amounts and disclosures in the financial statements. An audit also includes assessing the accounting principles used and significant estimates made by management, as well as evaluating the overall financial statement presentation. We believe that our audit provides a reasonable basis for our opinions.

In our opinion, the financial statements referred to above present fairly, in all material respects, the respective financial position of North Central State College, and of the business-type activities and the discretely presented component unit, as of June 30, 2010, and the respective changes in financial position and where applicable, cash flows thereof for the year then ended in conformity with accounting principles generally accepted in the United States of America.

In accordance with *Government Auditing Standards*, we have also issued our report dated November 24, 2010, on our consideration of the College's internal control over financial reporting and our tests of its compliance with certain provisions of laws, regulations, contracts and grant agreements and other matters. While we did not opine on the internal control over financial reporting or on compliance, that report describes the scope of our testing of internal control over financial reporting and compliance and the results of that testing. That report is an integral part of an audit performed in accordance with *Government Auditing Standards*. You should read it in conjunction with this report in assessing the results of our audit.

Management's discussion and analysis is not a required part of the basic financial statements but is supplementary information accounting principles generally accepted in the United States of America requires. We have applied certain limited procedures, consisting principally of inquiries of management regarding the methods of measuring and presenting the required supplementary information. However, we did not audit the information and express no opinion on it.

North Central State College Board of Trustees Independent Accountants' Report Page 2

We conducted our audit to opine on the financial statements that collectively comprise the College's basic financial statements. The schedule of federal awards expenditures is required by U.S. Office of Management and Budget Circular A-133, *Audits of States, Local Governments, and Non-Profit Organizations,* and is also not a required part of the basic financial statements. We have subjected the schedule of federal awards expenditures to the auditing procedures applied in the audit of the basic financial statements. In our opinion, this information is fairly stated in all material respects in relation to the basic financial statements taken as a whole.

Balestra, Harr & Scherer, CPAs, Inc.

Ralistra, Harr & Scherur

November 24, 2010

Management's Discussion and Analysis For the Fiscal Year Ended June 30, 2010 Unaudited

The Management's Discussion and Analysis (MD&A) of the financial condition of North Central State College (hereafter referred to as the College) provides an overview of the financial performance for the year ended June 30, 2010. This discussion has been prepared by management and should be read in conjunction with the accompanying financial statements and notes.

Financial Highlights

The Statement of Net Assets includes all assets and liabilities. It is prepared under the accrual basis of accounting, whereby revenues and assets are recognized when earned and expenses and liabilities are recognized when an obligation has been incurred, regardless of when cash is exchanged.

The Statement of Revenues, Expenses, and Changes in Net Assets presents the revenues earned and expenses incurred during the year. Activities are reported as either operating or non-operating. State appropriations are classified as non-operating revenues. The College generated an operating loss. For fiscal year 2010, the College had an operating gain after including net non-operating revenue, net assets increased by \$625,690. The utilization of long-lived assets, referred to as capital assets, is reflected in the financial statements as depreciation, which allocates the cost of an asset over its expected useful life.

An important factor to consider when evaluating financial viability is the College's ability to meet financial obligations as they become due. The Statement of Cash Flows presents information related to cash inflows and outflows, summarized by operating, capital and related, non-capital and related, and investing financing activities.

The government-wide financial statements include not only the College itself (known as the primary institution), but also one organization for which the College is financially accountable, which is the North Central State College Foundation. Financial information for this component unit is reported separately from the financial information presented for the primary government itself.

The Statement of Net Assets

Condensed Financial Information						
Statement of Net Assets						
_						
Assets	2010	2009				
Current Assets	\$6,932,673	\$6,732,058				
Non-current Assets	18,709,429	19,142,621				
Total Assets	25,642,102	25,874,679				
Liabilities						
Current Liabilities	4,297,003	3,923,522				
Non-current Liabilities	641,325	621,693				
Total Liabilities	4,938,328	4,545,216				
Net Assets						
Invested in Capital Assets,						
Net of Related Debt	17,841,648	17,919,324				
Unrestricted	2,862,126	3,410,140				
Total Net Assets	\$20,703,774	\$21,329,464				

Management's Discussion and Analysis For the Fiscal Year Ended June 30, 2010 Unaudited

<u>Assets</u>

As of June 30, 2010, the College's total assets amounted to \$25,642,102. Capital assets, net of related depreciation totaled \$17,843,054, representing the College's largest asset, totaling 70 percent of total assets. Unrestricted cash and cash equivalents totaling \$3,051,219 or 12 percent of total assets, were the College's second largest asset. Student accounts receivable of \$3,166,438 or 12 percent, represented the next largest asset. Unrestricted cash and cash equivalents decreased \$380,518 from the prior year. This decrease resulted primarily from the expenditure of cash for the purchase of capital assets

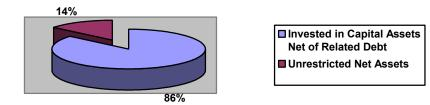
Liabilities

At June 30, 2010, the College's liabilities totaled \$4,938,328, comprised of current liabilities of \$4,297,003 and non-current liabilities totaling \$641,325. Deferred revenue represented \$2,978,021 or 60 percent of total liabilities. Total liabilities increased during the year ended June 30, 2010 by \$393,112. This increase is mainly attributable to increased accrued wages and deferred income.

Net Assets

Unrestricted net assets at June 30, 2010 totaled \$2,862,126 or 14 percent of total net assets. Net assets invested in capital assets, net of related debt totaled \$17,841,648 or 86 percent of total net assets. Total net assets decreased by \$625,690 during the year ended June 30, 2010.

Net Assets



The Statement of Revenues, Expenses, and Changes in Net Assets

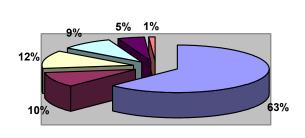
<u>Condensed Financial Information</u> Statement of Revenues, Expenses, and Changes in Net Assets

2010	2009
\$10,870,604	\$12,479,038
25,838,573	24,245,915
(14,967,969)	(11,766,877)
14,342,279	12,233,151
(625,690)	466,274
21,329,464	20,863,190
\$20,703,774	\$21,329,464
	\$10,870,604 25,838,573 (14,967,969) 14,342,279 (625,690) 21,329,464

Management's Discussion and Analysis For the Fiscal Year Ended June 30, 2010 Unaudited

Operating Revenues

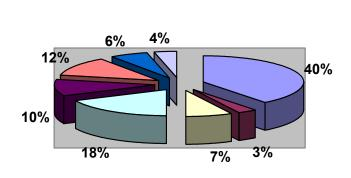
Total operating revenues were \$10,870,604 for the year ended June 30, 2010. The most significant sources of operating revenue for the College are net student tuition and fees, 63 percent, federal grants and contracts, 10 percent, and state and local grants and contracts, 12 percent. It is important to note that tuition and fees appear net of scholarship allowances of \$3,787,873. Total operating revenues decreased by \$1,608,434 due mainly to the decrease in state and local grants and contracts throughout the year.






Non-operating Revenues

The other significant recurring sources of revenue essential to the operation of the College are state appropriations and some federal grants and contracts, which are considered non-operating revenue. The College's state appropriation for the fiscal year ended June 30, 2010, amounted to \$7,913,165. This represents an decrease of \$293,269 from the College's appropriation for the prior year.





Operating Revenues

Operating expenses totaled \$25,838,573. The majority of the College's operating funds are expended directly for the primary mission of the College instruction, 40 percent, academic support, 3 percent, and institutional support, 18 percent. For the year ended June 30, 2010, student aid totaled \$3,091,804 or 12 percent. Operating expenses increased \$1,592,658 over prior year due to increased salary and benefit costs associated with increased enrollment.

Management's Discussion and Analysis For the Fiscal Year Ended June 30, 2010 Unaudited

The Statement of Cash Flows

The primary purpose of the statement of cash flows is to provide information about the cash receipts and cash payments made by the College during the period. The statement of cash flows also helps financial statement readers assess:

- the College's ability to generate future net cash flows,
- the College's ability to meet obligations as they become due, and
- the College's need for external financing.

Major sources of cash inflows included in operating activities are grants and contracts \$3,700,700 and student tuition and fees \$6,273,490. The largest cash outflows for operating activities were to employees, for wages and benefits, \$16,185,621, for student aid, \$3,091,804, for utilities and maintenance, \$2,036,014, and to suppliers, \$1,581,998.

The largest cash receipt in the non-capital financing activities group is the non-operating appropriation from the State of Ohio, \$7,913,165.

Capital Assets

Capital assets, net of accumulated depreciation, totaled \$17,843,054 at June 30, 2010, a net decrease of \$127,578 from the prior year-end. Additions to capital assets during the year totaled \$878,608 and disposals totaled \$83,491. Depreciation expense for the year ended June 30, 2010 amounted to \$923,159. More detailed information about the College's capital assets is presented in note 5 to the financial statements.

Debt

As of June 30, 2010, the College had debt outstanding of \$1,406 for the Child Development Center facility. This represents a decrease of \$49,902 from the previous year total of \$51,308 due to principal payments. The College utilizes private donations and bookstore commissions to fulfill debt obligations. More detailed information about the College's long-term liabilities is presented in notes 9 and 10 to the basic financial statements.

Factors Impacting Future Periods

The College currently receives over \$7.9 million or approximately 31% of the total revenues from state appropriations. The State of Ohio's current continued economic downturn, financial conditions and shortfall of tax revenues continue to be the most significant issues impacting the College and our ability to provide adequate services. North Central State College continues to support the State's commitment to higher education as a vehicle to address the eroding economic standards, increasing unemployment, and the vision of increased access to higher education for every Ohio citizen who wishes to pursue it. This support is reflected in the initiatives set forth in the College's strategic plan and its annual budget development processes.

While the College continues to experience increases in enrollment over the past year and has current projections that this trend will continue, a commitment to maintain the tuition rates at the lowest level possible is founded on the idea that increased state subsidy will continue to offset the services needed to support these new students. It is a primary goal of North Central State College to be innovative in ways to improve access to quality higher education and workforce and community training for the communities we serve. However, the above referenced financial concerns continue to be foremost in the minds of College leadership. Additionally, the College is faced with a conversion of the current quarter-based academic calendar to a semester-based effective Fall term of 2012. This conversion will put additional financial and operational stress on the institution.

Management's Discussion and Analysis For the Fiscal Year Ended June 30, 2010 Unaudited

Final Analysis

North Central State College remains committed to support and work on the 10 year strategic plan outlined for the University System of Ohio while maintaining its leadership in the community, remaining competitive in the market and focused on providing a quality education for our students.

The College is focused on providing high quality and affordable education and to be the key provider and catalyst for a highly skilled workforce for regional employers. This focus includes providing access to higher education through early college programs, offering affordable transfer opportunities to four year institutions and taking advantage of innovative technology for the delivery of education.

The development of our regional workforce is also important to the strategy of the College. This strategy relies on a continued emphasis on regional partnerships and collaborations with other educational institutions and industries. As the College leads this initiative, it's imperative to work with these partners to leverage strengths to better meet the demands of the communities we serve. North Central State College is poised for success.

Contacting the College's Financial Management

This financial report is designed to provide the Ohio Board of Regents, our citizens, taxpayers, investors, and creditors with a general overview of the College's finances and show the College's accountability for the money it received. If you have questions about this report or need additional financial information, contact **J. Brad McCormack**, Vice **President for Business and Administrative Services at 419-755-4702**.

Statement of Net Assets As of June 30, 2010

ASSETS Current Assets	Primary Institution	Component Unit
Cash & Cash Equivalents	\$ 3,051,219	\$ 532,657
Investments	-	1,774,145
Student Accounts Receivable, Net	3,166,438	- · ·
Intergovernmental Receivables	701,238	-
Prepaid expenses & deferred charges	13,778	57,372
Contributions Receivable	· -	1,336,841
Emergency Loan Receivable	-	5,764
Interest in Assets held by Richland Co Foundation	-	250,000
Total Current Assets	6,932,673	3,956,779
Noncurrent Assets		
Restricted Cash & Cash Equivalents	5,004	_
Other Receivables	861,371	_
Capital Assets, net	17,843,054	16,980
Total Noncurrent Assets	18,709,429	16,980
Total Assets	\$ 25,642,102	\$ 3,973,759
LIABILITIES		
Current Liabilities		
Accounts Payable & Accrued Liabilities	\$ 193,961	\$ 35,757
Deferred Income	2,978,021	106,118
Accrued Wages	1,123,615	-
Long-Term Liabilities - Current Portion	1,406	-
Total Current Liabilities	4,297,003	141,875
Noncurrent Liabilities		
Long-Term Liabilties	641,325	_
Total Noncurrent Liabilities	641,325	
		-
Total Liabilities	4,938,328	141,875
NET ASSETS		
Investment in Capital Assets, Net of Related Debt	17,841,648	-
Restricted for		
Nonexpenedable		
Scholarships	-	1,473,906
Expendable		
Student Grants and Scholarships	-	635,285
Unrestricted	2,862,126	1,722,693
Total Net Assets	20,703,774	3,831,884
Total Liabilities & Net Assets	\$ 25,642,102	\$ 3,973,759

See accompanying notes to the basic financial statements.

North Central State College Statement of Revenues, Expenses, and Changes in Net Assets For the Fiscal Year Ended June 30, 2010

REVENUES	Primary	Component
Operating Revenues:	Institution	Unit
Tuition, Fees and Other Student Charges	\$ 6,800,293	\$ -
Federal Grants and Contracts	1,122,558	-
State and Local Grants and Contracts	1,330,624	-
Nongovernmental Grants and Contract	967,978	-
Sales and Services	525,108	-
Contributions	-	355,348
Fundraising	-	337,809
Other Operating Revenue	124,043	9,384
Total Operating Revenues	10,870,604	702,541
EXPENSES		
Operating Expenses		
Educational and General:		
Instruction	10,210,538	-
Academic Support	770,397	112,916
Student Services	1,921,718	-
Institutional Support	4,665,182	-
Operation and Maintenance of Plant	2,639,590	-
Student Aid and Scholarships	3,091,804	162,571
Public Service	1,616,185	-
Depreciation	923,159	-
Other Expenditures	-	240,623
Total Operating Expenses	25,838,573	516,110
Operating Income (Loss)	(14,967,969)	186,431
NONOPERATING REVENUES (EXPENSES)		
State Appropriations	7,913,165	
Federal Grants & Contracts	6,429,747	-
Investment Income, Net	2,869	148,666
Interest on Capital Asset-Related Debt	(3,502)	140,000
Net Nonoperating Revenues (Expenses)	14,342,279	148,666
Net Nonoperating Revenues (Expenses)	14,342,279	146,000
Increase (Decrease) in net assets	(625,690)	335,097
NET ASSETS		
Net Assets, Beginning of Year	21,329,464	3,496,787
Net Assets, End of Year	\$ 20,703,774	\$ 3,831,884

See accompanying notes to the basic financial statements.

North Central State College Statement of Cash Flows For the Fiscal Year Ended June 30, 2010

INCREASE (DECREASE) IN CASH AND CASH EQUIVALENTS Cash Flows from Operating Activities:	Primary Institution
Tuition and Fees	\$6,273,490
Grants and contracts	3,700,700
Payments to suppliers	(1,581,998)
Payments to employees and for benefits	(16,185,621)
Payments for utilities and maintenance	(2,036,014)
Payments for Student Aid	(3,091,804)
Sales and service of educational activities	525,108
Other receipts (payments)	(1,429,493)
Net cash used by operating activities	(13,825,632)
Cash Flows from Non-Capital and Related Financing Activities:	
FFEL Loans Received	6,320,094
FFEL Loans Disbursed	(6,320,094)
Federal Grants & Contracts	6,429,747
State appropriations	7,913,165
Net Cash provided by non-capital and related financing activities	14,342,912
Cash Flows from Capital and Related Financing Activities:	
Purchase of capital assets	(878,608)
Interest paid on capital debt	(3,502)
Principal paid on capital debt	(49,903)
Net cash used by capital and related financing activities	(932,013)
Cash Flows from Investing Activities:	
Interest on investments	2,869
	2,869
Net cash provided by investing activities	2,809
Net increase in cash and cash equivalents	(411,864)
Cash and Cash Equivalents, Beginning of Year	3,468,087
Cash and Cash Equivalents, End of Year	\$3,056,223
RECONCILIATION OF OPERATING LOSS TO NET CASH	
USED BY OPERATING ACTIVITIES:	
Operating Loss	(\$14,967,969)
Adjustments to reconcile operating loss to net	(, , , ,
cash used by operating activities:	
Depreciation	923,159
Loss on Disposal of Assets	83,027
Change in Assets and Liabilities:	
Receivables, Net	(293,086)
Prepaid Expenses	(13,778)
Payables	23,532
Accrued Wages	79,759
Deferred Revenue	320,092
Compensated absences	19,632
Net cash used by operating activities	(\$13,825,632)
The cash used by operating activities	(413,023,032)

See accompanying notes to the basic financial statements.

Notes to the Basic Financial Statements For the Fiscal Year Ended June 30, 2010

NOTE 1-DESCRIPTION OF THE ENTITY

North Central Ohio Technical Institute (the "College") was chartered in 1969 under provisions of Section 3357 of the Ohio Revised Code. This action of the Ohio Board of Regents and the Secretary of State created the Technical College District in the contiguous counties of Ashland, Crawford, and Richland. In August of 1999, the Board of Trustees changed the name of the College to North Central State College. The College is a body politic and corporate established for the purpose of exercising the rights and privileges conveyed to it by the constitution and laws of the State of Ohio.

The College offers associate degree programs and certificate programs that prepare individuals to be technicians and paraprofessionals in business technologies, engineering technologies, health technologies, and public service technologies. The College also offers noncredit continuing education classes and customized contract-training services to companies and employees in the service area. The College is directed by a Board of Trustees, the members of which are public representatives of Ashland, Crawford and Richland Counties.

GASB Statement No. 39, *Determining Whether Certain Organizations Are Component Units*, an amendment of GASB Statement No. 14, was implemented by the College, further clarifies that certain organizations warrant inclusion as part of the financial reporting entity because of the nature and significance of their relationship with the primary government, including their ongoing financial support of the primary government. The College has determined that the North Central State College Foundation (the "Foundation") meets this definition and is therefore included as a discretely presented component unit in the College's financial statements. The Foundation's financial statements have been prepared on the accrual basis of accounting in accordance with generally accepted accounting principles as prescribed by the FASB. See Note 14 for additional disclosures regarding the Foundation.

NOTE 2- SUMMARY OF SIGNIFICANT ACCOUNTING POLICIES

The financial statements of the College have been prepared in conformity with accounting principles generally accepted in the United States of America. The Governmental Accounting Standards Board (GASB) is the accepted standard-setting body for establishing governmental accounting and financial reporting principles. In accordance with GASB Statement No. 20, Accounting and Financial Reporting for Proprietary Funds and Other Governmental Entities That Use Proprietary Fund Accounting, the College does not apply Financial Accounting Standards Board (FASB) pronouncements issued after November 30, 1989, for proprietary activities, unless the GASB amends its pronouncements to specifically adopt FASB pronouncements issued after that date.

The more significant of the College's accounting policies are described below:

- A. <u>Basis of Presentation</u> The College applies GASB Statement No. 34, Basic Financial Statements and Management's Discussion and Analysis for State and Local Governments; GASB Statement No. 35, Basic Financial Statements and Management's Discussion and Analysis for Public Colleges and Universities; GASB Statement No. 37, Basic Financial Statements and Management's Discussion and Analysis for State and Local Governments: Omnibus; and GASB Statement No. 38, Certain Financial Statement Note Disclosures. The financial statement presentation required by GASB Statements No. 34/35 is intended to provide a comprehensive, entity-wide perspective of the College's assets, liabilities, net assets, revenues, expenses, changes in net assets, and cash flows.
- Basis of Accounting The financial statements of the College have been prepared using the economic resources measurement focus and the accrual basis of accounting. Under the accrual basis, revenues are recognized when earned, and expenses are recorded when an obligation has been incurred. Grants and similar items are recognized as revenue as soon as all eligibility requirements imposed by the provider have been met. The College reports as a "business type activity" as defined by GASB Statement No. 34. Business type activities are those that are financed in whole or in part by fees charged to external parties for goods or services. The full scope of the College's activities is considered to be a single business type activity and accordingly, is reported within a single column in the basic financial statements.

Notes to the Basic Financial Statements For the Fiscal Year Ended June 30, 2010

NOTE 2 – SUMMARY OF ACCOUNTING POLICIES (Continued)

- C. <u>Budgetary Process</u> The budget is an annual plan for the financial operations of the College that establishes a basis of control and evaluation of activities financed through the current funds of the College. Formal adoption of the budget into the accounting records is not legally mandated and, thus, the College does not integrate the budget into its accounts.
- D. <u>Cash and Investments</u> For purposes of presentation on the Statement of Net Assets and the Statement of Cash Flows, investments with maturities of three months or less at the time they are purchased are considered to be cash equivalents. During fiscal year 2010, investments were limited to STAR Ohio. These investments are reported as cash equivalents on the Statement of Net Assets. Investments are reported at fair value which is based on quoted market prices.
- *E.* <u>Accounts Receivable</u> Receivables at June 30, 2010, consist primarily of student tuition and fees and grants due from other governments. Student tuition and fees are reported at net using the direct write-off method.
- F. <u>Capital Assets</u> Donated land, buildings, improvements, and equipment are capitalized at estimated fair market value on the date of the gift. The College capitalizes assets other than land and building improvements that have a value or cost in excess of \$2,500 and an expected useful life of one or more years. Land and building improvements that significantly increase the value or useful life of the asset of more than \$12,500 and \$25,000, respectively, are also capitalized. The costs of normal maintenance and repairs that do not add to the value of the asset or materially extend asset lives are not capitalized. Improvements which extend the useful life or increase the capacity or operating efficiency of the asset are capitalized at cost. Infrastructure assets, consisting of sidewalks, parking lots, lighting systems and signage, are capitalized and reported. Capital assets, with the exception of land and construction in progress, are depreciated using the straight-line method and full-month convention over the following useful lives:

Land and Leasehold Improvements	20-30 years
Buildings	40 years
Building Improvements	7-30 years
Equipment	5-20 years
Vehicles	5-10 years
Infrastructure	25 years

- G. <u>Noncurrent Long-Term Liabilities</u> Noncurrent long-term liabilities include bonds payable and compensated absences that will not be paid within the next fiscal year.
- H. <u>Deferred Income</u> Deferred income is principally comprised of receipts relating to tuition and fees received in advance of the sessions that are primarily or fully conducted in the next accounting period. The College recognizes this revenue in the fiscal year that the sessions are predominately conducted.
- I. <u>Compensated Absences</u> GASB Statement No. 16, Accounting for Compensated Absences, specifies that vacation leave and other compensated absences with similar characteristics should be accrued as a liability as the benefits are earned by the employees if both of the following conditions are met:
 - 1. The employees' rights to receive compensation are attributable to services already rendered.
 - 2. It is probable that the employer will compensate the employees for the benefits through paid time off or some other means.

Other compensated absences with characteristics similar to vacation leave are those which are not contingent on a specific event outside the control of the employer and employee. Further, sick leave and other similar compensated absences are those which are contingent on a specific event that is outside the control of the employer and employee. The College has accrued a liability for these compensated absences using the termination method when the following criteria are met:

Notes to the Basic Financial Statements For the Fiscal Year Ended June 30, 2010

NOTE 2 – SUMMARY OF ACCOUNTING POLICIES (Continued)

I. <u>Compensated Absences</u> (Continued)

- 1. The benefits are earned by the employees and it is probable that the employer will compensate the employees for the benefits through cash payments conditioned on the employees' retirement ("termination payments").
- 2. The sick leave liability has been based on the College's past experience of making termination payments for sick leave.

J. Operating and Non-Operating Revenues and Expenses

The College presents its revenues and expenses as operating or non-operating based on recognition definitions per GASB Statement No. 9, Reporting Cash Flows of Proprietary and Nonexpendable Trusts Funds and Governmental Entities That Use Proprietary Fund Accounting. Operating activities are those activities that are necessary and essential to the mission of the College. Operating revenues include all charges to customers, grants received for student financial assistance, and interest earned on loans. Grants received for student financial assistance are considered operating revenues because they provide resources for student charges and such programs are necessary and essential to the mission of the College. Revenues from non-exchange transactions and state appropriations that represent subsidies or gifts to the College, as well as investment income, are considered non-operating since these are investing, capital, or noncapital financial activities. Revenues received for capital financing activities, as well as related expenses, are considered neither operating nor non-operating activities and are presented after non-operating activities on the accompanying Statement of Revenues, Expenses and Changes in Net Assets. The College had no revenues for capital financing activities for the fiscal year ended June 30, 2010.

K. <u>Scholarship Allowances</u>

Student tuition and fees revenue is reported net of scholarship allowances in the accompanying Statement of Revenues, Expenses, and Changes in Net Assets.

The scholarship allowance represents the difference between actual charges for goods and services provided by the College and the amount that is paid by the student or by third parties on the students' behalf. Student financial assistance grants, such as Pell grants, and other federal, state, or nongovernmental programs are recorded as operating revenues in the Statement of Revenues, Expenses, and Changes in Net Assets. To the extent that revenues from these programs are used to satisfy tuition, fees, and other charges, the College has recorded a scholarship allowance discount.

L. Net Assets

The College's net assets are classified as follows:

Invested in Capital Assets, Net of Related Debt – This is comprised of capital assets, net of accumulated depreciation and outstanding principal balances of debt attributable to the acquisition, construction or improvements of those assets.

Unrestricted – Net assets whose use by the College is not subject to externally imposed stipulations. Unrestricted net assets may be designated for specific purposes by action of management or the Board of Trustees or may otherwise be limited by contractual agreements with outside parties.

M. <u>Income Taxes</u> – Income taxes have not been provided on the general operations of the College because, as a state institution, its income is exempt from Federal income taxes under Section 115 of the Internal Revenue Code.

Notes to the Basic Financial Statements For the Fiscal Year Ended June 30, 2010

NOTE 2 – SUMMARY OF ACCOUNTING POLICIES (Continued)

N. <u>Use of Estimates</u> - The preparation of financial statements in conformity with generally accepted accounting principles requires management to make estimates and assumptions that affect the amounts reported in the financial statements and disclosure in the footnotes. Actual results could differ from those estimates.

NOTE 3-CASH AND CASH EQUIVALENTS

A. Policies and Practices - It is the responsibility of the Business and Finance Department to deposit and invest the College's idle funds. The College's practice is to limit investments to United States Treasury notes and bills, collateralized certificates of deposit and repurchase agreements, insured and/or collateralized demand deposit accounts or obligations of other United States agencies for which the principal and interest is guaranteed by the United States Government. The College does not enter into reverse repurchase agreements. The investment and deposit of College monies is governed by the Ohio Revised Code. Investment of the College's monies is restricted to certificates of deposit, savings accounts, money market accounts and the State Treasurer's Investment Pool (STAR Ohio), obligations of the United States Government or certain agencies thereof and certain industrial revenue bonds issued by other governmental entities.

The College may also enter into repurchase agreements with any eligible depository for a period not exceeding thirty days. Public depositories must give security for all public funds on deposit. These institutions may specifically collateralize individual accounts in lieu of amounts insured by the Federal Deposit Insurance Corporation (FDIC), or may pledge a pool of government securities. Repurchase agreements must be secured by the specific government securities upon which the repurchase agreements are based. State law does not require security for the public deposits and investments to be maintained in the College's name.

B. Cash on Hand - At June 30, 2009, the College had \$1,800 in undeposited cash on hand which is reported as part of cash and cash equivalents on the Statement of Net Assets.

C. Deposits - Custodial credit risk is the risk that in the event of a bank failure, the College's deposits may not be returned to it. According to state law, public depositories must give security for all public funds on deposit in excess of those funds that are insured by the Federal Deposit Insurance Corporation (FDIC) or by any other agency or instrumentality of the federal government. These institutions may either specifically collateralize individual accounts in lieu of amounts insured by the FDIC, or may pledge a pool of government securities valued at least 105% of the total value of public monies on deposit at the institution. The College's policy is to deposit money with financial institutions that are able to abide by the laws governing insurance and collateral of public funds.

As of June 30, 2010, the College's bank balance of \$932,291 was either covered by FDIC or collateralized by the financial institution's public entity deposit pool in the manner described above.

D. Investments - The State Treasurer's Investment Pool (STAR Ohio) is an authorized investment under both the College's policy and the Ohio Revised Code.

As of June 30, 2010, the College had the following investment (based on quoted market prices) and maturity (in years):

			Percent of
Investment Type	Fair Value	Less than 1	Portfolio
STAR Ohio	\$2,513,170	\$2,513,170	100%

Interest rate risk: Interest rate risk is the risk that changes in interest rates will adversely affect the fair value of an investment. The College's policy is to invest in allowable investments per the Ohio Revised Code. The Ohio Revised Code limits the purchase of securities to those with a maturity of no more than five years from the date of purchase unless matched to a specific obligation or debt of the College. The College's investment policy also allows the entering into a repurchase agreement with any eligible depository for a period not exceeding thirty days.

Notes to the Basic Financial Statements For the Fiscal Year Ended June 30, 2010

NOTE 3-CASH AND CASH EQUIVALENTS (Continued)

Credit risk: Credit risk is the risk that an issuer or other counterparty to an investment will not fulfill its obligations. The Ohio Revised Code limits investments in commercial paper, corporate bonds and mutual bond funds to the top two ratings issued by nationally recognized statistical rating organizations at the time of purchase. Standard & Poor's has assigned STAR Ohio a rating of AAAm.

Concentration of credit risk: Concentration of credit risk is the risk of loss attributed to the magnitude of a government's investment in a single issuer. The College does not have an investment policy that provides for diversification to avoid concentration in securities of one type or securities of one financial institution. 100% has been invested in STAR Ohio.

Custodial credit risk: For an investment, custodial credit risk is the risk that, in the event of the failure of the counterparty, the government will not be able to recover the value of its investments or collateral securities that are in the possession of an outside party. The College is not exposed to custodial credit risk for its investments.

NOTE 4-RECEIVABLES

Receivables as of June 30, 2010 are summarized as follows:

		Allowance for		
	Gross	Doubtful	Net	Deferred
	Receivable	Accounts	Receivable	Income
Student Accounts	\$3,288,422	\$121,984	\$3,166,438	\$2,933,021
Intergovernmental	701,238	0	701,238	0
Grants	0	0	0	45,000
Other	861,371	0	861,371	0
Total Receivables	\$4,,851,031	\$121,984	\$4,729,047	\$2,978,021

NOTE 5-CAPITAL ASSETS

Capital assets as of June 30, 2010 are summarized as follows:

Cost	Balance 07/01/2009	Additions	Deletions	Balance 06/30/2010
Non-Depreciable Assets	0770172005	11441110110	2000000	00,20,2010
Land	\$225,629	\$0	\$0	\$225,629
Construction in Progress	2,195,862	646,206	(1,705,718)	1,136,350
Total Non-Depreciable Assets	2,421,491	646,206	(1,705,718)	1,361,979
Depreciable Assets				
Land Improvements	724,984	0	0	724,984
Buildings	14,809,029	0	0	14,809,029
Building Improvements	4,998,544	1,748,849	(83,491)	6,663,902
Infrastructure	208,655	0	0	208,655
Leasehold Improvements	2,606,218	0	0	2,606,218
Vehicles	105,760	9,820	0	115,580
Equipment	4,162,202	179,451	0	4,341,653
Total Depreciable Capital Assets	27,615,392	1,938,120	(83,491)	29,470,021
Accumulated Depreciation				
Land Improvements	(516,647)	(35,982)	0	(552,629)
Buildings	(5,488,703)	(342,546)	0	(5,831,249)
Building Improvements	(844,278)	(270,406)	464	(1,114,220)
Infrastructure	(87,643)	(8,346)	0	(95,989)
Leasehold Improvements	(1,219,567)	(111,180)	0	(1,330,747)
Vehicles	(47,377)	(30,252)	0	(77,629)
Equipment	(3,862,036)	(124,447)	0	(3,986,483)
Total Accumulated Depreciation	(12,066,251)	(923,159)	464	(12,988,946)
Capital Assets, Net	\$17,970,632	\$1,661,167	(\$1,788,745)	\$17,843,054

Notes to the Basic Financial Statements For the Fiscal Year Ended June 30, 2010

NOTE 6-STATE SUPPORT

The College is a state-assisted institution of higher education that receives ARRA funds and a student-based subsidy from the State of Ohio. The subsidy is determined annually based upon a formula devised by the Ohio Board of Regents, adjusted to state resources available.

In addition to the student subsidies, the State of Ohio provides the funding for and constructs major plant facilities on the College's campus. The funding is obtained from the issuance of special obligation bonds by the Ohio Public Facilities Commission, which in turn causes the construction and subsequent lease of the facility by the Ohio Board of Regents. Upon completion of the facility, the Board of Regents turns over control to the College which capitalizes the cost thereof. Neither the obligation for the special obligation bonds issued by the Ohio Public Facilities Commission nor the annual debt service charges for principal and interest on the bonds are reflected in the financial statements of the College.

These are currently being funded through appropriations to the Ohio Board of Regents by the Ohio General Assembly. Construction in progress for any portion of the facilities being financed by the state agencies for use by the College is recorded on the College's book of account as costs are incurred.

The facilities are not pledged as collateral for the special obligation bonds. Instead, the bonds are supported by a pledge of monies in the Higher Education Bond Service Fund established in the custody of the Treasurer of State. If sufficient monies are not available from this fund, a pledge exists to assess a special student fee uniformly applicable to students in state-assisted institutions of higher education throughout the State.

Outstanding debt issued by the Ohio Public Facilities Commission is not included on the College's Statement of Net Assets. In addition, the appropriations by the Ohio General Assembly to the Board of Regents for payment of debt services are not shown as appropriation revenue received by the College and the related debt service payments are not recorded in the accounts of the College.

NOTE 7-DEFINED BENEFIT PENSION PLANS

All employees of the College are eligible to participate in one of two cost-sharing, multiple employer defined benefit pension plans. Academic personnel participate in the State Teachers Retirement System and nonacademic personnel participate in the School Employees Retirement System. As further discussed in this note, there is also an alternative retirement plan available.

A. State Teachers Retirement System

State Teachers Retirement System of Ohio (STRS Ohio) is a cost-sharing, multiple-employer public employee retirement system.

STRS Ohio is a statewide retirement plan for licensed teachers and other faculty members employed in the public schools of Ohio or any school, community school, college, university, institution or other agency controlled, managed and supported, in whole or in part, by the state or any political subdivision thereof.

Plan Options – New members have a choice of three retirement plan options. In addition to the Defined Benefit (DB) Plan, new members are offered a Defined Contribution (DC) Plan and a Combined Plan. The DC Plan allows members to allocate all their member contributions and employer contributions equal to 10.5 percent of earned compensation among various investment choices. The Combined Plan offers features of both the DC Plan and the DB Plan. In the Combined Plan, member contributions are allocated to investment choices by the member, and employer contributions are used to fund a defined benefit payment at a reduced level from the regular DB Plan. Contributions into the DC Plan and the Combined Plan are credited to member accounts as employers submit their payroll information to STRS Ohio, generally on a biweekly basis. DC and Combined Plan members will transfer to the Defined Benefit Plan during their fifth year of membership unless they permanently select the DC or Combined Plan.

Notes to the Basic Financial Statements For the Fiscal Year Ended June 30, 2010

NOTE 7-DEFINED BENEFIT PENSION PLANS (Continued)

DB Plan Benefits – Plan benefits are established under Chapter 3307 of the Revised Code. Any member may retire who has (i) five years of service credit and attained age 60; (ii) 25 years of service credit and attained age 55; or (iii) 30 years of service credit regardless of age. The annual retirement allowance, payable for life, is the greater of the "formula benefit" or the "money-purchase benefit" calculation. Under the "formula benefit," the retirement allowance is based on years of credited service and final average salary, which is the average of the member's three highest salary years. The annual allowance is calculated by using a base percentage of 2.2% multiplied by the total number of years of service credit (including Ohio-valued purchased credit) times the final average salary. The 31st year of earned Ohio service credit is calculated at 2.5%. An additional one-tenth of a percent is added to the calculation of every year of earned Ohio service over 31 years (2.6% for 32 years, 2.7% for 33 years and so on) until 100% of final average salary is reached. For members with 35 or more years of Ohio contributing service, the first 30 years will be calculated at 2.5% instead of 2.2%. Under the "money-purchase benefit" calculation, a member's lifetime contributions plus interest at specified rates are matched by an equal amount from other STRS Ohio funds. This total is then divided by an actuarially determined annuity factor to determine the maximum annual retirement allowance.

DC Plan Benefits – Benefits are established under Sections 3307.80 to 3307.89 of the Revised Code. For members who select the DC Plan, all member contributions and employer contributions at a rate of 10.5% are placed in an investment account. The member determines how to allocate the member and employer money among various investment choices. A member is eligible to receive a retirement benefit at age 50 and termination of employment. The member may elect to receive a lifetime monthly annuity or a lump-sum withdrawal. Employer contributions into members' accounts are vested after the first anniversary of the first day of paid service. Members in the DC Plan who become disabled are entitled only to their account balance. If a member dies before retirement benefits begin, the member's designated beneficiary is entitled to receive the member's account balance.

Combined Plan Benefits – Member contributions are allocated by the member, and employer contributions are used to fund a defined benefit payment. A member's defined benefit is determined by multiplying 1% of the member's final average salary by the member's years of service credit. The defined benefit portion of the Combined Plan payment is payable to a member on or after age 60. The defined contribution portion of the account may be taken as a lump sum or converted to a lifetime monthly annuity at age 50.

Eligible faculty of Ohio's public colleges and universities may choose to enroll in either STRS Ohio or an alternative retirement plan (ARP) offered by their employer. Employees have 120 days from their employment date to select a retirement plan.

A retiree of STRS Ohio or another Ohio public retirement system is eligible for reemployment as a teacher following the elapse of two months from the date of retirement. Contributions are made by the reemployed member and employer during the reemployment. Upon termination of reemployment or age 65, whichever comes later, the retiree is eligible for an annuity benefit or equivalent lump-sum payment in addition to the original retirement allowance. Effective April 11, 2005, a reemployed retiree may alternatively receive a refund of only member contributions with interest before age 65, once employment is terminated.

Benefits are increased annually by 3% of the original base amount for Defined Benefit Plan participants.

The Defined Benefit and Combined Plans offer access to health care coverage to eligible retirees who participated in the plans and their eligible dependents. Coverage under the current program includes hospitalization, physicians' fees, prescription drugs and partial reimbursement of monthly Medicare Part B premiums. By Ohio law, health care benefits are not guaranteed.

Notes to the Basic Financial Statements For the Fiscal Year Ended June 30, 2010

NOTE 7-DEFINED BENEFIT PENSION PLANS (Continued)

A Defined Benefit or Combined Plan member with five or more years' credited service who becomes disabled may qualify for a disability benefit. Eligible spouses and dependents of these active members who die before retirement may qualify for survivor benefits. A death benefit of \$1,000 is payable to the beneficiary of each deceased retired member who participated in the Defined Benefit Plan. Death benefit coverage up to \$2,000 can be purchased by participants in the DB, DC or Combined Plans. Various other benefits are available to members' beneficiaries.

Chapter 3307 of the Revised Code provides statutory authority for member and employer contributions. For the fiscal years ended June 30, 2010, 2009, and 2008, plan members were required to contribute 10 percent of their annual covered salaries. The College was required to contribute 14 percent; 13 percent was the portion used to fund pension obligations. Contribution rates are established by STRS Ohio, upon recommendations of its consulting actuary, not to exceed statutory maximum rates of 10% for member and 14% for employers.

The College's required contributions for pension obligations to STRS Ohio for the fiscal years ended June 30, 2010, 2009, and 2008 were \$862,670, \$765,699, and \$710,932, respectively; equal to the required contributions for each fiscal year.

STRS Ohio issues a publicly available, stand-alone financial report that includes financial statements and required supplementary information. That report may be obtained by writing to STRS Ohio, 275 E. Broad St., Columbus, OH 43215-3771 or by calling (888) 227-7877, or by visiting the STRS Ohio website at www.strsoh.org.

B. School Employees Retirement System

The College contributes to the School Employees Retirement System (SERS), a cost-sharing multiple employer defined benefit pension plan. SERS provides retirement and disability benefits, annual cost-of-living adjustments, and death benefits to plan members and beneficiaries. Authority to establish and amend benefits is provided by Chapter 3309 of the Ohio Revised Code. SERS issues a publicly available, stand-alone financial report that includes financial statements and required supplementary information. That report may be obtained by writing to the School Employees Retirement System, 300 East Broad Street, Suite 100, Columbus, Ohio 43215-3746 or by calling toll free (800) 878-5853. It is also posted on SERS' website, www.ohsers.org, under *Employers/Audit Resources*.

Plan members are required to contribute 10 percent of their annual covered salary and the College is required to contribute at an actuarially determined rate. The current College rate is 14 percent of annual covered payroll. A portion of the College's contribution is used to fund pension obligations with the remainder being used to fund health care benefits; for fiscal year 2009, 9.84 percent of annual covered salary was the portion used to fund pension obligations. The contribution requirements of plan members and employers are established and may be amended, up to statutory maximum amounts, by the SERS' Retirement Board. The College's required contributions for pension obligations to SERS Ohio for the fiscal years ended June 30, 2010, 2009, and 2008 were \$488,083, \$37,532, and \$365,256, respectively; equal to the required contributions for each fiscal year.

C. Alternative Retirement Plan

Ohio Amended Substitute House Bill 586 (Ohio Revised Code 3305.2) became effective March 31, 1998, authorizing an alternative retirement system for academic and administrative college employees of public institutions of higher education, who are currently covered by the School Employees Retirement System or State Teachers Retirement System. The College Board of Trustees adopted such plan effective March 24, 1999. This plan is a defined contribution plan under IRS section 401(a).

Notes to the Basic Financial Statements For the Fiscal Year Ended June 30, 2010

NOTE 7-DEFINED BENEFIT PENSION PLANS (Continued)

Eligible employees (those who are full-time and salaried) have 120 days from their date of hire to make an irrevocable election to participate in the alternate retirement plan. Under this plan, employees who would have otherwise been required to be in SERS or STRS and who elect to participate in the alternate retirement program must contribute the employee's share of retirement contributions (10% SERS, 10% STRS) to one of eight private providers approved by the State Department of Insurance. The legislation mandates that the employer must contribute 3.5% to the Retirement System to which the employee would have otherwise belonged. The College also contributes what would be the employer's share of the appropriate retirement system, less the aforementioned 3.5%, to the private provider selected by the employee. The College plan provides these employees with immediate plan vesting. The total employer contributions to the alternative retirement plan for the years ended June 30, 2010, 2009, and 2008 were \$238,143, \$207,147, and \$230,306, respectively.

NOTE 8-POSTEMPLOYMENT BENEFITS

The College provides access to health care coverage to retirees who participated in the Defined Benefit or Combined Plans and their dependents through the State Teachers Retirement System (STRS), and to retired non-certified employees and their dependents through the School Employees Retirement System (SERS). Benefit provisions and the obligations to contribute are established by the Systems based on authority granted by State statute. Both systems are funded on a pay-as-you-go basis.

A. State Teachers Retirement System

STRS Ohio administers a pension plan that is comprised of: a defined benefit plan; a self-directed defined contribution plan and a combined plan which is a hybrid of the defined benefit and define contribution plan.

Ohio law authorizes STRS Ohio to offer a cost-sharing, multiple-employer health care plan. STRS provides access to health care coverage to eligible retirees who participated in the defined benefit or combined plans. Coverage under the current program includes hospitalization, physicians' fees, prescription drugs and reimbursement of monthly Medicare Part B premiums. Pursuant to Section 3307 of the Ohio Revised Code, the Retirement Board has discretionary authority over how much, if any, of the associated health care costs will be absorbed by STRS Ohio. All benefit recipients, for the most recent year, pay a portion of the health care costs in the form of a monthly premium.

STRS Ohio issues a stand-alone financial report. Interested parties can view the most recent Comprehensive Annual Financial Report by visiting www.strsoh.org or by requesting a copy by calling toll-free 1-888-227-7877.

Under Ohio law, funding for post-employment health care may be deducted from employer contributions. The 14 percent employer contribution rate is the maximum rate established under Ohio law. Of the 14 percent employer contribution rate, 1 percent of covered payroll was allocated to post-employment health care for the years ended June 30, 2010, 2009 and 2008. For the College, these amounts equaled \$61,619, \$56,723, and \$54,693 for fiscal years 2010, 2009, and 2008, respectively.

B. School Employees Retirement System

In addition to a cost-sharing multiple employer defined benefit pension plan, the School Employees Retirement System of Ohio (SERS) administers two postemployment benefit plans.

Medicare Part B Plan

The Medicare B plan reimburses Medicare Part B premiums paid by eligible retirees and beneficiaries as set forth in Ohio Revised Code 3309.69. Qualified benefit recipients who pay Medicare Part B premiums may apply for and receive a monthly reimbursement from SERS. The reimbursement amount is limited by statute to the lesser of the January 1, 1999 Medicare Part B premium or the current premium. The Medicare Part B premium for calendar year 2010 was \$96.40 for most participants, but could be as high as \$353.60 per month depending on their income; SERS' reimbursement to retirees was \$45.50.

Notes to the Basic Financial Statements For the Fiscal Year Ended June 30, 2010

NOTE 8-POSTEMPLOYMENT BENEFITS (Continued)

The Retirement Board, acting with the advice of the actuary, allocates a portion of the current employer contribution rate to the Medicare B Fund. For fiscal years 2010, 2009, and 2008, the actuarially required allocations were 0.76 percent, 0.75 percent, and 0.66 percent, respectively. For the College, contributions for the years ended June 30, 2010, 2009, and 2008 were \$29,025, \$28,775, and \$24,549, respectively, which equaled the required contributions for those years.

Health Care Plan

Ohio Revised Code 3309.375 and 3309.69 permit SERS to offer health care benefits to eligible retirees and beneficiaries. SERS' Retirement Board reserves the right to change or discontinue any health plan or program. SERS offers several types of health plans from various vendors, including HMOs, PPOs, medicare advantage, and traditional indemnity plans. A prescription drug program is also available to those who elect health coverage. SERS employs two third-party administrators and a pharmacy benefit manager to manage the self-insurance and prescription drug plans, respectively.

The Ohio Revised Code provides the statutory authority to fund SERS' post-employment benefits through employer contributions. Active members do not make contributions to the post-employment benefit plans.

The Health Care Fund was established under, and is administered in accordance with, Internal Revenue Code 105(e). Each year after the allocation for statutorily required benefits, the Retirement Board allocates the remainder of the employer 14 percent contribution to the Health Care Fund. At June 30, 2010, 2009, and 2008, the health care allocation was .46 percent, 4.16 percent, and 4.18 percent, respectively.

An additional health care surcharge on employers is collected for employees earning less than an actuarially determined minimum compensation amount, pro-rated according to service credit earned. Statutes provide that no employer shall pay a health care surcharge greater than 2 percent of that employer's SERS-covered payroll; nor may SERS collect in aggregate more than 1.5 percent of the total statewide SERS-covered payroll for the health care surcharge. For fiscal year 2010, the minimum compensation level was established at \$35,800. For the College, the amounts contributed to fund health care benefits, including the surcharge, during fiscal year 2010, 2009, and 2008 equaled \$75,274, \$215,523, and \$211,767, respectively.

The SERS Retirement Board establishes the rules for the premiums paid by the retirees for health care coverage for themselves and their dependents or for their surviving beneficiaries. Premiums vary depending upon the plan selected, qualified years of service, Medicare eligibility, and retirement status.

The financial reports of SERS' Health Care and Medicare B plans are included in its *Comprehensive Annual Financial Report*. The report can be obtained by contacting SERS, 300 East Broad Street, Suite 100, Columbus, Ohio 43215-3746 or by calling toll free (800) 878-5853. It is also posted on SERS website at www.ohsers.org under Employers/Audit Resources.

NOTE 9-LONG-TERM LIABILITIES

Changes in long-term liabilities are as follows:

	Balance			Balance	Current
	July 1, 2009	Additions	Reductions	June 30, 2009	Portion
Compensated Absences	\$621,693	\$641,325	(\$621,693)	\$641,325	\$0
Bond Payable	51,308	0	(49,902)	1,406	1,406
Total Long-Term	\$673,001	\$641,325	(\$671,595)	\$642,731	\$1,406

NOTE 10-BONDS PAYABLE

Bonds payable at June 30, 2010 consisted of the following:

Refunding revenue bonds, Series 1995; principal and interest payable in annual installments of \$53,405; bearing interest at 7.0 percent; final payment scheduled June 1, 2010. The original amount of the bond issue was \$575,000. Due to an adjustment in the payment schedule, the final payment amount did not reflect the entire outstanding principal resulting in a remaining balance to be satisfied in the coming fiscal year.

The College has pledged future revenues, net of specified operating expenses, to repay \$575,000 in refunding revenue bonds issued in 1995. Proceeds from the bonds provided financing for certain capital asset improvements for the College. The bonds are payable solely from College net revenues and are payable through 2010. Annual principal and interest payments on the bonds are expected to require approximately 4 percent of net revenues. The total principal and interest remaining to be paid on the bonds is \$1,504. Principal and interest paid for the current year and total College net revenues (exclusive of depreciation and interest expense) were \$53,406 and \$300,506, respectively.

Maturity of outstanding debt is as follows:

Fiscal Year Ending June 30,	Principal	Interest
2011	\$1,406	\$98
Total	\$1,406	\$98

NOTE 11-OPERATING EXPENSES BY FUNCTION AND NATURAL CLASS

]	Payroll and	Sı	applies and	Ţ	Utilities and	Stu	dent Aid and	I	Depreciation			
		Benefits	Otl	ner Services	N	Maintenance	S	Scholarship		Expense	Ot	her Expense	Total
Instruction	\$	8,982,683	\$	837,896	\$	-	\$	-	\$	-	\$	389,959	\$ 10,210,538
Academic support		469,850		31,362		193,631		-		-		75,554	770,397
Student services		1,718,353		104,267		48,408		-		-		50,690	1,921,718
Institutional support		2,856,855		511,812		195,394		-		-		1,101,121	4,665,182
Operation & maintenance of plant		883,354		80,981		1,608,336		-		-		66,919	2,639,590
Student aid		-		-		-		3,091,804		-		-	3,091,804
Public service		1,373,917		98,709		-		-		-		143,559	1,616,185
Depreciation		-		-		-		-		923,159		-	923,159
													_
Total operating expenses	\$	16,285,012	\$	1,665,027	\$	2,045,769	\$	3,091,804	\$	923,159	\$	1,827,802	\$ 25,838,573

NOTE 12-CONTINGENCIES

A. Federal and State Grants

The College participates in certain state and federally-assisted grant programs. These programs are subject to financial and compliance audits by the grantors or their representatives. In the opinion of the College, no material grant disbursements will be disallowed.

B. <u>Litigation</u>

The College is a defendant in various lawsuits. Although the outcome of these lawsuits is not presently determinable, it is the opinion of the College's counsel that resolutions of these matters will not have a material adverse effect on the financial condition of the College.

Notes to the Basic Financial Statements For the Fiscal Year Ended June 30, 2010

NOTE 13-RISK MANAGEMENT

The College is exposed to various risks of loss related to torts; theft; damage to or destruction of assets; errors and omissions; employee injuries; and natural disasters. By maintaining comprehensive insurance coverage with private carriers, the College has addressed these various types of risk. Settled claims have not exceeded this insurance coverage in any of the past three fiscal years. There has not been a significant reduction of coverage from the prior fiscal year.

NOTE 14- COMPONENT UNIT DISCLOSURES- NORTH CENTRAL STATE COLLEGE FOUNDATION

DESCRIPTION OF THE FOUNDATION

North Central State College Foundation, Inc. (the Foundation) financial statements have been prepared on an accrual basis of accounting. The Foundation is a not-for-profit organization established in accordance with Section 501(c) (3) of the Internal Revenue Code. The Foundation operates under a Board of Trustees who is appointed, not to be less than twelve, but not to exceed forty members. The Foundation is organized primarily to engage in activities and programs to provide support and services to the North Central State College (the College).

SUMMARY OF SIGNIFICANT ACCOUNTING POLICIES

Contributions

The Foundation reports contributions in accordance with Statement of Financial Accounting Standards (SFAS) No. 116, *Accounting for Contributions Received and Contributions Made*. SFAS No. 116 requires that unconditional promises to give, with payments due in future periods, be recorded as receivables and support in either unrestricted, temporarily restricted, or permanently restricted net assets as appropriate in the period received at their net present value. The accumulated discount of net present value of the pledge is accounted for as contribution income of the related class of net assets. Conditional promises to give are not recorded as support until the condition upon which they depend has been substantially met by the Foundation.

Financial Statement Presentation

SFAS No. 117, *Financial Statements of Not-For-Profit Organizations*, requires that the amounts for each of three classes of net assets: unrestricted, temporarily restricted and permanently restricted, be presented in an aggregated statement of financial position and that the amounts of changes in each of those classes of net assets be presented in a statement of activities. This statement requires that resources be classified into three net asset categories according to donor-imposed restrictions. A description of each of the categories is as follows:

Unrestricted Net Assets

Assets which are free of donor-imposed restrictions; all revenues, expenses, gains and losses that are not changes in temporarily or permanently restricted net assets.

Temporarily Restricted Net Assets

Assets which include gifts and pledges receivable for which donor-imposed restrictions have not been met and for which the ultimate purpose of the proceeds are not permanently restricted.

Permanently Restricted Assets

Assets that are subject to restrictions of gift instruments requiring that the principal be invested in perpetuity. The income from these assets is included in the investment income of unrestricted and restricted funds, as appropriate, in the accompanying Statement of Activities.

When a donor restriction expires, that is, when a stipulated time restriction expires or purpose restriction is accomplished, restricted net assets are reclassified to unrestricted net assets and reported in the Statement of Activities as net assets released from restrictions.

With the exceptions of the necessary presentation adjustments to conform to the College's GASB reporting format, no modifications have been made to the Foundation's financial information in the College's financial report.

Notes to the Basic Financial Statements For the Fiscal Year Ended June 30, 2010

NOTE 14- COMPONENT UNIT DISCLOSURES- NORTH CENTRAL STATE COLLEGE FOUNDATION (Continued)

Cash and Cash Equivalents

The Foundation considers all highly liquid investments with a maturity of three months or less to be cash equivalents.

Investments

The Foundation reports investments in accordance with SFAS No. 124, *Accounting for Certain Investments Held by Not-for-Profit Organizations*. Investments in marketable securities with readily determined fair values and all investments in debt securities are reported at their fair values in the Statement of Net Assets. Unrealized gains and losses are included in the change in net assets. Investments of the unrestricted, temporarily restricted, and permanently restricted funds are pooled for making investment transactions and are carried at market value. Interest and dividend income, as well as realized and unrealized gains and losses, are allocated to unrestricted, temporarily restricted, and permanently restricted funds.

Donated Service and Facilities

The Foundation has no employees or property (other than cash and investments). Substantially all clerical and management duties are presently performed by business office personnel who are employees of North Central State College, utilizing equipment and facilities of North Central State College.

For accounting purposes, the value of facilities is considered immaterial and it has not been recognized in the financial statements. However, the value of the services provided by College personnel have been recognized in the Statement of Revenues, Expenses, and Changes in Net Assets as academic support expenses as required by SFAS 116.

Contributions Receivable

Contributions received, including unconditional promises to give, are recognized as revenue by net asset class when the donor's commitment is received. Unconditional promises are recognized at the estimated present value of the future cash flows, net of allowances (fair value). Promises designated for future periods or restricted by the donor for specific purposes are reported as temporarily restricted or permanently restricted support. However, if a restriction is fulfilled in the same time period in which the contribution is received, the Foundation reports the support as unrestricted. Conditional promises are recorded when donor stipulations are substantially met. The Foundation requires an initial minimum balance of \$10,000 to establish a scholarship fund.

Prepaid Expenses

Certain payments to vendors for fundraising activities reflect costs applicable to future accounting periods and are recorded as prepaid items.

Capital Assets

Capital assets acquired by the Foundation consist of office equipment. All expenditures for capital assets in excess of \$1,000 are capitalized. Depreciation expense is computed using the straight-line method over the estimated useful lives of the assets not to exceed ten years.

Deferred Revenue

Deferred revenue results from various fundraising activities. It represents amounts received from sponsors, vendors, and sales of admission tickets in advance. Deferred revenue is recognized as revenue in the period that the fundraising activity actually occurs.

Estimates

The preparation of the financial statements in conformity with generally accepted accounting principles requires management to make estimates and assumptions that affect the amounts reported in the financial statements and related notes. Actual results may differ from those estimates.

Notes to the Basic Financial Statements For the Fiscal Year Ended June 30, 2010

NOTE 14- COMPONENT UNIT DISCLOSURES- NORTH CENTRAL STATE COLLEGE FOUNDATION (Continued)

INVESTMENTS

The various investments in fixed income securities, mutual funds and other investment securities are exposed to various risks, such as interest rate, market fluctuations, and credit risks. Due to the level of risk associated with certain investment securities, it is at least reasonably possible that changes in values of investment securities could occur in the near term and those changes could materially affect the amounts reported in the financial statements.

At June 30, 2010, investments consisted of the following:

	_	Maturity				
	Market/ Carrying Value	Less than One Year	1-2 Years	3-5 Years	6-7 Years	
Money Market Investments –						
U.S. Government Obligations	\$54,792	\$54,792	\$0	\$0	\$0	
State & Municipal Bonds	166,157	166,157	0	0	0	
Mutual Funds - Fixed Income Corporations	521,934	0	236,009	179,484	106,441	
Mutual Funds - Equity Securities	1,031,262	1,031,262	0	0	0	
Total	\$1,774,145	\$1,252,211	\$236,009	\$179,484	\$106,441	

The Foundation determines the fair market values of its financial instruments based on the fair value hierarchy established in SFAS No. 157, which requires an entity to maximize the use of observable inputs and minimize the use of unobservable inputs when measuring fair value. Observable inputs are inputs that reflect the assumptions market participants would use in pricing the asset or liability developed based on market data obtained from sources independent of the reporting entity. Unobservable inputs are inputs that reflect the Foundation's own assumptions based on market data and on assumptions that market participants would use in pricing the asset or liability developed based on the best information available in the circumstances. The Standard describes three levels within its hierarchy that may be used to measure fair value:

Level 1 Inputs: Quoted prices (unadjusted) for identical assets or liabilities in active markets that the entity has the ability to access as of the measurement date.

Level 2 Inputs: Significant other observable inputs other than Level 1 quoted prices such as quoted prices for similar assets or liabilities; quoted prices in markets that are not active; or other inputs that are observable or can be corroborated by observable market data.

Level 3 Inputs: Significant unobservable inputs that reflect a reporting entity's own assumptions about the assumptions that market participants would rise in pricing an asset or liability.

Notes to the Basic Financial Statements For the Fiscal Year Ended June 30, 2010

NOTE 14- COMPONENT UNIT DISCLOSURES- NORTH CENTRAL STATE COLLEGE FOUNDATION (Continued)

The fair value of investments held by the Foundation at June 30, 2010 is summarized as follows:

Act for Id	tive Markets lentical Assets	Significant Other Observable Inputs (Level 2)		Significant Unobservable Inputs (Level 3)		
_						
\$	54,792	\$	-	\$	-	
	166,157		-		-	
	521,934		-		-	
	1,031,262		-		-	
\$	1,774,145	\$	=	\$	=	
	Act for Id	166,157 521,934 1,031,262	Active Markets for Identical Assets (Level 1) \$ 54,792 \$ 166,157 521,934 1,031,262	Active Markets for Identical Assets (Level 1) \$ 54,792 \$ - 166,157 - 521,934 - 1,031,262 -	Active Markets for Identical Assets (Level 1) Other Observable Inputs (Level 2) (Level 2) \$ 54,792 \$ - \$ 166,157 - 521,934 - 1,031,262	

CONTRIBUTIONS RECEIVABLE

Unconditional promises to give are included in the financial statements as contributions receivable and contributions of the appropriate net asset category. Unconditional promises to give that are expected to be collected within one year are recorded at net realizable value. Unconditional promises to give that are expected to be collected in future years are recorded at the present value of their estimated future cash flows. The discount rate on those amounts is computed using a risk free interest rate applicable to the years in which the promises are to be received. The discount rate used for the year ended June 30, 2010 was 3.25%. The amortization of the discount is included in contribution revenue. Conditional promises to give are not included as support until conditions of those promises have been met.

Contributions receivable consisted of the following at June 30, 2010:

Unconditional promises to give before unamortized discount and allowance for uncollectible contributions:

Unrestricted	\$1,348,387
Temporarily restricted	35,817
Permanently restricted	260,432
Gross unconditional promises to give	1,644,636
Less: Unamortized discount	(143,328)
Less: Allowance for uncollectible contributions	(164,463)
Net Unconditional promises to give	\$1,336,841
Amounts due:	
Less than one year	\$1,336,841

Notes to the Basic Financial Statements For the Fiscal Year Ended June 30, 2010

NOTE 14- COMPONENT UNIT DISCLOSURES- NORTH CENTRAL STATE COLLEGE FOUNDATION (Continued)

TEMPORARILY RESTRICTED NET ASSETS

Net assets were released from donor restrictions by incurring expenses satisfying the purpose restriction specified by donors.

Scholarships for Students	\$99,247
Bad Debt	2,282
Amortization	3,237
Other Expense	75,628
Total Released Net Assets	\$180,394

Temporarily and permanently restricted net assets are those whose use by the Foundation has been limited by donors to a specific time period or purpose. Temporarily restricted net assets are available for providing scholarships to the College's students, providing professional development funds to the College staff and purchasing equipment for the benefit of the College. Permanently restricted net assets are restricted to investment in perpetuity and the income from which is expendable for scholarships to the College's students.

The different types of temporarily restricted net assets are classified as follows:

Scholarships for Students:	
ADA Ford Education al Aid	\$1,676
Ambassador Scholarship	5,250
Alumni Scholarship	2,543
Brown Scholarship	436
Cardwell/Near Scholarship	877
Cobey Scholarship	2,251
Carter Memorial	2,620
Coleman Scholarship	1,172
Dean's Fund	3,000
Emerson Scholarship	13,024
Entrepreneur Fund	11,543
Equipment	22,217
Faculty Scholarship	1,300
Fallerius Addition	4,550
G-R Civic Scholarship	1,843
Garber Scholarship	3,826
Galion FOP Scholarship	1,128
General NC State Scholarships	20,328
Gimbel-Health Chair	10,013
Gimble Scholarships	5,095
Gorman Fund	25,429
Gorman-Rupp Scholarship	4,413
Gubkin Scholarship	1,309
CC-Entrepreneur	33,751
CC-Entrepreneur Scholarships	8,754
Kroger Scholarship	2,759
Haring Scholarship	2,585
Innovation Fund	62,830
KMU Scholarship	1,081
Mansfield University	3,945

North Central State College Notes to the Basic Financial Statements For the Fiscal Year Ended June 30, 2010

$\frac{\textbf{NOTE 14-COMPONENT UNIT DISCLOSURES-NORTH CENTRAL STATE COLLEGE FOUNDATION}{\textbf{(Continued)}}$

Necessities Fund	36,500
Necessities – Crawford	9,000
Necessities – Shelby	1,000
Nursing Scholarship	17,186
Orange and Blue Scholarship	9,317
Phillips E Troop	3,415
Phillips Fund	4,000
Pres Emeritus Scholarship	1,570
Preston Scholarship	2,845
PTA Fund	500
Rable Machine Scholarship	2,634
Radiology Merit Scholarship	5,091
RR Donnelley	4,000
Welsh Scholarship	4,354
Tech Prep	3,650
Other (Receivable Pledges)	18,675
Richland County Foundation	250,000
Total Temporarily Restricted	\$635,285

PERMANENTLY RESTRICTED NET ASSETS

Endowment Scholarships for Students:

Endowment benotatismps for betateness	
ADA Ford Educational Aid Fund	\$20,000
Alumni	11,267
Brown/Respiratory	10,000
Cardwell/Neer	10,000
Carter Memorial Endowment	31,267
Cobey Scholarship	19,201
Coleman Scholarship	10,004
Emerson Scholarship	94,412
Faculty Scholarship	10,402
G-R Civic Scholarship	20,463
Galion FOP	10,000
Garber Scholarship	27,501
Gimble Health Chair	350,000
Gorman-Rupp Scholarship	51,661
Gubkin Scholarship	6,310
Haring Scholarship	22,334
KMU Scholarship	5,382
Kroger Scholarship	31,129
Necessities	58,480
Necessities – Crawford	31,250
Necessities – Crawford	11,466
Nursing Scholarship	213,522

Notes to the Basic Financial Statements For the Fiscal Year Ended June 30, 2010

NOTE 14- COMPONENT UNIT DISCLOSURES- NORTH CENTRAL STATE COLLEGE FOUNDATION (Continued)

Endowment Scholarships for Students:

Orange and Blue Scholarship	67,358
Phillips	28,000
Presidents Emeritus Endowment	20,320
Preston Endowment	30,321
PTA Fund	7,040
Welsh Scholarship	47,678
Entrepreneur Endowment (Y.E.S.)	31,492
Restricted Contributions	185,646
Total Permanently Restricted	\$1,473,906

Interpretation of UPMIFA: The Foundation has interpreted the Uniform Prudent Management of Institutional Funds Act ("UPMIFA") as requiring the preservation of the fair value of the original gift as of the gift date of the donor-restricted endowment funds absent explicit donor stipulations to the contrary.

As a result of this interpretation, Foundation classifies as permanently restricted net assets (a) the original value of gifts donated to the permanent endowment, (b) the original value of subsequent gifts to the permanent endowment, and (c) accumulations to the permanent endowment made in accordance with the direction of the applicable donor gift instrument at the time the accumulation is added to the fund. The remaining portion of the donor-restricted endowment fund that is not classified in permanently restricted net assets is classified as temporarily restricted net assets until those amounts are appropriated for expenditure by the Foundation in a manner consistent with the standard of prudence prescribed by UPMIFA.

In accordance with UPMIFA, the Foundation considers the following factors in making a determination to appropriate or accumulate donor-restricted endowment funds:

- (1) The duration and preservation of the fund
- (2) The purposes of the organization and the donor-restricted endowment fund
- (3) General economic conditions
- (4) The possible effect of inflation and deflation
- (5) The expected total return from income and the appreciation of investments
- (6) Other resources of the organization
- (7) The investment policies of the organization

Funds with Deficiencies: From time to time, the fair value of assets associated with individual donor restricted endowment funds may fall below the level that the donor or UPMIFA requires the Foundation to retain as a fund of perpetual duration. Deficiencies of this nature that are in excess of related temporarily restricted amounts are reported in unrestricted net assets. The Foundation did not have any deficiencies of this nature as of June 30, 2009.

RICHLAND COUNTY FOUNDATION

During 1991, the Foundation established a "Direct Fund" in which an irrevocable gift was made to the Richland County Foundation. This fund is identified by the Richland County Foundation as the North Central State College Foundation "Endowment Fund" and is subject to the provisions contained within the fund agreement dated December 31, 1991. This fund is the property of the Richland County Foundation, whereby, those funds will be held in perpetuity, and the investment income will be distributed to the Foundation annually to benefit the North Central State College. One of the provisions in this fund agreement, the variance power, concerns the power to vary some of the terms of the agreement. As defined by United States Treasury Regulations, the Richland County Foundation has the right to modify the terms of the fund agreement if in the judgment of the Richland County Foundation's

Notes to the Basic Financial Statements For the Fiscal Year Ended June 30, 2010

NOTE 14- COMPONENT UNIT DISCLOSURES- NORTH CENTRAL STATE COLLEGE FOUNDATION (Continued)

Board of Trustees, the restrictions and conditions in the agreement become unnecessary, incapable of fulfillment, or inconsistent with the charitable needs of the community.

In accordance with SFAS No. 136, *Transfers of Assets to a Not-for-Profit Organization or Charitable Trust that Raises or Hold Contributions for Others*, the portion of this fund contributed by the Foundation is considered a reciprocal transfer because the Foundation is also the beneficiary of this fund. This balance is shown on the Richland County Foundation's Statement of Financial Position as a liability called "Funds Held as Agency Endowments". This amounted to \$250,000 at June 30, 2010.

Also, under SFAS No. 136, the portion of this fund contributed by unrelated third party donors is considered a contribution to the Richland County Foundation and is included in the net assets of Richland County Foundation. The amount recognized in the Statement of Financial Position of the Richland County Foundation at June 30, 2010 totaled \$241,811.

INCOME TAXES

The Foundation is a not-for-profit corporation as described in Section 501 (c) (3) of the Internal Revenue Code, and the organization is exempt from federal and state income taxes.

RELATED PARTY

As previously described in Note 14, the Foundation is affiliated with the College. During the year ended June 30, 2010, the College provided the Foundation with professional services valued at \$112,916. The value of those services is included as personnel reimbursement expenses in the financial statements.

During the year ended June 30, 2010, the Foundation provided scholarships and support to the College of \$162,571.

North Central State College Schedule of Federal Awards Expenditures For the Fiscal Year Ended June 30, 2010

Federal Grantor/		Describer of	
Pass Through Grantor Program Title	CFDA #	Pass Through Entity Number	Disbursements
		j	
United States Department of Education			
Student Financial Assistance Programs Cluster: Federal Supplemental Educational Opportunity Grants	84.007	N/A	\$69,875
Federal Family Education Loans	84.007	N/A N/A	6,320,094
Federal Work-Study Program	84.032	N/A N/A	114,979
Federal Pell Grant Program	84.063	N/A	6,428,239
Academic Competitiveness Grants	84.375	N/A	13,609
Total Federal Student Financial Assistance Programs Cluster	01.575	10/11	12,946,796
Passed Through the Ohio Department of Education:			
Vocational Education - Basic Grants to States	84.048	VECPIII-P2002-505	221,573
Tech-Prep Education	84.243	3ETC	222,441
State Fiscal Stabilization Fund - ARRA	84.394	N/A	1,133,225
Total Passed Through the Ohio Department of Education			1,577,239
Total United States Department of Education			14,524,035
United States Department of Labor			
Passed Through Ohio Bureau of Employment Services:			
Trade Adjustment Assistance	17.245	70502-038	133,073
Passed Through Ohio Department of Education:			
WIA Adult Program	17.258	WFHS	284,869
Total United States Department of Labor			417,942
United States Department of Health and Human Services			
Head Start	93.600	N/A	414,243
Head Start - ARRA	93.708	N/A	18,394
Total United States Department of Health and Human Services			432,637
United States Department of Agriculture			
Passed Through the Ohio Department of Education			
Child and Adult Care Food Program	10.558	CCCN/CCMN/LUCN	49,667
Total United States Department of Agriculture			49,667
Total Federal Financial Assistance			\$15,424,281

Legend:

 $\ensuremath{\text{N/A}}$ - Direct from the federal government.

See accompanying notes to the schedule of federal awards expenditures.

Notes to the Schedule of Federal Awards Expenditures For the Fiscal Year Ended June 30, 2010

NOTE 1 – BASIS OF PRESENTATION

The accompanying Schedule of Federal Awards Expenditures (the Schedule) includes the federal grant transactions of North Central State College (the College) recorded on the accrual basis of accounting. The information in this Schedule is presented in accordance with the requirements of OMB Circular A-133, *Audits of States, Local Governments, and Non-Profit Organizations*.

NOTE 2 – FEDERAL FAMILY EDUCATION LOANS

During the fiscal year ended June 30, 2010, the College processed new loans under the Guaranteed Student Loan Program. Several banks act as lenders for the College. The amount shown reflects the fiscal year amount that has been certified by the College.

Members American Institute of Certified Public Accountants

Members Ohio Society of Certified Public Accountants

Independent Accountants' Report on Internal Control Over Financial Reporting and on Compliance and Other Matters Required by *Government Auditing Standards*

North Central State College Board of Trustees 2441 Kenwood Circle Mansfield, Ohio 44901

We have audited the financial statements of the business-type activities and the discretely presented component unit of North Central State College, Richland County, Ohio (the College) as of and for the year ended June 30, 2010, which collectively comprise the College's basic financial statements and have issued our report thereon dated November 24, 2010. We conducted our audit in accordance with auditing standards generally accepted in the United States of America and the standards applicable to financial audits contained in the Comptroller General of the United States' *Government Auditing Standards*.

Internal Control Over Financial Reporting

In planning and performing our audit, we considered the College's internal control over financial reporting as a basis for designing our audit procedures for the purpose of expressing our opinion on the financial statements, but not for the purpose of opining on the effectiveness of the College's internal control over financial reporting. Accordingly, we have not opined on the effectiveness of the College's internal control over financial reporting.

A deficiency in internal control exists when the design or operation of a control does not allow management or employees, when performing their assigned functions, to prevent, or detect and timely correct misstatements. A material weakness is a deficiency, or combination of internal control deficiencies resulting in more than a reasonable possibility that a material misstatement of the College's financial statements will not be prevented, or detected and timely corrected.

Our consideration of internal control over financial reporting was for the limited purpose described in the first paragraph of this section and was not designed to identify all deficiencies in internal control over financial reporting that might be deficiencies, significant deficiencies or material weaknesses. We did not identify any deficiencies in internal control over financial reporting that we consider material weaknesses, as defined above

Compliance and Other Matters

As part of reasonably assuring whether the College's financial statements are free of material misstatement, we tested its compliance with certain provisions of laws, regulations, contracts, and grant agreements, noncompliance with which could directly and materially affect the determination of financial statement amounts. However, providing an opinion on compliance with those provisions was not an objective of our audit and accordingly, we do not express an opinion. The results of our tests disclosed no instances of noncompliance or other matters we must report under Government Auditing Standards.

Board of Trustees

Independent Accountants' Report on Internal Control Over Financial Reporting and on Compliance and Other Matters Required by *Government Auditing Standards*

Page 2

We intend this report solely for the information and use of management, the Board of Trustees, and federal awarding agencies and pass-through entities. We intend it for no one other than these specified parties.

Balestra, Harr & Scherer, CPAs, Inc.

Balistra, Harr & Scherur

November 24, 2010

Members American Institute of Certified Public Accountants

Members Ohio Society of Certified Public Accountants

Independent Accountants' Report on Compliance With Requirements Applicable to Each Major Federal Program and on Internal Control Over Compliance in Accordance With OMB Circular A-133

North Central State College Board of Trustees 2441 Kenwood Circle Mansfield, Ohio 44901

Compliance

We have audited the compliance of North Central State College (the College) with the types of compliance requirements described in the U.S. Office of Management and Budget (OMB) *Circular A-133, Compliance Supplement* that apply to each of its major federal programs for the year ended June 30, 2010. The summary of auditor's results section of the accompanying schedule of findings identifies the College's major federal programs. The College's management is responsible for complying with the requirements of laws, regulations, contracts, and grants applicable to each of its major federal programs. Our responsibility is to express an opinion on the College's compliance based on our audit.

We conducted our audit of compliance in accordance with auditing standards generally accepted in the United States of America; the standards applicable to financial audits contained in Government Auditing Standards issued by the Comptroller General of the United States; and OMB Circular A-133, Audits of States, Local Governments, and Non-Profit Organizations. Those standards and OMB Circular A-133 require that we plan and perform the audit to reasonably assure whether noncompliance occurred with the types of compliance requirements referred to above that could directly and materially affect a major federal program. An audit includes examining, on a test basis, evidence about the College's compliance with those requirements and performing other procedures we considered necessary in the circumstances. We believe our audit provides a reasonable basis for our opinion. Our audit does not provide a legal determination on the College's compliance with those requirements.

In our opinion, North Central State College complied, in all material respects, with the requirements referred to above that apply to each of its major federal programs for the year ended June 30, 2010.

Internal Control Over Compliance

The College's management is responsible for establishing and maintaining effective internal control over compliance with the requirements of laws, regulations, contracts, and grants applicable to federal programs. In planning and performing our audit, we considered the College's internal control over compliance with requirements that could directly and materially affect a major federal program in order to determine our auditing procedures for the purpose of expressing our opinion on compliance, but not for the purpose of expressing an opinion on the effectiveness of internal control over compliance. Accordingly, we do not express an opinion on the effectiveness of the Government's internal control over compliance.

North Central State College Board of Trustees

Independent Accountants' Report on Compliance With Requirements Applicable to Each Major Federal Program and on Internal Control Over Compliance in Accordance With OMB Circular A-133

Page 2

Internal Control Over Compliance (Continued)

A control deficiency in internal control over compliance exists when the design or operation of a control does not allow management or employees, when performing their assigned functions, to prevent or detect noncompliance with a federal program compliance requirement on a timely basis. A significant deficiency is a control deficiency, or combination of control deficiencies, that adversely affects the entity's ability to administer a federal program such that there is more than a remote likelihood that the entity's internal control will not prevent or detect more-than-inconsequential noncompliance with a federal program compliance requirement.

A material weakness is a significant deficiency, or combination of significant deficiencies, that results in more than a remote likelihood that the College's internal control will not prevent or detect material noncompliance with a federal program's compliance requirements.

Our consideration of internal control over compliance was for the limited purpose described in the first paragraph of this section and would not necessarily identify all deficiencies in internal control that might be significant deficiencies or material weaknesses. We did not identify any deficiencies in internal control over compliance that we consider to be material weaknesses, as defined above.

We intend this report solely for the information and use of management, the Board of Trustees, federal awarding agencies and pass-through entities. It is not intended for anyone other than these specified parties.

Balestra, Harr & Scherer, CPAs, Inc.

Balistra, Harr & Scherur

November 24, 2010

North Central State College Schedule of Findings OMB Circular A-133 Section .505 For the Fiscal Year Ended June 30, 2010

1. SUMMARY OF AUDITOR'S RESULTS

(d)(1)(i)	Type of Financial Statement Opinion	Unqualified
(d)(1)(ii)	Were there any material control weakness conditions reported at the financial statement level (GAGAS)?	No
(d)(1)(ii)	Were there any other significant internal control deficiencies reported at the financial statement level (GAGAS)?	No
(d)(1)(iii)	Was there any reported noncompliance at the financial statement level (GAGAS)?	No
(d)(1)(iv)	Were there any material internal control weakness conditions reported for major federal programs?	No
(d)(1)(iv)	Were there any other significant internal control deficiencies reported for major federal programs?	No
(d)(1)(v)	Type of Major Program's Compliance Opinion	Unqualified
(d)(1)(vi)	Are there any reportable findings under section .510?	No
(d)(1)(vii)	Major Programs (list):	Student Financial Aid Cluster: Federal Supplemental Educational Opportunity Grants, CFDA# 84.007; Federal Family Education Loans, CFDA #84.032; Federal Work-Study Program, CFDA# 84.033; Federal Pell Grant Program, CFDA# 84.063, Academic Competitiveness Grant, CFDA# 84.375 State Fiscal Stabilization Fund - ARRA CFDA #84.394 Head Start CFDA #93.600
(4)(1)(-:::)	Dollar Throchold: Tuno A\D Drocess	Head Start – ARRA #93.708
(d)(1)(viii)	Dollar Threshold: Type A\B Programs	Type A: > \$300,000 Type B: all others
(d)(1)(ix)	Low Risk Auditee?	Yes

North Central State College Schedule of Findings OMB Circular A-133 Section .505 For the Fiscal Year Ended June 30, 2010

2. FINDINGS RELATED TO THE FINANCIAL STATEMENTS REQUIRED TO BE REPORTED IN ACCORDANCE WITH GAGAS

Finding Number	None		
3. FINDINGS AND QUESTIONED COSTS FOR FEDERAL AWARDS			
Finding Number	None		
CFDA Title and Number			
Federal Award Number/Year			
Federal Agency			
Pass-Through Agency			



Mary Taylor, CPA Auditor of State

NORTH CENTRAL STATE COLLEGE

RICHLAND COUNTY

CLERK'S CERTIFICATION

This is a true and correct copy of the report which is required to be filed in the Office of the Auditor of State pursuant to Section 117.26, Revised Code, and which is filed in Columbus, Ohio.

CLERK OF THE BUREAU

Susan Babbitt

CERTIFIED JANUARY 18, 2011