Comprehensive Annual Financial Report

For the Year Ended June 30, 2009



HOPEACADEMIES

There is HOPE for every child

Hope Academy Broadway Campus

Cleveland, Ohio



Mary Taylor, CPA Auditor of State

Board of Directors Hope Academy Broadway Campus 3398 East 55th Street Cleveland, Ohio 44127

Mary Taylor

We have reviewed the *Independent Auditor's Report* of the Hope Academy Broadway Campus, Cuyahoga County, prepared by Rea & Associates, Inc., for the audit period July 1, 2008 through June 30, 2009. Based upon this review, we have accepted these reports in lieu of the audit required by Section 117.11, Revised Code. The Auditor of State did not audit the accompanying financial statements and, accordingly, we are unable to express, and do not express an opinion on them.

Our review was made in reference to the applicable sections of legislative criteria, as reflected by the Ohio Constitution, and the Revised Code, policies, procedures and guidelines of the Auditor of State, regulations and grant requirements. The Hope Academy Broadway Campus is responsible for compliance with these laws and regulations.

Mary Taylor, CPA Auditor of State

February 9, 2010



Hope Academy Broadway Campus Cleveland, Ohio

Comprehensive Annual Financial Report For the Year Ended June 30, 2009

Prepared by Brian G. Adams MBA, CMA, CFM, CrFA

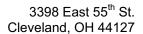
COMPREHENSIVE ANNUAL FINANCIAL REPORT FOR THE YEAR ENDED JUNE 30, 2009

TABLE OF CONTENTS

<u>Title</u>	Page
INTRODUCTORY SECTION	
Letter of Transmittal	i
Board of Directors	iv
Organizational Chart	v
Government Finance Officers Association Certificate	vi
FINANCIAL SECTION	
Independent Auditor's Report	1
Management's Discussion and Analysis	3
Basic Financial Statements:	
Statement of Net Assets	7
Statement of Revenues, Expenses, and Changes in Net Assets	8
Statement of Cash Flows	9
Notes to the Basic Financial Statements	11
STATISTICAL TABLES	
Operating Expenses by Category - Last Ten Fiscal Years	25
Operating and Non-Operating Revenues - Last Ten Fiscal Years	26
Full Time Equivalent (FTE) Enrollment - Last Ten Fiscal Years	27
Grant Revenues by Source - Last Ten Fiscal Years	28
Net Assets - Last Ten Fiscal Years	29
State Basic Aid - Per Pupil Funding Amount - Last Ten Fiscal Years	30
Student Population by Resident District – 2009 Fiscal Year	31
Miscellaneous Statistics	32

Introductory Section







(216) 271-7747 (P) (216) 271-6438 (F) www.hope-academies.com

December 18th, 2009

Hope Academy Broadway Campus Community Members of the Board of Directors

We are pleased to present the Comprehensive Annual Financial Report (CAFR) of the Hope Academy Broadway Campus (the School) for the fiscal year ended June 30, 2009. The CAFR is designed to assist and guide the reader in understanding its contents. The report consists of three major sections:

<u>Introductory Section</u> The Introductory Section includes the Transmittal Letter, a list of our Board members, an organizational chart, and GFOA Certificate of Achievement.

<u>Financial Section</u> The Financial Section consists of the Independent Auditor's Report, Management's Discussion and Analysis, and the Basic Financial Statements as well as the Notes to the Basic Financial Statements that provide an overview of the School's financial position and operating results.

<u>Statistical Section</u> The Statistical Section includes selected financial and demographic information about the School on a multi-year basis.

The School's management is responsible for the reliability of the data presented and the completeness of the presentation, including all disclosures. To the best of our knowledge, the enclosed data is accurate in all material respects and is reported in a manner designed to present fairly the financial position and results of operations of the School. All disclosures necessary to enable the reader to gain an understanding of the School's financial activities have been included.

Further, the School has established a comprehensive framework of internal controls that is designed to compile sufficient reliable information for the preparation of its financial statements in accordance with generally accepted accounting principles (GAAP). Because the cost of internal controls should not outweigh their benefits, the School's comprehensive framework of internal controls has been designed to provide reasonable rather than absolute assurance that the financial statements will be free from material misstatements.

Ohio law requires independent audits be performed on all financial operations of the School either by the Auditor of State or an independent public accounting firm in accordance with generally accepted accounting principles (GAAP) and generally accepted auditing standards (GAAS). Rea & Associates rendered an opinion on the School's financial statements as of June 30, 2009 and the Independent Auditor's Report on the Basic Financial Statements is included in the Financial Section herein.

As required by GASB Statement No. 34, "Basic Financial Statements and Management's Discussion and Analysis for State and Local Governments", management is also responsible for preparing a discussion and analysis of the School. This Letter of Transmittal is designed to complement the Management's Discussion and Analysis and should be read in conjunction with it. This discussion follows the Independent Auditor's Report and provides an assessment of the School's finances for fiscal year 2009 and the outlook for the future.

Hope Academy Broadway Campus Letter of Transmittal Page 2

Profile of the Government

Ohio charter schools began operating after the passage of a 1997 State law. Charter schools, commonly referred to as "community schools" in Ohio, are public, non-profit, non-sectarian schools established to operate independently of any School District. These schools also are exempt from many of the education laws of the State allowing them to bring innovation and efficiency to the traditional education model. More importantly, the passage of this law made the concept of school choice a reality in Ohio. As required by law, each of these community schools must have a sponsor. Effective July 1, 2005, the School entered into a contract with a sponsor, the Ohio Council for Community Schools. The Ohio Council for Community Schools provides oversight and advisory services to 50 community schools throughout the State serving nearly 20,000 children.

Hope Academy Broadway Campus is a grade school offering grades K-12. The School, which first opened its doors in August of 1999 in Cleveland, Ohio is run by an six member Board of Directors. The School looks to its tenth-year history of consistent enrollment as a measure of its success. The School has contracted with HA Broadway, LLC, a subsidiary of White Hat Management, LLC (the Company) to operate the School on a day-to-day basis. White Hat Management is a national leader in professional education management that serves nearly 18,000 students across multiple states. The Company has managed the School since its inception.

Economic Issues

Since the enactment of community school legislation, the School has been funded solely on the per pupil funding set forth by State of Ohio (see Statistical Section for historical funding levels). Historically, the School has seen an increase in the base level per pupil funding amount. However, this amount is still less than the amount that traditional school districts in the State receive per pupil, primarily because community schools are not authorized by statute to levy taxes in the communities that they operate in. By comparison, the Cleveland City School District receives over \$13,000 in average per pupil funding from all sources whereas the School (which is also located in the City of Cleveland) receives only \$9,182 from all sources. These disparities in funding are in part, the reason why contracting with a professional educational management firm like White Hat Management was an attractive option. By managing multiple schools, the Company is able to gain operational efficiencies that are more difficult to achieve in a stand-alone school. In November 2005, the School renewed its management agreement with White Hat and its affiliates. (See Note 8 for a full description of services provided by the Company.)

As discussed later, the School was funded on 488 full-time equivalent students for fiscal year 2009. As of the date of this letter, it is expected that the School will maintain that enrollment with the possibility of a slight decline consistent with declines seen in other Hope Academies throughout the State. Obviously, any decline in enrollment would have a direct corresponding impact to current year revenues.

As a result of legislative changes, management companies that operate schools in the State of Ohio are required to provide more disclosure on how monies paid by the School to the company are spent. Auditor of State Bulletin No. 2004-009 provided the guidelines of how management companies are expected to comply with this provision and Note 9 to the basic financial statements under the Financial Section includes the required information for fiscal year ended June 30, 2009.

Hope Academy Broadway Campus Letter of Transmittal Page 3

Awards and Acknowledgements

The Government Finance Officer's Association of the United States and Canada (GFOA) awarded a Certificate of Achievement for Excellence in Financial Reporting to the Hope Academy Broadway for its CAFR for the year ended June 30, 2008. This was the fourth year that the School has received the award. The School was also acknowledged by the Ohio Department of Education as being one of the first community schools in the State to ever receive such an award. The Certificate of Achievement is a prestigious national award, recognizing conformance with the highest standards for preparation of state and local government financial reports.

In order to be awarded a Certificate of Achievement, a government unit must publish an easily readable and effectively organized CAFR, whose contents conform to program standards. The CAFR must satisfy both generally accepted accounting principles and applicable legal requirements. A Certificate of Achievement is valid for a period of one year only. We believe our current report, which is included herein, will conform to the high standards required by the Certificate of Achievement program.

The Comprehensive Annual Financial Report was prepared by the fiscal management team for the School. Their commitment to this process has helped to make this report possible. We would also like to thank Mr. Stubbs and other members of the Board of Directors and Finance Committee for their support in this endeavor. It is truly appreciated.

Finally, we would like to thank our School community for entrusting us with the education of your children. You are the reason we are here. We are committed to bettering our students, their parents, and the communities we serve by providing the very best alternative in public education.

Sincerely,

James A. Stubbs

President, Board of Directors Hope Academy Broadway

Fiscal Officer/Internal Auditor Hope Academy Broadway

Brian G. Adams MBA, CMA, CFM, CGFM

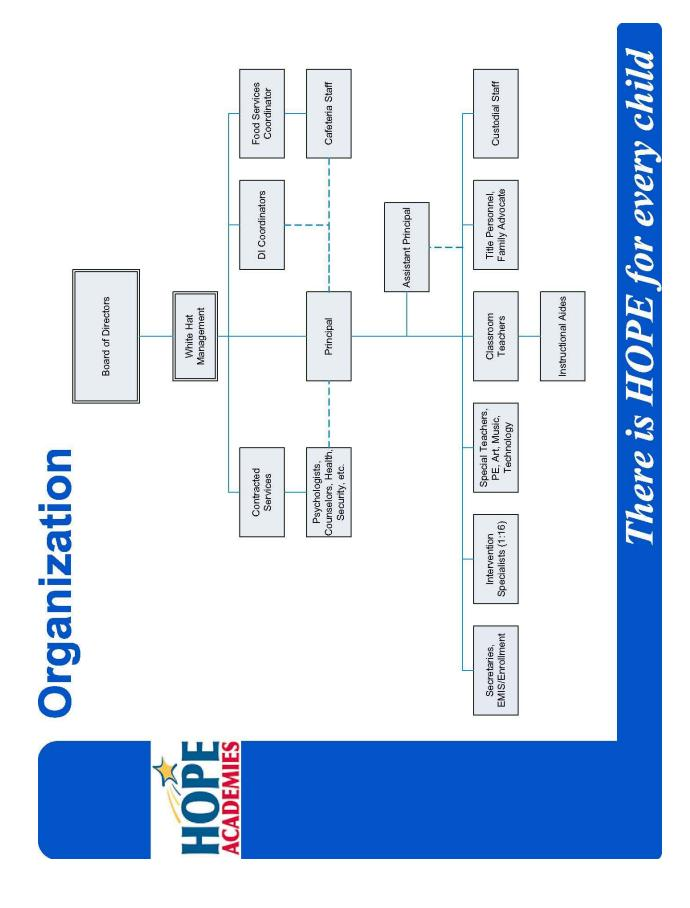
James E. Haynes

Vice President, Board of Directors

Hope Academy Broadway

Hope Academy Broadway Campus Board of Directors June 30, 2009

James A. Stubbs James E. Haynes Calvin Kennedy Kurt Minson Christel Turner Harvey Jordan Board President Board Vice President Board Treasurer Board Secretary Board Member Board Member



Certificate of Achievement for Excellence in Financial Reporting

Presented to

Hope Academy Broadway Campus, Ohio

For its Comprehensive Annual Financial Report for the Fiscal Year Ended June 30, 2008


A Certificate of Achievement for Excellence in Financial Reporting is presented by the Government Finance Officers Association of the United States and Canada to government units and public employee retirement systems whose comprehensive annual financial reports (CAFRs) achieve the highest standards in government accounting and financial reporting.

Mode Opposition of The Control of Th

President

Executive Director

Financial Section





December 18, 2009

To The Board of Directors Hope Academy Broadway Campus 3398 E. 55th St. Cleveland, Oh 44127

INDEPENDENT AUDITOR'S REPORT

We have audited the accompanying financial statements of the Hope Academy Broadway Campus (the School), as of and for the year ended June 30, 2009, which collectively comprise the School's basic financial statements as listed in the table of contents. These financial statements are the responsibility of the School's management. Our responsibility is to express an opinion on these financial statements based on our audit.

We conducted our audit in accordance with auditing standards generally accepted in the United States of America and the standards applicable to financial audits contained in *Government Auditing Standards*, issued by the Comptroller General of the United States. Those standards require that we plan and perform the audit to obtain reasonable assurance about whether the financial statements are free of material misstatement. An audit includes examining, on a test basis, evidence supporting the amounts and disclosures in the financial statements. An audit also includes assessing the accounting principles used and significant estimates made by management, as well as evaluating the overall financial statement presentation. We believe that our audit provides a reasonable basis for our opinion.

In our opinion, the financial statements referred to above present fairly, in all material respects, the respective financial position of Hope Academy Broadway Campus, as of June 30, 2009, and the respective changes in financial position and cash flows for the year then ended in conformity with accounting principles generally accepted in the United States of America.

In accordance with *Government Auditing Standards*, we have also issued our report dated December 18, 2009 on our consideration of the School's internal control over financial reporting and our tests of its compliance with certain provisions of laws, regulations, contracts and grant agreements and other matters. The purpose of that report is to describe the scope of our testing of internal control over financial reporting and compliance and the results of that testing, and not to provide an opinion on the internal control over financial reporting or on compliance. That report is an integral part of an audit performed in accordance with *Government Auditing Standards* and should be considered in assessing the results of our audit.

Hope Academy Broadway Campus Independent Auditor's Report Page 2

The Management's Discussion and Analysis on pages 3 through 6 are not a required part of the basic financial statements but is supplementary information required by the Governmental Accounting Standards Board. We have applied certain limited procedures, which consisted principally of inquiries of management regarding the methods of measurement and presentation of the required supplementary information. However, we did not audit the information and express no opinion on it.

We conducted our audit to opine on the financial statements that collectively comprise the School's basic financial statements. The introductory and statistical sections provide additional information and are not a required part of the basic financial statements. We did not subject the introductory and statistical sections to the auditing procedures applied in the audit of the basic financial statements and, accordingly, we express no opinion on them.

Lea & Chrociates, Inc.

MANAGEMENT'S DISCUSSION AND ANALYSIS FOR THE YEAR ENDED JUNE 30, 2009 (Unaudited)

The discussion and analysis of the Hope Academy Broadway Campus' (the School) financial performance provides an overall review of the School's financial activities for the fiscal year ended June 30, 2009. The intent of this discussion and analysis is to look at the School's financial performance as a whole; readers should also review the transmittal letter, the basic financial statements and the notes to the basic financial statements to enhance their understanding of the School's financial performance.

The Management's Discussion and Analysis (MD&A) is an element of the reporting model adopted by the Governmental Accounting Standards Board (GASB) in their Statement No. 34 Basic Financial Statements and Management's Discussion and Analysis for State and Local Governments issued June 1999. Certain comparative information between the current year and the prior year is required to be presented in the MD&A.

Financial Highlights

- In total, net assets increased \$37,428 which represents a 6.5 percent increase from 2008. This increase is due to an increase in grant revenues.
- Total assets decreased \$28,205 which represents a 3.5 percent decrease from 2008. This was primarily due to a decrease in cash and grants receivable from the previous year.
- Liabilities decreased \$65,633 which represents a 29.8 percent decrease from 2008. The increase
 in liabilities is a direct result of the decrease in State and Federal receivables, which directly
 increases payables due to the management company.

Using this Financial Report

This report consists of three parts, the MD&A, the basic financial statements, and notes to those statements. The basic financial statements include a Statement of Net Assets, a Statement of Revenues, Expenses and Changes in Net Assets, and a Statement of Cash Flows.

The School uses enterprise presentation for all of its activities.

Statement of Net Assets

The Statement of Net Assets answers the question of how the School did financially during 2009. This statement includes all assets and liabilities, both financial and capital, and short-term and long-term using the accrual basis of accounting and economic resources focus, which is similar to the accounting used by most private-sector companies. This basis of accounting takes into account all revenues and expenses during the year, regardless of when the cash is received or paid.

MANAGEMENT'S DISCUSSION AND ANALYSIS FOR THE YEAR ENDED JUNE 30, 2009 (Unaudited)

Table 1 provides a summary of the School's net assets for fiscal years 2009 and 2008.

(Table 1) Statement of Net Assets

	2009	Restated 2008
Assets		
Current Assets	\$637,528	\$ 623,465
Capital Assets, Net	133,074	175,342
Total Assets	770,602	798,807
Liabilities Current Liabilities	154,317	219,950
Net Assets		
Investment in Capital Assets	133,074	175,342
Unrestricted	483,211	403,515
Total Net Assets	\$616,285	\$ 578,857

Total assets decreased \$28,205. This was primarily due to depreciation. Liabilities decreased \$65,633 from 2008. This increase directly corresponds to the decrease in state and federal receivables due from the State. The School operates under a management agreement with WHLS of Ohio, LLC (WHLS). Under the terms of the management agreement, the School will book as a payable a specific percentage of the State and Federal receivables.

Statement of Revenues, Expenses and Changes in Net Assets

Table 2 shows the changes in net assets for fiscal year 2009 and fiscal year 2008, as well as a listing of revenues and expenses. This change in net assets is important because it tells the reader that, for the School as a whole, the financial position of the School has improved or diminished. The cause of this may be the result of many factors, some financial, some not. Non-financial factors include the current laws in Ohio restricting revenue growth, facility conditions, required educational programs and other factors.

MANAGEMENT'S DISCUSSION AND ANALYSIS FOR THE YEAR ENDED JUNE 30, 2009 (Unaudited)

(Table 2) Change in Net Assets

	2009	Restated 2008
Operating Revenues State Aid	\$3,629,275	\$3,103,823
Non-Operating Revenue		
Grants	843,100	804,505
Interest Income	8,434	20,349
Miscellaneous		73
Total Revenues	4,480,809	3,928,750
Operating Expenses		
Purchased Services: Management Fees	3,423,034	2,926,649
Purchased Services: Grant Programs	831,313	748.780
Sponsorship Fees	18,146	15,519
Legal	17,459	17,796
Auditing & Accounting	25,665	22,458
Insurance	1,838	1,540
Board of Education	3,317	508
Depreciation	54,055	54,055
Professional Services	66,189	58,328
Miscellaneous Expense	2,365	1,401
Total Expenses	4,443,381	3,847,034
Change in Nat Assats	Ф 07.400	Ф 04.74C
Change in Net Assets	\$ 37,428	<u>\$ 81,716</u>

The primary reason for the increase in overall revenues from 2008 was the increase in students from 425 in fiscal year 2008 to 488 in fiscal year 2009. The School's most significant expenses, "Purchased Services" decreased as well because of the management agreement in place between the School and WHLS. As stated previously, the agreement provides that specific percentages of the revenues received by the School will be paid to WHLS to fund operations. (See Notes to the Basic Financial Statements, Note 8)

Budgeting Highlights

Unlike other public schools located in the State of Ohio, community schools are not required to follow budgetary provisions set forth in Ohio Rev. Code Chapter 5705, unless specifically provided in the community school's contract with its Sponsor. The contract between the School and its Sponsor does prescribe a budgetary process. The School has developed a one year spending plan and a five-year projection that is reviewed periodically by the Board of Directors. The five-year projections are also submitted to the Sponsor and the Ohio Department of Education.

MANAGEMENT'S DISCUSSION AND ANALYSIS FOR THE YEAR ENDED JUNE 30, 2009 (Unaudited)

Capital Assets

At the end of fiscal year 2008 the School had \$133,074, invested in Equipment and Leasehold Improvements, which represented a decrease of \$42,268 from 2008. The School also has furniture and Fixtures, which are fully depreciated. Table 3 shows the respective balances for both fiscal years 2009 and fiscal year 2008.

(Table 3) Capital Assets (Net of Depreciation)

		2009		2	8008
Equipment		\$	43,029	\$	49,873
Leasehold Improvements			90,045		125,469
	Totals	\$	133,074	\$	175,342

For more information on capital assets, see Note 7 in the Notes to the Basic Financial Statements.

Current Financial Issues

The Hope Academy Broadway Campus received revenue for 488 students in 2009 (a increase from 2008 of 63) and continues to enroll students on a daily basis. State law governing community schools allows for the School to have open enrollment across traditional school district boundaries. The School receives its support almost entirely from State Aid. Per pupil revenue from State Aid for the School averaged \$7,437 in fiscal year 2009 with no increases in State Basic Aid planned in fiscal year 2010. The School receives additional revenues from grant subsidies.

On July 1, 2005, the School contracted with the Ohio Council of Community Schools as its sponsor. State law allows sponsors to assess the schools up to 3 percent of State revenues as an oversight fee, a cost that was not incurred through the sponsorship by ODE. Ohio Council of Community Schools charged a one half of one percent of State Aid to be paid by the School for fiscal year 2009 and will charge the same for fiscal year 2010.

Contacting the School's Financial Management

This financial report is designed to provide our readers with a general overview of the School's finances and to show the School's accountability for the money it receives. If you have questions about this report or need additional information, contact Brian G. Adams, Fiscal Officer for the Hope Academy Broadway Campus, 7215 Sawmill Rd, Suite 050, Dublin, OH 43016 or e-mail at badams@ocscltd.com.

STATEMENT OF NET ASSETS JUNE 30, 2009

ASSETS

Current Assets	
Cash and Cash Equivalents	\$484,192
Accounts Receivable	689
Grants Receivable	139,151
Continuing Fees Receivable	13,229
Receivable from Schools	<u>267</u>
Total Current Assets	637,528
Noncurrent Assets	
Depreciable Capital Assets, net	133,074
Total Assets	770,602
LIABILITIES	
Current Liabilities	
Accounts Payable	11,183
Grants Funding Payable	141,151
Sponsor Fee Payable	1,608
Payable to Schools	<u>375</u>
Total Liabilities	154,317
NET ASSETS	
Investment in Capital Assets	133,074
Unrestricted	483,211
Total Net Assets	<u>\$616,285</u>

See accompanying notes to the basic financial statements

STATEMENT OF REVENUES, EXPENSES AND CHANGES IN NET ASSETS FOR THE FISCAL YEAR ENDED JUNE 30, 2009

OPERATING REVENUES State Aid	\$3,629,275
OPERATING EXPENSES Purchased Services: Management Fees Purchased Services: Grant Programs Sponsorship Fees Legal Auditing and Accounting Insurance Board of Education Depreciation Professional Services Miscellaneous	3,423,034 831,313 18,146 17,459 25,665 1,838 3,317 54,055 66,189 2,365
Total Operating Expenses	4,443,381
Operating Loss	(814,106)
NON-OPERATING REVENUE Grants Interest Income Total Non-Operating Revenue	843,100 <u>8,434</u> <u>851,534</u>
Change in Net Assets	37,428
Net Assets Beginning of Year Prior Period Adjustment (See Note 16) Restated Beginning Net Assets	523,132 55,725 578,857
Net Assets End of Year	<u>\$ 616,285</u>


See accompanying notes to the basic financial statements

STATEMENT OF CASH FLOWS FOR THE FISCAL YEAR ENDED JUNE 30, 2009

INCREASE (DECREASE) IN CASH AND CASH EQUIVALENTS

CASH FLOWS FROM OPERATING ACTIVITIES	
Cash Received from State of Ohio	\$3,622,243
Cash Payments to Suppliers for Goods and Services	<u>(4,447,983)</u>
Net Cash Used For Operating Activities	(825,740)
CASH FLOWS FROM CAPITAL FINANCING ACTIVITES Capital Expenditures	(11,787)
CASH FLOWS FROM NONCAPITAL FINANCING ACTIVITIES Cash Received from Grants	899,887
CASH FLOWS FROM INVESTING ACTIVITIES Cash Received from Interest on Investments	8,434
Net Increase in Cash and Cash Equivalents	70,794
Cash and Cash Equivalents Beginning of Year	413,398
Cash and Cash Equivalents End of Year	<u>\$ 484,192</u>
RECONCILIATION OF OPERATING LOSS TO NET CASH USED FOR OPERATING ACTIVITIES Operating Loss	\$ (814,106)
ADJUSTMENTS: Depreciation	54,055
Increase(decrease) in Assets: Continuing Fees Receivable Sponsor Fee Receivable Receivable From School Prepaid Rent (Increase)decrease in Liabilities	(239) 13 71 99
Accounts Payable State Funding Payable Grant Funding Payable Sponsor Fee Payable Payable to Schools Total Adjustments Net Cash Used For Operating Activities	(2,589) (7,032) (57,349) 1,608 (271) (11,634) \$ (825,740)

See accompanying notes to the basic financial statements



NOTES TO THE BASIC FINANCIAL STATEMENTS FOR THE YEAR ENDED JUNE 30, 2009

1. DESCRIPTION OF THE SCHOOL AND REPORTING ENTITY

Hope Academy Broadway Campus (the School) is a federal 501(c)(3), state nonprofit corporation established pursuant to Ohio Rev. Code Chapters 3314 and 1702 to maintain and provide a school exclusively for any educational, literary, scientific and related teaching service. The School, which is part of the State's education program, is independent of any school district. The School may sue and be sued, acquire facilities as needed, and contract for any services necessary for the operation of the School.

The School contracts with HA Broadway, LLC a wholly owned subsidiary of WHLS of Ohio LLC (WHLS). WHLS of Ohio, LLC, a Nevada limited liability company ("WHLS") dba White Hat Management Company, is the sole member of HA Broadway, LLC and is the entity with which the School's board interacts regarding day-to-day operations (see note 8 for details).

The School was originally approved for operation under contract with the Ohio State Board of Education for a period of five years from August 20, 1998 through June 30, 2003. The contract was subsequently renewed for a two year period from July 1, 2003 through June 30, 2005. Effective July 1, 2005, House Bill 364 required schools sponsored by the Ohio Department of Education to have new sponsorship in place by June 30, 2005. The School signed a contract with The Ohio Council for Community Schools (Sponsor), to operate for a period from July 1, 2005 through June 30, 2010.

The School operates under a self-appointing, six-member Board of Directors (the Board). The School's Code of Regulations specify that vacancies that arise on the Board will be filled by the appointment of a successor director by a majority vote of the then existing directors. The Board is responsible for carrying out the provisions of the contract with the Sponsor, which include, but are not limited to, state-mandated provisions regarding student population, curriculum, academic goals, performance standards, admission standards, and qualifications of teachers. The facility is staffed with teaching personnel employed by WHLS, who provide services to 488 students. The Board also operates Hope Academy Lincoln Park Campus, Hope Academy Cathedral Campus, Hope Academy Chapelside Campus, and the Life Skills Center of Cleveland in the City of Cleveland; and Life Skills Center of Akron, Hope Academy Brown Street Campus, and Hope Academy University Campus in the City of Akron.

2. SUMMARY OF SIGNIFICANT ACCOUNTING POLICIES

The basic financial statements of the School have been prepared in conformity with generally accepted accounting principles as applied to governmental nonprofit organizations. The Governmental Accounting Standards Board (GASB) is the accepted standard-setting body for establishing governmental accounting and financial reporting principles. The School also applies Financial Accounting Standards Board (FASB) statements and interpretations issued on or before November 30, 1989, provided they do not conflict with GASB pronouncements. The School does not apply FASB statements and interpretations issued after November 30, 1989. The more significant of the School's accounting policies are described on the following pages.

A. Basis of Presentation

The School's basic financial statements consist of a Statement of Net Assets, a Statement of Revenues, Expenses and Changes in Net Assets, and a Statement of Cash Flows. Enterprise fund reporting focuses on the determination of the change in net assets, financial position and cash flows.

NOTES TO THE BASIC FINANCIAL STATEMENTS FOR THE YEAR ENDED JUNE 30, 2009 (Continued)

2. SUMMARY OF SIGNIFICANT ACCOUNTING POLICIES (Continued)

A. Basis of Presentation (Continued)

Auditor of State of Ohio Bulletin No. 2000-005 requires the presentation of all financial activity to be reported within one enterprise fund for year-end reporting purposes. Enterprise accounting is used to account for operations that are financed and operated in a manner similar to private business enterprises where the intent is that the costs (expenses) of providing goods or services to the general public on a continuing basis be financed or recovered primarily through user charges.

B. Measurement Focus and Basis of Accounting

The accounting and financial reporting treatment applied to a fund is determined by its measurement focus. Enterprise accounting uses a flow of economic resources measurement focus. With this measurement focus, all assets and all liabilities are included on the Statement of Net Assets. Operating statements present increases (i.e., revenues) and decreases (i.e., expenses) in total net assets. The accrual basis of accounting is utilized for reporting purposes. Revenues are recognized when they are earned, and expenses are recognized when they are incurred.

C. Budgetary Process

Unlike traditional public schools located in the State of Ohio, community schools are not required to follow budgetary provisions set forth in Ohio Rev. Code Section 5705, unless specifically provided in the School's contract with its Sponsor. The contract between the School and its Sponsor requires a detailed school budget for each year of the contract. In addition, the board adopted an operating budget at the beginning of fiscal year 2009. However, the budget does not have to follow the provisions of Ohio Rev. Code Section 5705, except for section 5705.391 as it relates to five-year forecasts.

D. Cash and Cash Equivalents

All cash received by the School is maintained in a demand deposit account, a money market account, certificates of deposit, and STAROhio. For purposes of the Statement of Cash Flows and for presentation on the Statement of Net Assets, investments with an original maturity of three months or less at the time they are purchased are considered to be cash equivalents.

During fiscal year 2009, investments were limited to the State Treasurer's Investment Pool, STAROhio. STAROhio is an investment pool managed by the State Treasurer's Office, which allows governments within the State to pool their funds for investment purposes. STAROhio is not registered with the SEC as an investment company, but does operate in a manner consistent with Rule 2a7 of the Investment Company Act of 1940. Investments in STAROhio are valued at STAROhio's share price, which is the price the investment could be sold for on June 30, 2009.

NOTES TO THE BASIC FINANCIAL STATEMENTS FOR THE YEAR ENDED JUNE 30, 2009 (Continued)

2. SUMMARY OF SIGNIFICANT ACCOUNTING POLICIES (Continued)

E. Intergovernmental Revenues

The School currently participates in the State Foundation Program, the State Disadvantaged Pupil Impact Aid (DPIA) Program, and the Career Based Intervention (CBI) Program, which are reflected under "State Aid" on the Statement of Revenues, Expenses and Changes in Net Assets. Revenues received from these programs are recognized as operating revenues in the accounting period in which all eligibility requirements have been met.

Non-exchange transactions, in which the School receives value without directly giving equal value in return, include grants, entitlements, and contributions. Grants, entitlements, and contributions are recognized as non-operating revenues in the accounting period in which all eligibility requirements have been met.

Eligibility requirements, include timing requirements, which specify the year when the resources are required to be used or the fiscal year when use is first permitted; matching requirements, in which the School must provide local resources to be used for a specified purpose; and expenditure requirements, in which the resources are provided to the School on a reimbursement basis. Amounts awarded under the above programs for the 2009 school year totaled \$4,472,375.

F. Capital Assets and Depreciation

For purposes of recording capital assets, the Board has a capitalization threshold of \$5,000.

The capital assets are recorded on the accompanying Statement of Net Assets at cost, net of accumulated depreciation of \$333,443. Depreciation is computed by the straight-line method over five years for "Furniture and Fixtures", five years for "Equipment", and ten years for "Leasehold Improvements".

Aside from those mentioned above, the School has no other capital assets, as the School operates under a management agreement with WHLS. (See Note 8)

G. Use of Estimates

In preparing the financial statements, management is sometimes required to make estimates and assumptions that affect the reported amounts of assets and liabilities, the disclosure of contingent assets and liabilities at the date of the financial statements, and the reported amounts of revenues and expenses during the reporting period. Actual results could differ from those estimates.

H. Net Assets

Net assets represent the difference between assets and liabilities. Net assets consist of capital assets, net of accumulated depreciation, and unrestricted net assets.

I. Operating Revenues and Expenses

Operating revenues are those revenues that are generated directly from the School's primary activities. For the School, these revenues are primarily State Aid payments. Operating expenses are necessary costs incurred to provide the goods and services that are the primary activities of the School. Revenues and expenses not meeting this definition are reported as non-operating.

NOTES TO THE BASIC FINANCIAL STATEMENTS FOR THE YEAR ENDED JUNE 30, 2009 (Continued)

3. DEPOSITS AND INVESTMENTS

A. Deposits with Financial Institutions

At June 30, 2009, the carrying amount of all School deposits was \$118,556 and its bank balance was \$126,667. Based on the criteria described in GASB Statement No. 40, "Deposits and Investment Risk Disclosures", as of June 30, 2009, none of the School's bank balance of \$126,667 was exposed to custodial risk as discussed below. All of the bank balance was covered by the Federal Deposit Insurance Corporation (FDIC), as these balances were deposited in multiple accounts.

The investment and deposit of the School's monies is governed by the provisions of the ORC. In accordance with these statutes, the School is authorized to invest in United Sates and State of Ohio bonds, notes, and other obligations; bank certificates of deposit and STAR Ohio

Custodial credit risk is the risk that, in the event of bank failure, the School's deposits may not be returned. The School has no deposit policy for custodial credit risk beyond the requirements of state statute. According to state law, public depositories must give security for all public funds on deposits. All deposits are collateralized with eligible securities in amounts equal to at least 105 percent of the carrying value of the deposits. Such collateral, as permitted by the Ohio Revised Code, is held in single financial institution collateral pools at Federal Reserve Banks, or at member banks of the federal reserve system, in the name of the respective depository bank and pledged as a pool of collateral against all of the public deposits it holds or as specific collateral held at the Federal Reserve Bank in the name of the School. State law does not require security for public deposits and investments to be maintained in the School's name. During 2009, the School and public depositories complied with the provisions of these statutes.

B. Investments

As of June 30, 2009, the School had the following investments and maturities:

		Investment Maturities			
	Balance at	6 months	7 to 12	Greater than	
Investment Type	<u>Fair Value</u>	<u>or less</u>	<u>months</u>	12 months	
STAROhio	\$365,636	\$365,636	\$ -	\$ -	

Interest Rate Risk: As a means of limiting its exposure to fair value losses arising from rising interest rates and according to state law, the School's investment policy limits investment portfolio maturities to five years or less.

Credit Risk: Standard & Poor's has assigned STAROhio an AAAm money market rating.

Concentration of Credit Risk: The School places no limit on the amount that may be invested in any one issuer. The following table includes the percentage of each investment type held by the School at June 30, 2009:

Investment Type	Fair Value	Percent to Total
STAROhio	\$365,636	100.00

NOTES TO THE BASIC FINANCIAL STATEMENTS FOR THE YEAR ENDED JUNE 30, 2009 (Continued)

4. CONTINUING FEES RECEIVABLE

A "Continuing Fees Receivable" to WHLS has been recorded by the School in the amount of \$13,229. The balance was due to an overpayment made to WHLS during the year for security services.

5. GRANTS FUNDING RECEIVABLE/PAYABLE

The School has recorded "Grants Funding Receivable" in the amount of \$ 139,151 to account for the remainder of State and Federal awards allocated to the School, but not received as of June 30, 2009.

Additionally, under the terms of the management agreement (See Note 9), the School has recorded a liability to WHLS in the amount of \$141,151 for 100 percent of any State and Federal monies uncollected or unpaid to WHLS as of June 30, 2009.

6. CAPITAL ASSETS AND DEPRECIATION

For the year ended June 30, 2009, the School's capital assets consisted of the following:

Capital Assets Being Depreciated: Equipment Furniture and Fixtures Leasehold Improvements	Balance 06/30/08 \$ 93,156 24,500 337,074	Additions \$ 11,787 - 	Deletions \$ - -	Balance 06/30/09 \$ 104,943 24,500 337,074
Total Capital Assets Being Depreciated	454,730	11,787		466,517
Less Accumulated Depreciation:				
Equipment	(43,283)	(18,631)	-	(61,914)
Furniture and Fixtures	(24,500)	_	-	(24,500)
Leasehold Improvements	(211,605)	(35,424)		(247,029)
Total Accumulated Depreciation	(279,388)	(54,055)		(333,443)
Total Capital Assets Being Depreciated, Net	<u>\$ 175,342</u>	<u>\$(42,268)</u>	\$ -	\$ 133,074

NOTES TO THE BASIC FINANCIAL STATEMENTS FOR THE YEAR ENDED JUNE 30, 2009 (Continued)

7. RISK MANAGEMENT

Property and Liability - The School is exposed to various risks of loss related to torts; theft or damage to, and destruction of assets; errors and omissions; injuries to employees; and natural disasters. As part of its management agreement with WHLS, WHLS has contracted with an insurance company for property and general liability insurance pursuant to the Management Agreement (see Note 9). There was no significant reduction in insurance coverage from the prior year and claims have not exceeded insurance coverage over the past three years.

Director and Officer - Coverage has been purchased by the School with a \$1,000,000 aggregate limit and a \$2,500 deductible.

8. AGREEMENT WITH WHLS

Effective November 1, 2005 the School entered into a multi-year Management Agreement (Agreement) with HA Broadway, LLC, a subsidiary of WHLS, which is an educational consulting and management company. The Agreement's term ran through June 30, 2008, was renewed for a one year term ending June 30, 2009, and will renew for additional one year terms ending on June 30, 2010 unless terminated for cause by either party. Substantially all functions of the School have been contracted to WHLS. WHLS is responsible and accountable to the School's Board of Directors for the administration and day-to-day operations. As part of the terms of this agreement, the "Continuing Fee" percentage of the School is 96 percent. "Continuing Fees" are defined in the Agreement as. "...the revenue per student received by the School from the State of Ohio Department of Education pursuant to Title 33 and other provisions of the Ohio Revised Code...". With regard to grant funding, the Agreement reads as follows: "Federal Title Programs, lunch programs revenue, and other such federal, state and local government grant funding designated to compensate the school for the education of its students shall be fully paid to the Company." The continuing fee is paid to WHLS based on the previous month's qualified gross revenues. As such, WHLS receives 96 percent of "State Aid" (see Note 2 E) and 100 percent of all other federal, state, and local grants. The School retains 4 percent of the "State Aid" as well as miscellaneous revenues generated from interest on deposits and donations.

The School had purchased service expenses for the fiscal year ended June 30, 2009, to WHLS of \$4,254,347, receivables due of \$13,229 and payables to WHLS at June 30, 2009 aggregating to \$141,151. WHLS is responsible for all costs incurred in providing the educational program at the School, which include but are not limited to, salaries and benefits of all personnel, curriculum materials, textbooks, library books, computers and other equipment, software, supplies, building payments, maintenance, capital, and insurance.

NOTES TO THE BASIC FINANCIAL STATEMENTS FOR THE YEAR ENDED JUNE 30, 2009 (Continued)

9. MANAGEMENT COMPANY EXPENSES

For the year ended June 30, 2009, White Hat Ventures, LLC and its affiliates incurred the following expenses on behalf of the School.

	2009		
Expenses			
Direct Expenses:			
Salaries & wages	\$	1,648,253	
Employees' benefits		487,086	
Professional & technical services		277,554	
Property services		320,696	
Travel		6,224	
Communications		9,953	
Utilities		100,590	
Books, periodicals, & films		50,937	
Food & Related Supplies		145,543	
Other supplies		67,384	
Depreciation		139,536	
Interest		-	
Other direct costs		96,595	
Indirect Expenses:			
Overhead		453,723	
Total Expenses	\$	3,804,074	

Overhead charges are assigned to the School based on a percentage of revenue. These charges represent the indirect cost of services provided in the operation of the School. Such services include, but are not limited to facilities management, equipment, operational support services, management and management consulting, board relations, human resources management, training and orientation, financial reporting and compliance, purchasing and procurement, education services, technology support and marketing and communications.

10. DEFINED BENEFIT PENSION PLANS

The School has contracted with WHLS to provide employee services and to pay those employees. However, these contract services do not relieve the School of the obligation for remitting pension contributions. The retirement systems consider the School as the Employer-of-Record and the School ultimately responsible for remitting retirement contributions to each of the systems noted below: (See Note 8)

NOTES TO THE BASIC FINANCIAL STATEMENTS FOR THE YEAR ENDED JUNE 30, 2009 (Continued)

10. DEFINED BENEFIT PENSION PLANS (Continued)

A. School Employees Retirement System

<u>Plan Description</u> – WHLS, on behalf of the School, contributes to the School Employees Retirement System of Ohio (SERS), a cost-sharing multiple-employer defined benefit pension plan. SERS provides retirement and disability benefits, annual cost-of-living adjustments, and death benefits to plan members and beneficiaries. Authority to establish and amend benefits is provided by State Statute Chapter 3309 of the Ohio Revised Code. SERS issues a publicly available, stand-alone financial report that includes financial statements and required supplementary information. The report may be obtained by writing to the School Employees Retirement System, 300 East Broad Street, Suite 100, Columbus, Ohio 43215-3746, by calling (800) 878-5853 or by visiting the SERS website at www.ohsers.org.

Funding Policy - Plan members are required to contribute 10 percent of their annual covered salary and the WHLS is required to contribute 14 percent of annual covered payroll. The contribution requirements of plan members and employers are established and may be amended by the SERS' Retirement Board up to a statutory maximum amount by the SERS' Retirement Board. The Retirement Board acting with the advice of the actuary, allocates the employer contribution rate among four of the funds (Pension Trust Fund, Death Benefit Fund, Medicare B and Health Care Fund.) of the System. For the fiscal year ending June 30, 2009, the allocation to pension and death benefits is 9.09 percent. The remaining 4.91 percent of the 14 percent employer contribution rate is allocated to the Health Care and Medicare B Funds. WHLS contributions to SERS for the fiscal years ended June 30, 2009, 2008 and 2007 were \$38,420, \$39,983, and \$49,303, respectively; of which 100 percent has been contributed.

B. State Teachers Retirement System

<u>Plan Description</u> — WHLS, on behalf of the School, contributes to the State Teachers Retirement System of Ohio (STRS Ohio), which is a cost-sharing, multiple-employer public employee retirement system. STRS Ohio provides retirement and disability benefits to members and death and survivor benefits to beneficiaries. STRS Ohio issues a stand-alone financial report, which may be obtained by writing to STRS Ohio, 275 East Broad Street, Columbus, Ohio 43215-3771, by calling (888) 227-7877, or by visiting the STRS Ohio website at www.strsoh.org.

New members have a choice of three retirement plans, a Defined Benefit (DB) Plan, a Defined Contribution (DC) Plan, and a Combined Plan. The DB plan offers an annual retirement allowance based on final average salary times a percentage that varies based on years of service, or an allowance based on member's lifetime contributions and earned interest matched by STRS Ohio funds divided by an actuarially determined annuity factor. The DC Plan allows members to place all their member contributions and employer contributions equal to 10.5 percent of earned compensation into an investment account. Investment decisions are made by the member. A member is eligible to receive a retirement benefit at age 50 and termination of employment. The member may elect to receive a lifetime monthly annuity or a lump sum withdrawal. The Combined Plan offers features of both the DB Plan and the DC Plan.

NOTES TO THE BASIC FINANCIAL STATEMENTS FOR THE YEAR ENDED JUNE 30, 2009 (Continued)

10. DEFINED BENEFIT PENSION PLANS (Continued)

B. State Teachers Retirement System (Continued)

In the Combined Plan, member contributions are invested by the member, and employer contributions are used to fund the defined benefit payment at a reduced level from the regular DB Plan. The DB portion of the Combined Plan payment is payable to a member on or after age 60; the DC portion of the account may be taken as a lump sum or converted to a lifetime monthly annuity at age 50. Benefits are established by Chapter 3307 of the Ohio Revised Code.

A DB or Combined Plan member with five or more years credited service who becomes disabled may qualify for a disability benefit. Eligible spouses and dependents of these active members who die before retirement may qualify for survivor benefits. Members in the DC Plan who become disabled are entitled only to their account balance. If a member dies before retirement benefits begin, the member's designated beneficiary is entitled to receive the member's account balance.

<u>Funding Policy</u> - For the fiscal year ended June 30, 2009, plan members were required to contribute 10 percent of their annual covered salaries. The School was required to contribute 14 percent; 13 percent was the portion used to fund pension obligations. For fiscal year 2008, the portion used to fund pension obligations was also 13 percent. Contribution rates are established by the State Teachers Retirement Board, upon recommendations of its consulting actuary, not to exceed statutory maximum rates of 10 percent for members and 14 percent for employers. Chapter 3307 of the Ohio Revised Code provides statutory authority for member and employer contributions. The above is the latest information available.

The School's required contribution for pension obligations to STRS for the fiscal years ended June 30, 2009, 2008 and 2007 were \$152,624, \$141,094 and \$167,644 respectively, of which 100% has been contributed. Contributions to the DB and combined plans for fiscal year 2009 were \$163,625 made the school and \$118,798 made by the plan members.

C. Social Security System

Effective July 1, 1991, all employees not otherwise covered by the School Employees Retirement System or the State Teachers Retirement System of Ohio have an option to choose Social Security or the School Retirement System. As of June 30, 2009, there were no members that elected Social Security. The contribution rate is 6.2 percent of wages.

11. POSTEMPLOYMENT BENEFITS

A. School Employee Retirement Systems

In addition to a cost-sharing multiple-employer defined pension plan the School Employees Retirement System of Ohio (SERS) administers two post employment benefit plans.

NOTES TO THE BASIC FINANCIAL STATEMENTS FOR THE YEAR ENDED JUNE 30, 2009 (Continued)

11. POSTEMPLOYMENT BENEFITS (Continued)

A. School Employee Retirement Systems (Continued)

Medicare Part B

Medicare B plan reimburse Medicare B premiums paid by eligible retirees and beneficiaries as set forth in Ohio Revised Code (ORC) 3309.69. Qualified benefits recipients who pay Medicare Part B premiums may apply for and receive a monthly reimbursement from SERS. The reimbursement amount is limited by statute to the lesser of the January 1, 1999 Medicare Part premium or the current premium. The Medicare Part B premium for calendar year 2009 was \$96.40; SERS' reimbursement for retirees was \$45.50.

The Retirement Board, acting with the advice of the actuary, allocates a portion of the current employer contribution rate to the Medicare B Fund, For fiscal 2009, the actuarial required allocation is .75 percent. The Schools' contributions for the years ended June 30, 2009, 2008 and 2007 were \$3,170, \$2,881, and \$4,732, respectively, of which 100% has been contributed.

Health Care Plan

ORC 3309.375 and 3309.69 permit SERS to offer health care benefits to eligible retirees and beneficiaries. SERS' Retirement Board reserves the right to change or discontinue any health plan or program. SERS offers several types of health plans from various vendors, including HMO's, PPO's, Medicare Advantage, and traditional indemnity plans. A prescription drug program is also available to those who elect health coverage. SERS employs two third-party administrators and a pharmacy benefit manager to manage the self-insurance and prescription drug plans, respectively.

The ORC provides the statutory authority to fund SERS' postemployment benefits through employer contributions.

The Health Care Fund was established under, and is administered in accordance with the Internal Revenue Code 105(e). Each year after the allocation for statutorily required benefits, the Retirement Board allocates the remainder of the employer 14 percent contribution to the Health Care Fund. For the year ended June 30, 2009, the health care allocation is 4.16. An additional health care surcharge on employers is collected for employees earning less than the actuarially determined minimum compensation amount, pro-rated according to service credit earned. Statutes provides that no employer shall pay a health care surcharge greater than 2 percent of that employer's SERS-covered payroll; nor may SERS collect in aggregate more than 1.5 percent of the total statewide SERS-covered payroll for the health care surcharge. For the fiscal year June 30, 2009, the minimum compensation level was established at \$35,800. The surcharge added to the unallocated portion of the 14 percent employer contribution rate is the total amount assigned to the Health Care Fund. The Schools' contributions assigned to health care for the years ended June 30, 2009, 2008 and 2007 were \$24,109, \$24,946, and \$29,935, respectively, of which 100% has been contributed.

The SERS Retirement Board established the rules for the premiums paid by the retirees for healthcare coverage for themselves and their dependents or for their surviving beneficiaries. Premiums vary depending on the plan selected, qualified years of service, Medicare eligibility, and retirement status.

HOPE ACADEMY BROADWAY CAMPUS CUYAHOGA COUNTY

NOTES TO THE BASIC FINANCIAL STATEMENTS FOR THE YEAR ENDED JUNE 30, 2009 (Continued)

11. POSTEMPLOYMENT BENEFITS (Continued)

B. School Employee Retirement Systems (Continued)

The financial reports of SERS" Health Care and Medicare B plans are included in its *Comprehensive Annual Financial Report*. The report can be obtained by contacting SERS, 300 East Broad Street, Suite 100, Columbus, Ohio 43215-3746 or by calling toll free (800) 878-5853. It is also posted on SERS' website at www.ohsers.org under Employers/Audit Resources.

B. State Teachers Retirement System

<u>Plan Description</u> – WHLS, on behalf of the School contributes to the cost sharing multiple employer defined benefit Health Plan administered by the State Teachers Retirement System of Ohio (STRS Ohio) for eligible retirees who participated in the defined benefit or combined pension plans offered by STRS Ohio. Benefits include hospitalization, physicians' fees, prescription drugs and reimbursement of monthly Medicare Part B premiums. The Plan is included in the report of STRS Ohio which may be obtained by visiting www.strsoh.org or by calling (888) 227-7877.

<u>Funding Policy</u> - Ohio law authorizes STRS Ohio to offer the Plan and gives the Retirement Board authority over how much, if any, of the health care costs will be absorbed by STRS Ohio. Active employee members do not contribute to the Plan. All benefit recipients pay a monthly premium. Under Ohio law, funding for post-employment health care may be deducted from employer contributions. For 2009, STRS Ohio allocated employer contributions equal to 1 percent of covered payroll to the Health Care Stabilization Fund. The School's contributions for health care for the fiscal years ended June 30, 2009, 2008, and 2007 were \$11,740, \$10,853, and \$12,896, respectively, all of which has been contributed for all fiscal years.

12. CONTINGENCES

A. Grants

Amounts received from grantor agencies are subject to audit and adjustment by the grantor. Any disallowed costs may require refunding to the grantor. Amounts which may be disallowed, if any, are not presently determinable. However, in the opinion of the School, any such adjustments will not have a material adverse effect on the financial position of the School.

B. Pending Litigation

In October 2007, the School filed lawsuits against Integrated Consulting Management and Community Educational Partnerships for matters related to their contracts. Both organizations have in turn countersued the School. The effects of these lawsuits are presently not determinable.

C. Full Time Equivalency

The Ohio Department of Education conducts reviews of enrollment data and full-time equivalency (FTE) calculations made by the schools. These reviews are conducted to ensure the schools are reporting accurate student enrollment data to the State, upon which state foundation funding is calculated. This adjustment was immaterial to the Financial Statements.

HOPE ACADEMY BROADWAY CAMPUS CUYAHOGA COUNTY

NOTES TO THE BASIC FINANCIAL STATEMENTS FOR THE YEAR ENDED JUNE 30, 2009 (Continued)

13. SPONSORSHIP FEES

The School contracted with the Ohio Council for Community Schools as its sponsor effective July 1, 2005. The School pays the Sponsor one-half of one percent of the State Aid. Total fees for fiscal 2009 were \$18,146. The contract is for five years ending June 30, 2010. The sponsor provides oversight, monitoring and technical assistance for the school. At June 30, 2009, "Sponsor Fees Payable" to OCCS has been recorded by the School in the amount of \$1,608. This represents invoices unpaid at year's end.

14. TAX EXEMPT STATUS

The School was approved under § 501(c)(3) of the Internal Revenue Code as a tax exempt organization.

15. PAYABLES TO SCHOOLS

The School shares costs for certain professional services other Hope Academies and Life Skills Centers. As of June 30, 2009, the School has \$375 due to other schools (payable) for various payments made for these schools.

16. PRIOR PERIOD ADJUSTMENT

For the year ending June 30, 2008, the Grants Payable reported in the Statement of Net Assets represented the federal assistance awarded to the School for the fiscal year (the grant period), not the unexpended, unencumbered grant award cash balance at June 30, 2008. Consequently, grant award encumbered at June 30, 2008 and expended in the available period, July – August 2008, was included in the Grant Payable reported at June 30, 2008.

The prior period adjustment effect is a \$55,725 increase in beginning Net Assets.

Statistical Section

STATISTICAL SECTION

This part of the **Hope Academy Broadway's** comprehensive annual financial report presents detailed information as a context for understanding what the information in the financial statements and note disclosures says about the School's overall financial health.

Contents

Financial Trends

This schedule contains trend information to help the reader understand how the School's overall expenses by class compared with the expenditure per pupil have changed over time.

- Operating Expenses by Category
- State Basic Aid Per Pupil Funding

Revenue Capacity

This schedule contains information to help the reader assess the affordability of the School's most significant revenue sources the state aid and grants.

Operating and Non-Operating Revenues

Enrollment Trends

This schedule contains information to help the reader understand the changes in enrollment over time.

Full-Time Equivalent (FTE) Enrollment

Revenue by Grants Sources

This schedule contains information to help the reader understand the changes in revenues by grant source.

Grant Revenues by Source

Net Assets Trends

This schedule offers information to help the reader understand the funds invested in capital assets versus the unrestricted funds remaining for future expenditures.

Net Assets

Demographic and Economic Information

These schedules offer demographic and economic indicators to help the reader understand the environment within which the School's financial activities take place.

- Student Population by Resident District
- Miscellaneous Statistics

Sources: Unless otherwise noted, the information in these schedules is derived from the comprehensive annual financial reports for the relevant year. The School implemented GASB Statement 34 for the year ended June 30, 2004.

Hope Academy Broadway Campus Operating Expenses by Category Last Ten Fiscal Years

										Fisc	Fiscal Year								
	(1)	2009	2008*		2007		2006		2005		2004	2003)3	2002		2001		2000	
Purchased Services Management Fees	\$3,4	\$3,423,024	\$2,926,649		\$3,122,274		\$3,167,830		\$4,027,158	\$3,4	\$3,445,909	\$2,689,687	/89		↔	•	↔	•	
Purchased Services Grant Programs	₩	831,313	\$ 748,780	\$ 08	742,206	£	792,556	9	958,185	\$	716,451	\$ 797	797,435	\$ 903,878	8	797,240	\$	674,365	2
Purchased Services	₩		· \$	€	•	↔	'	₩	٠	↔	,	↔		· \$	₩	•	₩	1	
Salaries and Wages	₩		· \$	€	•	↔	'	₩	•	↔	,	↔		\$1,423,099		\$1,204,298	8	781,110	0
Fringe Benefits	↔	,	· \$	€	•	↔	'	₩	•	↔	,	↔		\$ 271,301		242,038	8	171,481	<u></u>
Materials and Supplies	₩		' \$	₩	1	↔	'	↔	٠	↔		↔		\$ 244,076	\$ 9.	192,642	⇔	78,018	80
Sponsor Fees	↔	18,146	\$ 15,519	19 \$	15,571	4	14,540	\$ 0	•	↔		\$		- \$	₩	•	₩	•	
Legal/ Professional	\$	83,648	\$ 76,124	24 \$	68,536	9	24,035	5 \$	30,090	↔	15,853	\$ 31	31,424	- \$	↔	•	₩	•	
Insurance	↔	1,838	\$ 1,540	0.	1,540	\$	6,625	\$	2,552	↔	6,784	\$ 14	14,169	- \$	↔	•	₩	•	
Advertising	\$		\$	\$	'	↔	•	\$	•	↔		\$ 2,	2,764	- \$	↔	•	₩	•	
Auditing & Accounting	\$	25,665	\$ 22,458	58 \$	25,529	\$ 6	14,830	\$ 0	9,876	↔	12,354	\$	199	- \$	↔	•	₩	•	
Board of Education	↔	3,317	\$ 508	8	30,726	9	11,818	8	20,746	↔	10,754	\$	4,005	- \$	↔	•	₩	•	
Depreciation	\$	54,055	\$ 54,055	55 \$	54,055	22	46,042	2 \$	41,499	↔	70,395	\$ 82	82,540	\$ 51,786	\$ 99	37,657	\$ 2	32,036	9
Interest Expense	↔		\$	\$		↔	•	\$	•	↔		\$		- \$	↔	12,254	4	14,625	ď
Miscellaneous	\$	2,365	\$ 1,401	11 \$	1,957	\$	1,034	\$	43	\$	6,715	\$	8,693	\$ 13,178	8	7,323	\$	5,968	2
Total	IJ	\$4,443,371	\$3,847,034		\$4,062,394		\$4,079,310		\$5,090,149	\$4,2	\$4,285,215	\$3,630,916	,916	\$2,907,318		\$2,493,452		\$1,757,603	ည
Enrollment		488	425	5	476		208	~	809		513		479	423	က	က	386	7	274
Per Pupil Expenditure	↔	9,105	ີ ອ	9,052	\$ 8,534		8,0	8,030	\$ 8,372	↔	8,353	↔	7,580	& &	6,873	\$ 6,460	09	\$ 6,4	6,415

In the initial years of operation, the School was responsible for funding the majority of its daily operations from State Aid. On July 1, 2002 (FY03), in an effort to improve the School's financial performance, the School signed a revised management agreement with WHLS allowing for the daily operations to be run by the management company in exchange for a higher percentage management fee. Note 1:

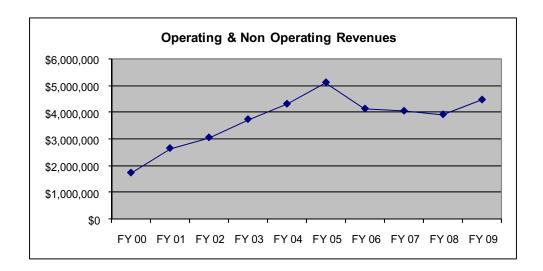
Note 2: The School began enrolling students in FY00.

The sponsor may contract with the school to receive 3% or less of the amount the State pays to a school annually, solely for the costs of its oversight and monitoring activities. Note 3:

Note 4: Restatement in FY 08 due to prior period adjustment for grant expenditures.

Hope Academy Broadway Campus Operating and Non-Operating Revenues Last Ten Fiscal Years

Year	State Aid	Grants	Other	Total
2009	\$3,629,275	\$843,100	\$ 8,434	\$4,480,809
2008	\$3,103,823	\$804,505	\$ 20,422	\$3,928,750
2007	\$3,293,194	\$742,206	\$ 24,601	\$4,060,001
2006	\$3,287,780	\$840,556	\$ 16,522	\$4,144,858
2005	\$4,151,709	\$970,505	\$ 5,970	\$5,128,184
2004	\$3,552,484	\$756,686	\$ 15,013	\$4,324,183
2003	\$2,746,840	\$797,435	* \$203,059	\$3,747,334
2002	\$2,449,574	\$611,034	\$ 5,135	\$3,065,743
2001	\$2,168,656	\$489,777	\$ 6,039	\$2,664,472
2000	\$1,523,212	\$222,791	\$ 1,526	\$1,747,529

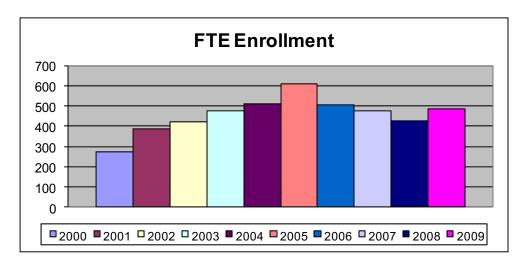


Note: The School began enrolling students in FY00.

* Includes \$184,133 of Debt Forgiveness in FY 03

Hope Academy Broadway Campus Full-Time Equivalent (FTE) Enrollment Last Ten Fiscal Years

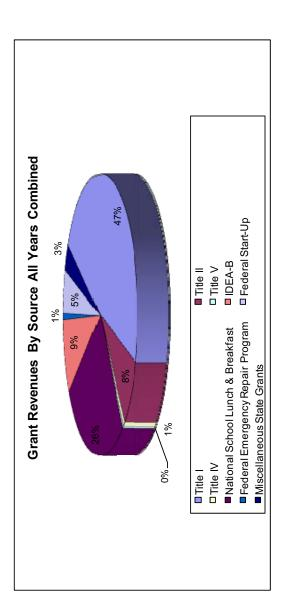
Enrollment
488
425
476
508
608
513
479
423
386
274



Note: The School began enrolling students in FY 00.

Hope Academy Broadway Campus Grant Revenues by Source Last Ten Fiscal Years

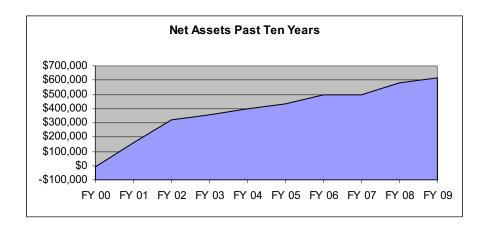
Total	\$ 843,100	\$ 804,505	\$ 742,206	\$ 840,556	\$ 970,505	\$ 756,686	\$ 797,435	\$ 611,034	\$ 489,777	\$ 222,791
Miscellaneous State Grants	9,870	15,070	11,100	23,014	25,653	16,336	7,951	30,707	80,917	
ΞS	↔	↔	↔	↔	↔	↔	↔	↔	↔	↔
Federal Start-Up	· &	ı ج	ı ج	ı ج	ı ج	ı ج	\$150,000	\$150,000	\$ 50,000	· &
Federal Emergency Repair Program	· &	, &	, &	, &	\$ 12,320	\$ 40,815	, &	, &	, &	· \$
IDEA-B	\$105,799	\$118,217	\$101,148	\$154,014	\$ 61,772	\$ 49,787	\$ 15,799	\$ 10,562	ı ج	· &
National School Lunch & Breakfast	\$238,905	\$195,303	\$185,696	\$220,316	\$223,235	\$203,648	\$204,305	\$180,809	\$133,081	\$ 50,787
Title V	\$ 342	\$1,065	\$ 755	\$4,202	\$2,880	\$2,458	\$3,090	\$4,555	\$5,013	\$3,682
Title IV	\$4,082	\$6,172	\$5,433	\$9,614	\$6,957	\$6,972	\$1,924	\$3,680	\$3,891	\$2,824
Title II	\$13,098	\$73,153	\$71,609	\$71,766	\$86,926	\$76,175	\$90,087	\$47,649	\$32,881	\$23,968
Title I	\$471,004	\$395,525	\$366,467	\$357,630	\$550,762	\$360,495	\$324,279	\$183,072	\$183,994	\$141,530
Year	2009	2008	2007	2006	2005	2004	2003	2002	2001	2000



Note: The School began enrolling students in FY 00.

Hope Academy Broadway Campus Net Assets Last Ten Fiscal Years

ln	vested in					
	Capital	Ur	nrestricted	Total Net	С	hange in
	Assets	N	et Assets	Assets	Ne	et Assets_
\$	133,074	\$	483,211	\$616,285	\$	37,428
\$	175,342	\$	403,515	\$578,857	\$	81,716 *
\$	229,397	\$	267,744	\$497,141	\$	(2,393)
\$	283,451	\$	216,083	\$499,534	\$	65,548
\$	236,337	\$	197,649	\$433,986	\$	38,035
\$	277,836	\$	118,115	\$395,951	\$	38,968
\$	307,996	\$	48,987	\$356,983	\$	116,418
\$	469,341	\$	(149,970)	\$319,371	\$	158,425
\$	215,636	\$	(54,690)	\$160,946	\$	171,020
\$	173,619	\$	(183,693)	\$ (10,074)	\$	(10,074)
	\$ \$ \$ \$ \$ \$ \$	\$ 175,342 \$ 229,397 \$ 283,451 \$ 236,337 \$ 277,836 \$ 307,996 \$ 469,341 \$ 215,636	Capital Ur Assets N \$ 133,074 \$ \$ 175,342 \$ \$ 229,397 \$ \$ 283,451 \$ \$ 236,337 \$ \$ 277,836 \$ \$ 307,996 \$ \$ 469,341 \$ \$ 215,636 \$	Capital Assets Unrestricted Net Assets \$ 133,074 \$ 483,211 \$ 175,342 \$ 403,515 \$ 229,397 \$ 267,744 \$ 283,451 \$ 216,083 \$ 277,836 \$ 118,115 \$ 307,996 \$ 48,987 \$ 469,341 \$ (149,970) \$ 215,636 \$ (54,690)	Capital Assets Unrestricted Net Assets Total Net Assets \$ 133,074 \$ 483,211 \$616,285 \$ 175,342 \$ 403,515 \$578,857 \$ 229,397 \$ 267,744 \$497,141 \$ 283,451 \$ 216,083 \$499,534 \$ 236,337 \$ 197,649 \$433,986 \$ 277,836 \$ 118,115 \$395,951 \$ 307,996 \$ 48,987 \$356,983 \$ 469,341 \$ (149,970) \$319,371 \$ 215,636 \$ (54,690) \$160,946	Capital Assets Unrestricted Net Assets Total Net Assets Capital Assets \$ 133,074 \$ 483,211 \$616,285 \$ 578,857 \$ 175,342 \$ 403,515 \$578,857 \$ 229,397 \$ 267,744 \$497,141 \$ 283,451 \$ 216,083 \$499,534 \$ 236,337 \$ 197,649 \$433,986 \$ 277,836 \$ 118,115 \$395,951 \$ 307,996 \$ 48,987 \$356,983 \$ 469,341 \$ (149,970) \$319,371 \$ 215,636 \$ (54,690) \$ 160,946

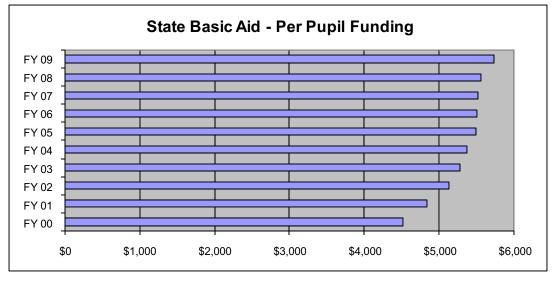


^{*} A prior period adjustment of \$55,725 was recorded (See Note 17)

- Note 1: On July 1, 2002, the School signed a new management agreement with WHLS to run the operations of the School. This transaction also involved \$184,133 of debt forgiveness to the School which caused a significant increase in the School's Net Assets.
- Note 2: The School began enrolling students in FY 00.
- Note 3: FY03 Net Assets were restated during FY04 as a result of a change in the School's Capitalization threshold from \$1,000 to \$5,000.

Hope Academy Broadway Campus State Basic Aid – Per Pupil Funding Amount Last Ten Fiscal Years

	Per Pupil	Cost of Doing	Total Per
Year	Funding	Business	Pupil
2009	\$ 5,732	-	\$ 5,732
2008	\$ 5,565	-	\$ 5,565
2007	\$ 5,403	1.0209	\$ 5,516
2006	\$ 5,283	1.0417	\$ 5,503
2005	\$ 5,169	1.0626	\$ 5,493
2004	\$ 5,058	1.0626	\$ 5,375
2003	\$ 4,949	1.0672	\$ 5,282
2002	\$ 4,814	1.0672	\$ 5,138
2001	\$ 4,294	1.1282	\$ 4,844
2000	\$ 4,052	1.1152	\$ 4,519



Note 1: In addition to the above, the School also receives other sources of State Aid including Career Based Intervention Funding, Disadvantaged Pupil Impact Aid, Parity Aid, and Special Education funding. These revenues have collectively been identified on the Statement of Revenues, Expenses, and Changes in Net Assets as "State Aid".

The Cost of Doing Business Factors are determined by the State of Ohio and vary by region.

Note 2: The School began enrolling students in FY 00.

Note 3: The Ohio Department of Education eliminated the cost of doing business factor in fiscal year 2008.

Source: Ohio Department of Education

Hope Academy Broadway Student Population by Resident District 2009 Fiscal Year

Resident District	%
Cleveland	97.02%
All Other Districts	2.98%

Note: The School has open enrollment and draws its student population from a large surrounding area. The traditional school district that the student resides in is referred to as the "Resident District".

Note 2: Districts representing less than 1 percent of the student population have been combined under the heading "All Other Districts".

Source: Ohio Department of Education website.

Hope Academy Broadway Campus Miscellaneous Statistics

School Address: 3398 East 55th St.

Cleveland, OH 44127

Square Footage: 49,815 sq. ft.

Date of Incorporation: 06/04/1998

Instructional Staff: 32

Total FY 09 Staff: 54

Instructional Staff/: 15:1

Student Ratio

Percent of Low

Income Students: 78.88%

Source: School Records

Note: All Staff are employees of WHLS of

Ohio, LLC. See Note 8 in Notes to the Basic Financial Statements.

Hope Academy Broadway Campus Cuyahoga County

* * * *

Audit Report Letters

June 30, 2009

Hope Academy Broadway Campus Cuyahoga County

Audit Report Letters

June 30, 2009

Table of Contents

	Page
Independent Auditor's Report on Internal Control over Financial Reporting and on Compliance and Other Matters Based on an Audit of Financial Statements Performed in Accordance with Government Auditing Standards	1
Independent Auditor's Report on Compliance with Requirements Applicable to Each Major Program and Internal Control over Compliance in Accordance with OMB Circular A-133	3
Schedule of Expenditures of Federal Awards	5
Schedule of Findings and Questioned Costs	7
Independent Accountant's Report on Applying Agreed-Upon Procedures	8



December 18, 2009

To The Board of Directors Hope Academy Broadway Campus 3398 E. 55th St. Cleveland, Oh 44127

INDEPENDENT AUDITOR'S REPORT ON INTERNAL CONTROL OVER FINANCIAL REPORTING AND ON COMPLIANCE AND OTHER MATTERS BASED ON AN AUDIT OF FINANCIAL STATEMENTS PERFORMED IN ACCORDANCE WITH GOVERNMENT AUDITING STANDARDS

We have audited the financial statements of Hope Academy Broadway Campus as of and for the year ended June 30, 2009, which collectively comprise the School's basic financial statements and have issued our report thereon dated December 18, 2009. We conducted our audit in accordance with auditing standards generally accepted in the United States of America and the standards applicable to financial audits contained in *Government Auditing Standards*, issued by the Comptroller General of the United States.

Internal Control Over Financial Reporting

In planning and performing our audit, we considered Hope Academy Broadway Campus' internal control over financial reporting in order to determine our auditing procedures for the purpose of expressing our opinion on the financial statements and not to provide an opinion on the internal control over financial reporting. Accordingly, we do not express an opinion on the effectiveness of the School's internal control over financial reporting.

A control deficiency exists when the design or operation of a control does not allow management or employees, in the normal course of performing their assigned functions, to prevent or detect misstatements on a timely basis. A significant deficiency is a control deficiency, or combination of control deficiencies, that adversely affects the entity's ability to initiate, authorize, record, process, or report financial data reliably in accordance with generally accepted accounting principles such that there is more than a remote likelihood that a misstatement of the entity's financial statements that is more than inconsequential will not be prevented or detected by the entity's internal control.

A material weakness is a significant deficiency, or combination of significant deficiencies, that results in more than a remote likelihood that a material misstatement of the financial statements will not be prevented or detected by the entity's internal control.

Hope Academy Broadway Campus Internal Control-Compliance Report December 18, 2009 Page 2

Our consideration of the internal control over financial reporting was for the limited purpose described in the first paragraph of this section and would not necessarily identify all deficiencies in internal control that might be significant deficiencies or material weaknesses. We did not identify any deficiencies in internal control over financial reporting that we consider to be material weaknesses, as defined above. However, we noted other matters involving the internal control over financial reporting, which we have reported to management of Hope Academy Broadway Campus in a separate letter dated December 18, 2009.

Compliance and Other Matters

As part of obtaining reasonable assurance about whether Hope Academy Broadway Campus' financial statements are free of material misstatement, we performed tests of its compliance with certain provisions of laws, regulations, contracts and grant agreements, noncompliance with which could have a direct and material effect on the determination of financial statement amounts. However, providing an opinion on compliance with those provisions was not an objective of our audit and, accordingly, we do not express such an opinion. The results of our tests disclosed no instances of noncompliance or other matters that are required to be reported under *Government Auditing Standards*.

This report is intended solely for the information and use of the Board of Directors, audit committee, management, the School's sponsor, federal awarding agencies, and pass-through entities, and is not intended to be and should not be used by anyone other than those specified parties.

Kea & Associates, Inc.



December 18, 2009

To the Board of Directors Hope Academy Broadway Campus Cuyahoga County 3398 East 55th Street Cleveland, Ohio 44127

INDEPENDENT AUDITOR'S REPORT ON COMPLIANCE WITH REQUIREMENTS APPLICABLE TO EACH MAJOR PROGRAM AND INTERNAL CONTROL OVER COMPLIANCE IN ACCORDANCE WITH OMB CIRCULAR A-133

Compliance

We have audited the compliance of Hope Academy Broadway Campus ("School") with the types of compliance requirements described in the U. S. Office of Management and Budget (OMB) Circular A-133, *Compliance Supplement* that are applicable to each of its major federal programs for the year ended June 30, 2009. The School's major federal programs are identified in the summary of auditor's results section of the accompanying *Schedule of Findings and Questioned Costs*. Compliance with the requirements of laws, regulations, contracts, and grants applicable to each of its major federal programs is the responsibility of the School's management. Our responsibility is to express an opinion on the School's compliance based on our audit.

We conducted our audit of compliance in accordance with auditing standards generally accepted in the United States of America; the standards applicable to financial audits contained in *Government Auditing Standards*, issued by the Comptroller General of the United States; and OMB Circular A-133, *Audits of States, Local Governments, and Non-Profit Organizations*. Those standards and OMB Circular A-133 require that we plan and perform the audit to obtain reasonable assurance about whether noncompliance with the types of compliance requirements referred to above that could have a direct and material effect on a major federal program occurred. An audit includes examining, on a test basis, evidence about the School's compliance with those requirements and performing such other procedures as we considered necessary in the circumstances. We believe that our audit provides a reasonable basis for our opinion. Our audit does not provide a legal determination on the School's compliance with those requirements.

In our opinion, Hope Academy Broadway Campus complied, in all material respects, with the requirements referred to above that are applicable to each of its major federal programs for the year ended June 30, 2009.

Hope Academy Broadway Campus Report on Compliance with Requirements Applicable to Each Major Program and Internal Control over Compliance in Accordance with OMB Circular A-133 December 18, 2009 Page 2

Internal Control Over Compliance

The management of Hope Academy Broadway Campus is responsible for establishing and maintaining effective internal control over compliance with requirements of laws, regulations, contracts, and grants applicable to federal programs. In planning and performing our audit, we considered the School's internal control over compliance with requirements that could have a direct and material effect on a major federal program in order to determine our auditing procedures for the purpose of expressing our opinion on compliance but, not for the purpose of expressing an opinion on the effectiveness of internal control over compliance. Accordingly, we do not express an opinion on the effectiveness of Hope Academy Broadway Campus' internal control over compliance.

A *control deficiency* in an entity's internal control over compliance exists when the design or operation of a control does not allow management or employees, in the normal course of performing their assigned functions, to prevent or detect noncompliance with a type of compliance requirement of a federal program on a timely basis. A *significant deficiency* is a control deficiency, or combination of control deficiencies, that adversely affects the entity's ability to administer a federal program such that there is more than a remote likelihood that noncompliance with a type of compliance requirement of a federal program that is more than inconsequential will not be prevented or detected by the entity's internal control.

A material weakness is a significant deficiency, or combination of significant deficiencies, that results in more than a remote likelihood that material noncompliance with a type of compliance requirement of a federal program will not be prevented or detected by any entity's internal control.

Our consideration of internal control over compliance was for the limited purpose described in the first paragraph of this section and would not necessarily identify all deficiencies in internal control that might be significant deficiencies or material weaknesses. We did not identify any deficiencies in internal control over compliance that we consider to be material weaknesses, as defined above, however, we noted certain immaterial instances of internal control over compliance that we have reported to management of Hope Academy Broadway Campus in a separate letter dated December 18, 2009.

Schedule of Expenditures of Federal Awards

We have audited the basic financial statements of Hope Academy Broadway Campus as of and for the year ended June 30, 2009, and have issued our report thereon dated December 18, 2009. Our audit was performed for the purpose of forming an opinion on the basic financial statements taken as a whole. The accompanying Schedule of Expenditures of Federal Awards is presented for purposes of additional analysis as required by OMB Circular A-133 and is not a required part of the basic financial statements. Such information has been subjected to the auditing procedures applied in the audit of the basic financial statements and, in our opinion, is fairly stated, in all material respects, in relation to the basic financial statements taken as a whole.

This report is intended solely for the information and use of the audit committee, management, the Board of Directors, the Community School's Sponsor, federal awarding agencies, and pass-through entities. It is not intended to be and should not be used by anyone other than these specified parties.



HOPE ACADEMY BROADWAY CAMPUS CUYAHOGA COUNTY SCHEDULE OF EXPENDITURES OF FEDERAL AWARDS FOR THE YEAR ENDED JUNE 30, 2009

Federal Grantor/ Pass-Through Grantor/ Program Title	CFDA#	Grant Year	F	Revenues	I	Expenses
U. S. Department of Education						
Passed Through Ohio Department of Education: Title I	84.010	2009	\$	459,586	\$	459,586
Special Education IDEA Part B	84.027	2009		105,799		105,799
Safe and Drug-Free Schools	84.186	2009		6,805		6,805
Innovative Education Program Strategies	84.298	2009		342		342
Technology Literacy Challenge Fund Grant	84.318	2009		4,017		4,017
Improving Teacher Quality	84.367	2009		22,112		22,112
School Improvement Grants Total U.S. Department of Education	84.377	2009		11,418 610,079		11,418 610,079
U. S. Department of Agriculture						
Passed Through the Ohio Department of Education: Child Nutrition Cluster:						
National School Lunch Program (Food Distribution)	10.555	2009		5,802		5,802
School Breakfast Program	10.553	2009		51,512		51,512
National School Lunch Program	10.555	2009		167,653		167,653
Total Child Nutrition Cluster				224,967		224,967
Total U.S. Department of Agriculture				224,967		224,967
TOTAL FEDERAL FINANCIAL ASSISTANCE			\$	835,046	\$	835,046

The Accompanying Notes Are An Intergral Part Of This Schedule.

HOPE ACADEMY BROADWAY CAMPUS CUYAHOGA COUNTY NOTES TO SCHEDULE OF EXPENDITURES OF FEDERAL AWARDS FOR THE YEAR ENDED JUNE 30, 2009

NOTE A - SIGNIFICANT ACCOUNTING POLICIES

The accompanying Schedule of Expenditures of Federal Awards summarizes activity of the School's federal awards programs. This schedule has been prepared using the full accrual basis of accounting.

NOTE B - CHILD NUTRITION CLUSTER

Cash receipts from the U.S. Department of Agriculture are commingled with State grants. It is assumed federal monies are expended first.

National School Lunch Program (Food Distribution)

Program regulations do not require the School District to maintain separate inventory records for purchased food and food received from the U.S. Department of Agriculture. This non-monetary assistance and related expenditures are reported in this schedule at the value of the commodities received as assessed by the U.S. Department of Agriculture (entitlement value).

NOTE C - TRANSFERS

The School generally must spend Federal assistance within 15 months of receipt. However, with Ohio Department of Education (ODE) approval, a School can transfer (carryover) unspent Federal assistance to the succeeding year, thus allowing the School a total of 27 months to spend the assistance. During fiscal year 2009, the ODE authorized the following transfers:

CFDA No. / Program Description	Grant Year	Tra	ansfer In	Trai	nsfer Out
84.010 Title I	2010	\$	45,566		
84.010 Title I	2009			\$	45,566
84.186 Safe and Drug-Free Schools	2010		957		
84.186 Safe and Drug-Free Schools	2009				957
84.318 Technology Literacy Challenge Fund Grant	2010		945		
84.318 Technology Literacy Challenge Fund Grant	2009				945
84.367 Improving Teacher Quality	2010		62,970		
84.367 Improving Teacher Quality	2009				62,970
84.377 School Improvement Grants	2010		48,582		
84.377 School Improvement Grants	2009				48,582

HOPE ACADEMY BROADWAY CAMPUS CUYAHOGA COUNTY

SCHEDULE OF FINDINGS AND QUESTIONED COSTS OMB CIRCULAR A-133, SECTION .505 FOR THE YEAR ENDED JUNE 30, 2009

1. SUMMARY OF AUDITOR'S RESULTS

(d) (1) (i)	Type of Financial Statement Opinion	Unqualified
(d) (1) (ii)	Were there any material control weakness	No
	conditions reported at the financial statement	
	level (GAGAS)?	
(d) (1) (ii)	Were there any other significant deficiencies	No
	in internal control reported at the financial	
	statement level (GAGAS)?	
(d) (1) (iii)	Was there any reported material non-	No
	compliance at the financial statement	
	level (GAGAS)?	
(d) (1) (iv)	Were there any material internal control	No
	weakness conditions reported for major	
	federal programs?	
(d) (1) (iv)	Were there any other significant deficiencies	No
	in internal control reported for major federal	
	programs?	
(d) (1) (v)	Type of Major Programs' Compliance Opinion	Unqualified
(d) (1) (vi)	Are there any reportable findings under	No
	Section .510?	
(d) (1) (vii)	Major Programs (list):	Title I, CFDA # 84.010
, , , ,		
(d) (1) (viii)	Dollar Threshold: Type A/B	Type A: > \$300,000
	Programs	Type B: All others
(d) (1) (ix)	Low Risk Auditee?	Yes

2. FINDINGS RELATED TO THE FINANCIAL STATEMENTS REQUIRED TO BE REPORTED IN ACCORDANCE WITH GAGAS

None were noted.

3. FINDINGS AND QUESTIONED COSTS FOR FEDERAL AWARDS

None were noted.



INDEPENDENT ACCOUNTANT'S REPORT ON APPLYING AGREED-UPON PROCEDURES

Hope Academy Broadway Campus 3398 East 55th Street Cleveland, Oh 44127 December 18, 2009

To the Board of Directors:

Ohio Rev. Code Section 117.53 states "the auditor of state shall identify whether the school district or community school has adopted an anti-harassment policy in accordance with Section 3313.666 of the Revised Code. This determination shall be recorded in the audit report. The auditor of state shall not prescribe the content or operation of any anti-harassment policy adopted by a school district or community school."

Accordingly, we have performed the procedures enumerated below, which were agreed to by the Board, solely to assist the Board in evaluating whether Hope Academy Broadway Campus (the School) has adopted an anti-harassment policy in accordance with Ohio Rev. Code Section 3313.666. Management is responsible for complying with this requirement. This agreed-upon procedures engagement was conducted in accordance with attestation standards established by the American Institute of Certified Public Accountants. The sufficiency of these procedures is solely the responsibility of the Board. Consequently, we make no representation regarding the sufficiency of the procedures described below either for the purpose for which this report has been requested or for any other purpose.

- 1. We noted the Board adopted an anti-harassment policy at its meeting on October 16, 2008.
- 2. We read the policy, noting it included the following requirements from Ohio Rev. Code Section 3313.666(B), unless otherwise specified:
 - (1) A statement prohibiting harassment, intimidation, or bullying of any student on school property or at school-sponsored events;
 - (2) A definition of harassment, intimidation, or bullying that shall include the definition in division (A) of Ohio Rev. Code Section 3313.666;

Hope Academy Broadway Campus Independent Accountant's Report on Applying Agreed-Upon Procedures Page 2

- (3) A procedure for reporting prohibited incidents;
- (4) A requirement that school personnel report prohibited incidents of which they are aware to the school principal or other administrator designated by the principal;
- (5) A requirement that parents or guardians of any student involved in a prohibited incident be notified and, to the extent permitted by section 3319.321 of the Revised Code and the "Family Educational Rights and Privacy Act of 1974," 88 Stat. 571, 20 U.S.C. 1232q, as amended, have access to any written reports pertaining to the prohibited incident;
- (6) A procedure for documenting any prohibited incident that is reported;
- (7) A procedure for responding to and investigating any reported incident;
- (8) A strategy for protecting a victim from additional harassment, intimidation, or bullying, and from retaliation following a report;
- (9) A disciplinary procedure for any student guilty of harassment, intimidation, or bullying, which shall not infringe on any student's rights under the first amendment to the Constitution of the United States;
- (10) A requirement that the school administration semiannually provide the president of the school board a written summary of all reported incidents and post the summary on its web site, if the school has a web site, to the extent permitted by section 3319.321 of the Revised Code and the "Family Educational Rights and Privacy Act of 1974," 88 Stat. 571, 20 U.S.C. 1232q, as amended, was not included in the policy.

We were not engaged to and did not conduct an examination, the objective of which would be the expression of an opinion on compliance with the anti-harassment policy. Accordingly, we do not express such an opinion. Had we performed additional procedures, other matters might have come to our attention that would have been reported to you.

This report is intended solely for the information and use of the Board of Directors and is not intended to be and should not be used by anyone other than these specified parties.

Lea & Chrociates, Inc.



Mary Taylor, CPA Auditor of State

HOPE ACADEMY BROADWAY CAMPUS

CUYAHOGA COUNTY

CLERK'S CERTIFICATION

This is a true and correct copy of the report which is required to be filed in the Office of the Auditor of State pursuant to Section 117.26, Revised Code, and which is filed in Columbus, Ohio.

CLERK OF THE BUREAU

Susan Babbitt

CERTIFIED APRIL 1, 2010